

| D7                 | 7 / | n | n | 7_ |  |
|--------------------|-----|---|---|----|--|
| $\boldsymbol{\nu}$ | -   | w | u |    |  |

base number

| Color       | Finish  |
|-------------|---------|
| Temperature | Options |

1.To build a product code in our configurator select the specify button on the base model # product page

2. To build a manual product code on this datasheet choose from the options listed below in blue font and add the suffix to the base model #

## GENERAL

| Series: Swan             |  |
|--------------------------|--|
| Brand: Tunto             |  |
| Division: Design         |  |
| Mounting Type: Portable  |  |
| Mounting Location: Table |  |
| Subcategory: Task        |  |

| Subcategory: Task                     |
|---------------------------------------|
| PHYSICAL                              |
| Shape: Abstract                       |
| Length (mm): 390                      |
| Length (in): 15 3/8                   |
| Height (mm): 550                      |
| Height (in): 21 $\frac{5}{8}$         |
| Light Distribution: Indirect          |
| Fixture Finish: WAL / OAK / BLK / WHI |
| Holder Finish: White                  |
| Fixture Material: Wood                |
|                                       |

#### FI FCTRICAL

| ELECTRICAL                               |
|--|
| Lamp Type: LED                           |
| Input Wattage (W): 14                    |
| Dimming: Touch Dimming                   |
| Driver Location: Inline Transformer Plug |
| Input Voltage (V): 120                   |
| ·  |

| LED                                 |  |
|-------------------------------------|--|
| Color Temperature (°K): 2700 / 3000 |  |
| Max. Delivered Lumen (lm): 660      |  |
| CRI: >93 CRI                        |  |
| Lamp Life (hrs): 50000              |  |
|                                     |  |

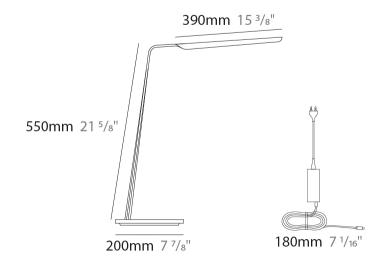
### OPTICAL

### **RATINGS AND CERTIFICATIONS**

| Certified By: Certified for North American Standards |  |
|--|--|
| IP rating: IP20                                      |  |

| PROJECT   |  |
|-----------|--|
| TYPE      |  |
| SPECIFIER |  |
| QUANTITY  |  |
| DATE      |  |



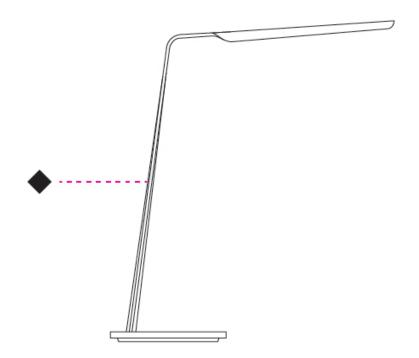






D74007-

| PROJECT   |
|-----------|
| ТҮРЕ      |
| SPECIFIER |
| QUANTITY  |
| DATE      |







D74008-

base number

| Color       | Finish  |
|-------------|---------|
| Temperature | Options |

1.To build a product code in our configurator select the specify button on the base model # product page

2. To build a manual product code on this datasheet choose from the options listed below in blue font and add the suffix to the base model #

#### **GENERAL**

Series: Swan Brand: Tunto Division: Design Mounting Type: Portable Mounting Location: Table Subcategory: Table

PHYSICAL Shape: Abstract Length (mm): 390 Length (in): 15 3/8 Height (mm): 550 Height (in): 21 1/8 Light Distribution: Direct Fixture Finish: WAL / ASH / OAK / BLK / WHI

Fixture Material: Wood

Cable Details: 180mm / 70.87" cord and plug

#### **ELECTRICAL**

Lamp Type: LED Input Wattage (W): 20 **Dimming: Touch Dimming** Driver Location: Inline Transformer Plug Input Voltage (V): 120

#### LED

Color Temperature (°K): 2700 / 3000 Max. Delivered Lumen (lm): 660 - 1090 CRI: >93 CRI Lamp Life (hrs): 50000

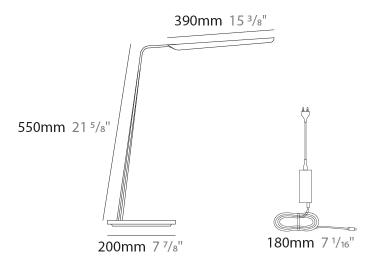
### OPTICAL

#### **RATINGS AND CERTIFICATIONS**

Certified By: Certified for North American Standards IP rating: IP20

| PROJECT   |  |
|-----------|--|
| ТҮРЕ      |  |
| SPECIFIER |  |
| QUANTITY  |  |
| DATE      |  |



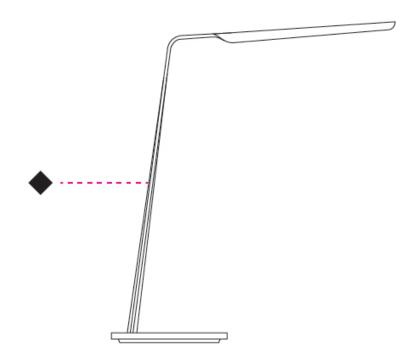






D74008-

| PROJECT   |  |
|-----------|--|
| ТҮРЕ      |  |
| SPECIFIER |  |
| QUANTITY  |  |
| DATE      |  |







# **SWAN**

COLOR FINISH CHART

|  | PROJECT   |
|--|-----------|
|  | TYPE      |
|  | SPECIFIER |
|  | QUANTITY  |
|  | DATE      |

#### **Fixture Finish**









White - WHI

## **Holder Finish**

**Digital:** Not all screens are calibrated the same, and therefore, colors will appear differently between screens. **Physical:** When texture is involved, there will be variations in color, character and tone within a product series and between product families.

 $Wood is a living, organic material. \ Hence, the patterns and hues can very, and can change as the material ages. \ We are not responsible for any natural material transformation and development.$ 





# **SWAN**

|  | PROJECT   |
|--|-----------|
|  | TYPE      |
|  | SPECIFIER |
|  | QUANTITY  |
|  | DATE      |
|  |           |

# **LEGEND**

| 100                  |  |          |  | -                | 1 1 1 5 1 1 1 1 1 1 1 1 1 1 1 1 1 1 1 1  |
|----------------------|--|----------|--|------------------|--|
| <u></u>              | floor-mounted  | ¥        | pivotable  | ⊛                | special LED (upon request) RGB, RGBW, tunable,<br>gold+, meat+, art+, fashion+                 |
| 7                    | wall and ceiling: recessed and surface mounted               | C        | rotating   | 0                | warm dim / natural dimming LED   |
| $\uparrow$           | ceiling-mounted and wall-mounted                             | Œ        | illuminate tilted  | 0                | rechargeable battery powered   |
| $\rightarrow$        | wall-mounted   | I        | color of suspension cable                                    | in the second    | fixture with natural vivid LED (upon request)  |
| Y                    | omni-directional light distribution                          | 1        | length of suspension cable                                   | CRI              | color rendering index  |
| À                    | direct light distribution                                    | Δ        | reflector degree selection                                   | (K)              | color temperature  |
| X                    | direct/indirect light distribution                           | s s      | super spot   | (LM)             | lumen (luminous flux)  |
| Y                    | indirect light distribution                                  | *        | lens   | ₩                | efficacy (lumens per watt)   |
|                      | asymmetric light distribution                                | 8        | lens pack  | UGR              | Unified Glare Rating (UGR) range from 5-40   |
| $\overline{\Lambda}$ | aura light distribution                                      | 0        | shine ring   | *                | marine grade (AISI 316 stainless steel)  |
| R                    | round wall or ceiling cut-out                                | $\odot$  | integrated shine ring with diffuser                          | 30               | walk on  |
| $\Box$               | square wall or ceiling cut-out                               |          | free individual colors 01-29                                 | <b>②</b>         | drive on   |
| 4                    | the supplied jig specifies the cutout dimensions             | Ĉ        | individual colors: 00 (free of charge), 01-25 (extra charge) | DSC              | Dark Sky Compliance  |
| <b>□</b> ←,→         | minimum distance (meters) lamp - object                      | <b>♦</b> | luminaire part to be colored (F1)                            | Ġ                | Americans with Disabilities Act (less than 4" off the wall located between 27"-84" from floor) |
| $\hat{\pm}$          | recessed depth   |          | luminaire part to be colored (F2)                            |                  | lamp protected against explosion   |
| <u></u>              | ceiling thickness in mm                                      |          | luminaire part to be colored (F3)                            | 4                | blown glass using traditional methods by master glass blower                                   |
| 1                    | ceiling thickness selection                                  |          | luminaire part to be colored (F4)                            | <b>(</b> )       | acoustic material  |
|                      | dimmable DP (phase), DV (0-10V), DD (dali), DS (step-dim)    | •        | luminaire part to be colored (F5)                            |                  | protection class I, protection insulation  |
|                      | included or excluded LED driver/transformer/<br>control gear | •        | color of 3-circuit adaptor                                   |                  | protection class II, protection insulation   |
| 8                    | separately switchable  | $\odot$  | indirect diffuser  |                  | ETL Certified to UL and CSA Standards  |
| <b>•</b>             | sensor   | 0        | direct diffuser  | շ <b>(</b> Մ) սո | UL Certified to UL and CSA Standards   |
|                      | remote control   | 1        | ball-proof (upon request)                                    | <b>(II</b> )     | CSA Certified to UL and CSA Standards  |
| 9                    | available upon request                                       | O        | accessory  | <b>Z</b>         | Certified for North American Standards   |

# **IP RATING**

| IP20 | protected against ingress of solid bodies greater than 12.5mm (finger)  |
|------|---|
| IP33 | protected against ingress of solid bodies greater than 2.5mm<br>protected against sprays of water up to 60 degrees from the vertical (rain)   |
| IP40 | protected against ingress of solid bodies greater than 1mm (wire) no protection against the ingress of moisture                               |
| IP43 | protected against ingress of solid bodies greater than 1mm (wire) protected against sprays of water up to 60 degrees from the vertical (rain) |
| IP44 | protected against ingress of solid bodies greater than 1mm (wire) protected against water splashed from all directions                        |
| IP54 | protected against limited ingress of dust (wet rooms/covered outdoor areas) protected against water splashed from all directions              |
| IP65 | protected against ingress of dust<br>protected against jets of water  |
| IP66 | protected against ingress of dust<br>protected against powerful jets of water or heavy seas   |
| IP67 | protected against ingress of dust<br>protected against immersion of water between 15cm - 1m for 30 minutes                                    |
| IP68 | protected against ingress of dust protected against immersion of water under pressure for long periods  |

# **IK RATING**

| 100000      | 281990400 PA-24590400 DAVIDE STORY AND STORY A |
|-------------|--|
| IK02        | protected against 0.2 joules impact (equivalent to 0.25kg mass dropped from 80mm above the surface)  |
| <b>ІКОЗ</b> | protected against 0.35 joules impact (equivalent to 0.25kg mass dropped from 140mm above the surface)  |
| IK04        | protected against 0.5 joules impact (equivalent to 0.25kg mass dropped from 200mm above the surface)   |
| IK05        | protected against 0.7 joules impact (equivalent to 0.25kg mass dropped from 280mm above the surface)   |
| 1K06        | protected against 1 joules impact (equivalent to 0.25kg mass dropped from 400mm above the surface)   |
| IK07        | protected against 2 joules impact (equivalent to 0.5kg mass dropped from 400mm above the surface)  |
| IK08        | protected against 5 joules impact (equivalent to 1.7kg mass dropped from 300mm above the surface)  |
| IK09        | protected against 10 joules impact (equivalent to 5.0kg mass dropped from 200mm above the surface)   |

protected against 20 joules impact (equivalent to 5.0kg mass dropped from 400mm above the surface)

protected against 0.14 joules impact (equivalent to 0.25kg mass dropped from 56mm above the surface)  $\,$