ZANEEN®

TARGET POST

E9B285-

base number

Color Finish Lens
Temperature Options Options

1.To build a product code in our configurator select the specify button on the base model # product page

2. To build a manual product code on this datasheet choose from the options listed below in blue font and add the suffix to the base model #

GENERAL

Series: Target
Brand: Platek
Division: Exterior
Mounting Type: Post
Mounting Location: Above Ground
Subcategory: Bollard

Mounting Type: Post
Mounting Location: Above Ground
Subcategory: Bollard
PHYSICAL
Shape: Rectangle
Length (mm): 120
Length (in): 4 ³ / ₄
Width (mm): 40
Width (in): 1 % 1
Height (mm): 211
Height (in): 8 ⁵ / ₁₆
Light Distribution: Adjustable / Direct
Screws: A4 stainless steel
Diffuser: Clear tempered glass
Fixture Finish: BLK / WHI / GRY / COR / ANT / BRZ
Fixture Material: Aluminum Die Cast
FIECTDICAL

ELECTRICAL
Lamp Type: LED
Input Wattage (W): 10
Total Output Wattage (W): 8
Dimming: Non-Dimmable
Driver Included: Yes
Driver Location: Integrated
Driver Type: Constant Current - 120Vac
Driver Class: Class 2
Input Voltage (V): 120 - 277
Constant Current (MA): 700
Upon Request: Integral: Phase dimming 120Vac / Non-dimming 120/277Vac / Remote: 0-10Vdc dimming
LED

Number of LEDs: 4	
Color Temperature (°K): 2700 / 3000 / 4000	
Max. Delivered Lumen (lm): Max 775	
CRI: >80 CRI	
Lamp Life (hrs): 60000	

OPTICAL

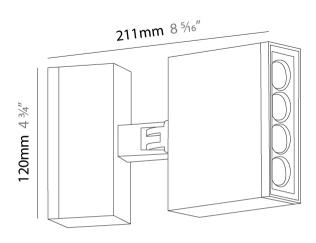
Optic°: 9 / 24 / 48 / ELL

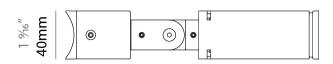
Adjustability: Rotational 330°; Tilt 90°

Certified By: Certified for North American Standards	
IP rating: IP66	
IK Rating: IK08	









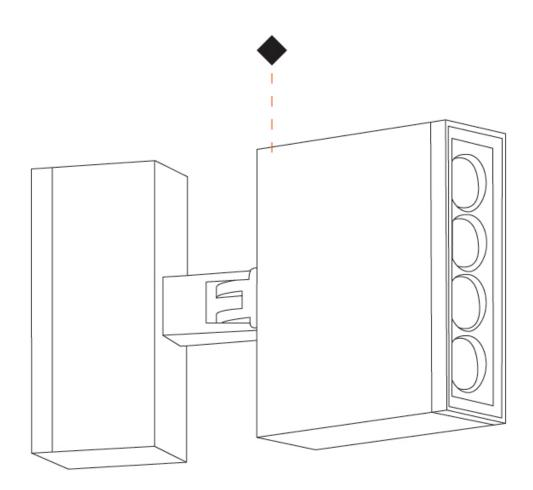




TARGET POST

E9B285-

PROJECT	
TYPE	
SPECIFIER	_
QUANTITY	_
DATE	





ZANEEN®

TARGET POST

E9B287-

base number

Color Finish Lens
Temperature Options Options

1.To build a product code in our configurator select the specify button on the base model # product page

2. To build a manual product code on this datasheet choose from the options listed below in blue font and add the suffix to the base model #

GENERAL

Series: Target
Brand: Platek
Division: Exterior
Mounting Type: Post
Mounting Location: Above Ground

Mounting Type: Post

Mounting Location: Above Ground

Subcategory: Bollard

PHYSICAL

Shape: Rectangle

Length (mm): 120

Length (in): 4 ³/₄

Width (mm): 40

Width (in): 1 ⁹/₁₆

Height (mm): 211

Height (in): 8 ⁵/₁₆

Light Distribution: Adjustable / Direct

Screws: A4 stainless steel

Diffuser: Clear tempered glass

Fixture Finish: BLK / WHI / GRY / COR / ANT / BRZ

Fixture Material: Aluminum Die Cast

Fixture Material: Aluminum Die Cast

ELECTRICAL

Lamp Type: LED

Input Wattage (W): 20

Total Output Wattage (W): 16

Dimming: Non-Dimmable

Driver Included: Yes

Driver Location: Integrated

Driver Type: Constant Current - 120Vac

Driver Class: Class 2

Input Voltage (V): 120 - 277

Constant Current (MA): 700

Upon Request: Integral: Phase dimming 120Vac / Non-dimming 120/277Vac / Remote: 0-10Vdc dimming

Number of LEDs: 8

Color Temperature (°K): 2700 / 3000 / 4000

Max. Delivered Lumen (lm): Max 1615

CRI: >80 CRI

Lamp Life (hrs): 60000

OPTICAL

Optic°: 9 / 24 / 48 / ELL


Adjustability: Rotational 330°; Tilt 90°

RATINGS AND CERTIFICATIONS

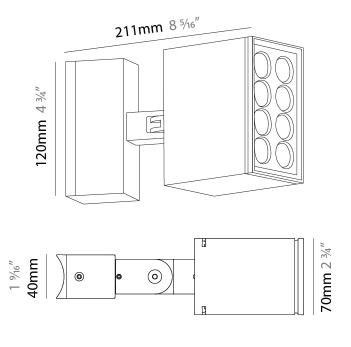
Certified By: Certified for North American Standards

IP rating: IP66

IK Rating: IK08







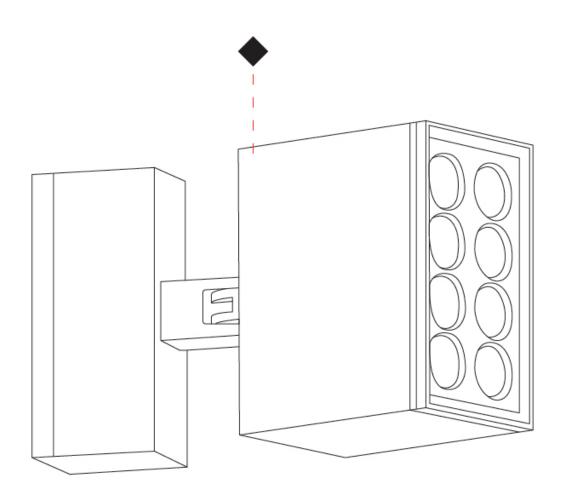




TARGET POST

E9B287-

PROJECT	
YPE	_
PECIFIER	_
QUANTITY	_
DATE	_





ZANEEN®

TARGET POST

E9B289-

base number

Color Finish Lens
Temperature Options Options

1.To build a product code in our configurator select the specify button on the base model # product page

2. To build a manual product code on this datasheet choose from the options listed below in blue font and add the suffix to the base model #

GENERAL

Series: Target
Brand: Platek
Division: Exterior
Mounting Type: Post
Mounting Location: Above Ground

Subcategory: Bollard

PHYSICAL

Shape: Rectangle
Length (mm): 220
Length (in): 8 ¹¹/₁₆

Width (mm): 70

Width (in): 2 ³/₄

Height (mm): 227

Height (in): 2 ³/₄

Light Distribution: Adjustable / Direct

Screws: A4 stainless steel

Diffuser: Clear tempered glass

Fixture Finish: BLK / WHI / GRY / COR / ANT / BRZ
Fixture Material: Aluminum Die Cast

ELECTRICAL

Lamp Type: LED

Input Wattage (W): 34

Total Output Wattage (W): 32

Dimming: Non-Dimmable

Driver Included: Yes

Driver Location: Integrated

Driver Type: Constant Current - Universal

Driver Class: Class 2

Input Voltage (V): 120 - 277

Constant Current (MA): 700

Upon Request: (Not included - see components [IP65 or higher enclosure to be supplied by others]) Remote: 0-10Vdc dimming / DMX

LED

Number of LEDs: 16

Color Temperature (°K): 2700 / 3000 / 4000

Max. Delivered Lumen (lm): Max 4610

CRI: >80 CRI

Lamp Life (hrs): 60000

OPTICAL

Optic°: 9 / 24 / 48 / ELL

Adjustability: Rotational 330°; Tilt 90°

RATINGS AND CERTIFICATIONS

Certified By: Certified for North American Standards

IP rating: IP66
IK Rating: IK08

PROJECT

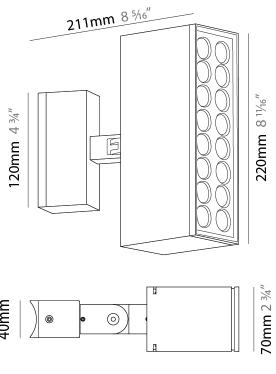
TYPE

SPECIFIER

QUANTITY

DATE





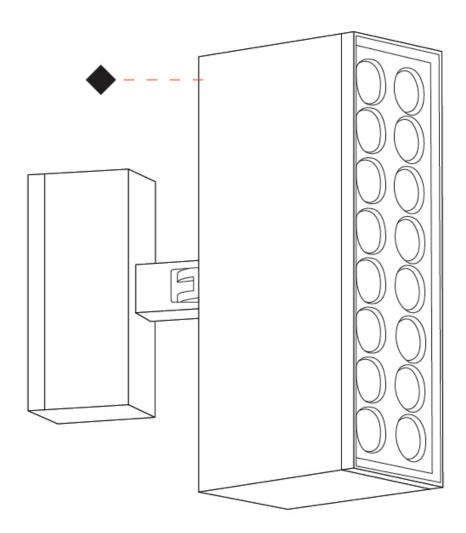




TARGET POST

E9B289-

PROJECT		
TYPE		
SPECIFIER		
QUANTITY		
DATE		





ZANEEN

TARGET SURFACE

E9F232-

base number

Options

Options

1.To build a product code in our configurator select the specify button on the base model # product page

2. To build a manual product code on this datasheet choose from the options listed below in blue font and add the suffix to the base model #

GENERAL

Series: Target Brand: Platek Division: Exterior Mounting Type: Surface Mounting Location: Above Ground

Subcategory: Flood PHYSICAL Shape: Rectangle Length (mm): 120 Length (in): 4 3/4 Width (mm): 40 Width (in): 1 % Height (mm): 191 Height (in): $7\frac{1}{2}$ Light Distribution: Adjustable / Direct Screws: A4 stainless steel Diffuser: Clear tempered glass Fixture Finish: BLK / WHI / GRY / COR / ANT / BRZ Fixture Material: Aluminum Die Cast

Cable Details: 2000mm Cable **ELECTRICAL** Lamp Type: LED Total Output Wattage (W): 8 Dimming: DMX Driver Included: No Driver Location: Remote Driver Type: Constant Current - Universal Driver Class: Class 2 Input Voltage (V): 120 - 277 Constant Current (MA): 700

LED Number of LEDs: 4 Color Temperature (°K): RGBW CRI: >80 CRI Lamp Life (hrs): 60000 Special LEDs offerings: RGBW OPTICAL

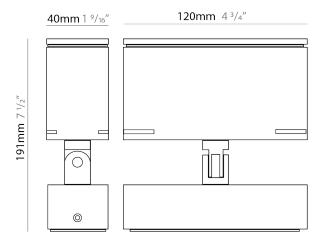
Optic°: 9 / 24 / 48 / ELL Adjustability: Tilt 90°

RATINGS AND CERTIFICATIONS

Certified By: Certified for North American Standards IP rating: IP66 IK Rating: IK08 Bug Rating: B3 U0 G0





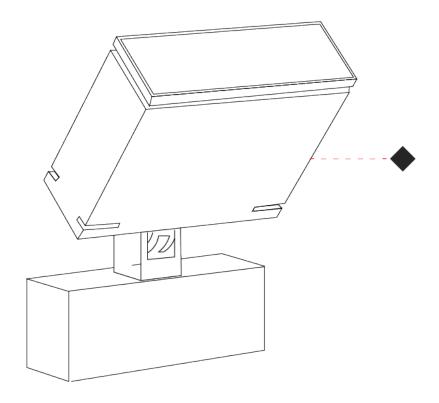






E9F232-

PROJECT	
ТҮРЕ	_
SPECIFIER	_
QUANTITY	_
DATE	_







E9F233-

base number

Options

Options

1.To build a product code in our configurator select the specify button on the base model # product page

2. To build a manual product code on this datasheet choose from the options listed below in blue font and add the suffix to the base model #

GENERAL

Series: Target	
Brand: Platek	
Division: Exterior	
Mounting Type: Surface	
Mounting Location: Above Ground	
Cubaataaan, Flaad	

Subcategory: Flood
PHYSICAL
Shape: Rectangle
Length (mm): 120
Length (in): 4 ¾
Width (mm): 70
Width (in): 2 ³ / ₄
Height (mm): 213
Height (in): 8 3/8
Light Distribution: Adjustable / Direct
Screws: A4 stainless steel
Diffuser: Clear tempered glass
Fixture Finish: BLK / WHI / GRY / COR / ANT / BRZ
Fixture Material: Aluminum Die Cast

Cable Details: 2000mm Cable

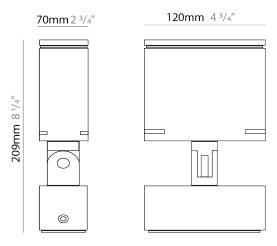
ELECTRICAL
Lamp Type: LED
Total Output Wattage (W): 16
Dimming: DMX
Driver Included: No
Driver Location: Remote
Driver Type: Constant Current - Universal
Driver Class: Class 2
Input Voltage (V): 120 - 277
Constant Current (MA): 700
IED

Constant Carrent (Mary 100
LED
Number of LEDs: 8
Color Temperature (°K): RGBW
CRI: >80 CRI
Lamp Life (hrs): 60000
Special LEDs offerings: RGBW
OPTICAL

Optic°: 9 / 24 / 48 / ELL
Adjustability: Rotational 330°; Tilt 90°
RATINGS AND CERTIFICATIONS
Certified By: Certified for North American Standards
IP rating: IP66
IK Rating: IK08
Bug Rating: B1 U0 G0

PROJECT			
TYPE			
SPECIFIER			
QUANTITY			
DATE			



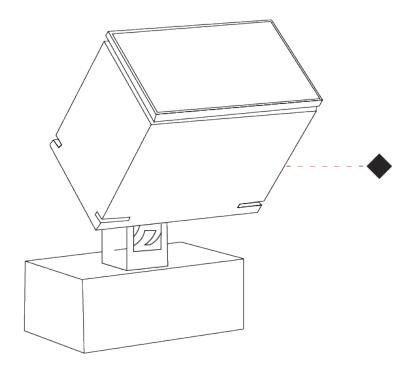






E9F233-

PROJECT	
ТҮРЕ	_
SPECIFIER	_
QUANTITY	_
DATE	_







E9F234-

base number

Options

Options

1.To build a product code in our configurator select the specify button on the base model # product page

2. To build a manual product code on this datasheet choose from the options listed below in blue font and add the suffix to the base model #

GENERAL

Series: Target	
Brand: Platek	
Division: Exterior	
Mounting Type: Surface	
Mounting Location: Above Ground	
Cubaataaan, Flaad	

Subcategory: Flood
PHYSICAL
Shape: Rectangle
Length (mm): 220
Length (in): 8 11/16
Width (mm): 70
Width (in): 2 ³ / ₄
Height (mm): 213
Height (in): 8 3/8
Light Distribution: Adjustable / Direct
Screws: A4 stainless steel
Diffuser: Clear tempered glass
Fixture Finish: BLK / WHI / GRY / COR / ANT / BRZ
Fixture Material: Aluminum Die Cast

ELECTRICAL
Lamp Type: LED
Total Output Wattage (W): 32
Dimming: DMX
Driver Included: No
Driver Location: Remote
Driver Type: Constant Current - Universal
Driver Class: Class 2
Input Voltage (V): 120 - 277
Constant Current (MA): 700
IED

Cable Details: 2000mm Cable

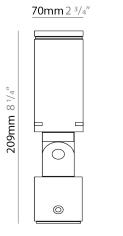
Constant Carrent (Mary 100
LED
Number of LEDs: 16
Color Temperature (°K): RGBW
CRI: >80 CRI
Lamp Life (hrs): 60000
Special LEDs offerings: RGBW
OPTICAL

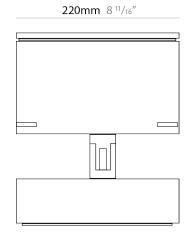
Bug Rating: B2 U0 G0

0. 110/12
Optic°: 9 / 24 / 48 / ELL
Adjustability: Rotational 330°; Tilt 90°
RATINGS AND CERTIFICATIONS
Certified By: Certified for North American Standards
IP rating: IP66
IK Rating: IK08

PROJECT			
TYPE			
SPECIFIER			
QUANTITY			
DATE			





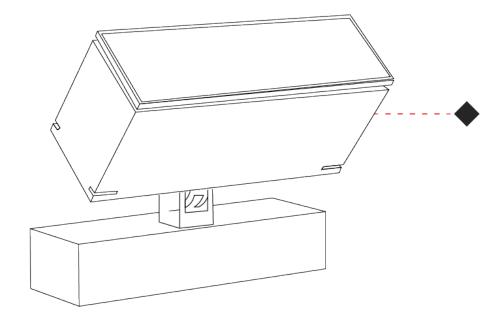






E9F234-

PROJECT	
TYPE	
SPECIFIER	
QUANTITY	
DATE	







E9F304-

base number

ber Color Finish Lens Temperature Options Options

1.To build a product code in our configurator select the specify button on the base model # product page

2. To build a manual product code on this datasheet choose from the options listed below in blue font and add the suffix to the base model #

GENERAL

Series: Target	
Brand: Platek	
Division: Exterior	
Mounting Type: Surface	
Mounting Location: Above Ground	

Mounting Type: Surface
Mounting Location: Above Ground
Subcategory: Flood
PHYSICAL
Shape: Rectangle
Length (mm): 120
Length (in): $4\frac{3}{4}$
Width (mm): 40
Width (in): 1 %,6
Height (mm): 191
Height (in): 7 ½
Light Distribution: Adjustable / Direct
Screws: A4 stainless steel
Diffuser: Clear tempered glass
Fixture Finish: BLK / WHI / GRY / COR / ANT / BRZ
Fixture Material: Aluminum Die Cast


Fixture Finish: BLK / WHI / GRY / COR / ANT / BRZ
Fixture Material: Aluminum Die Cast
ELECTRICAL
Lamp Type: LED
Input Wattage (W): 10
Total Output Wattage (W): 8
Dimming: Non-Dimmable
Driver Included: Yes
Driver Location: Integrated
Driver Type: Constant Current - 120Vac
Driver Class: Class 2
Input Voltage (V): 120 - 277
Constant Current (MA): 700
Upon Request: Integral: Phase dimming 120Vac / Non-dimming 120/277Vac / Remote: 0-10Vdc dimming
LED

120/217 vac / Remote: 0 10 vac amming	
LED	
Number of LEDs: 4	
Color Temperature (°K): 3000 / 4000	
Max. Delivered Lumen (lm): 725-790 / 755-820	
Nominal Lumen (lm): 1000 / 1040	
CRI: >80 CRI	
Lamp Life (hrs): 60000	
OPTICAL	
Optic°: 9 / 24 / 48 / ELL	

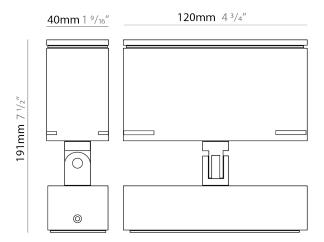
Optic : 9 / 24 / 48 / ELL

Adjustability: Rotational 330°; Tilt 90°

	Certified By: Certified for North American Standards
	IP rating: IP66
	IK Rating: IK08
	Bug Rating: B1 U0 G0





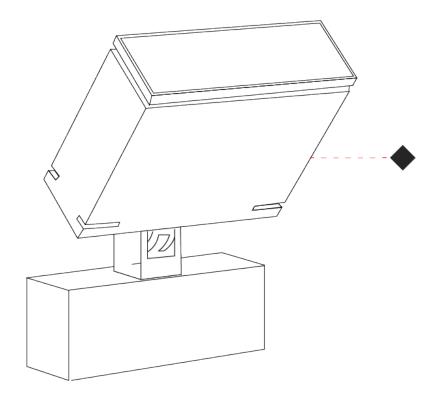






E9F304-

PROJECT
ГҮРЕ
SPECIFIER
QUANTITY
DATE







E9F312-

base number

Temperature Options

1.To build a product code in our configurator select the specify button on the base model # product page

2. To build a manual product code on this datasheet choose from the options listed below in blue font and add the suffix to the base model #

GENERAL

Series: Target
Brand: Platek
Division: Exterior
Mounting Type: Surface
Mounting Location: Above Ground
Colorata and Florid

Mounting Education. Above Ground
Subcategory: Flood
PHYSICAL
Shape: Rectangle
Length (mm): 120
Length (in): 4 ³ / ₄
Width (mm): 70
Width (in): 2 ³ / ₄
Height (mm): 213
Height (in): 8 ³ / ₈
Light Distribution: Adjustable / Direct
Screws: A4 stainless steel
Diffuser: Clear tempered glass
Fixture Finish: BLK / WHI / GRY / COR / ANT / BRZ

Fixture Material: Aluminum Die Cast
ELECTRICAL
Lamp Type: LED
Input Wattage (W): 20
Total Output Wattage (W): 16
Dimming: Non-Dimmable
Driver Included: Yes
Driver Location: Integrated
Driver Type: Constant Current - 120Vac
Driver Class: Class 2
Input Voltage (V): 120 - 277
Constant Current (MA): 700
Upon Request: Integral: Phase dimming 120Vac / Non-dimming 120/277Vac / Remote: 0-10Vdc dimming
150

LED	
Number of LEDs: 8	
Color Temperature (°K): 3000 / 4000	
Max. Delivered Lumen (lm): 1615 / 1680	
Nominal Lumen (lm): 2000 / 2080	
CRI: >80 CRI	_
Lamp Life (hrs): 60000	_
OPTICAL	

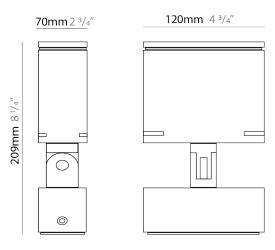
Optic°: 9 / 24 / 48 / ELL

Adjustability: Rotational 330°; Tilt 90°

RATINGS AND CERTIFICATIONS	
Certified By: Certified for North American Standards	
IP rating: IP66	
IK Rating: IK08	
Bug Rating: B2 U0 G0	

PROJECT	
ТҮРЕ	
SPECIFIER	
QUANTITY	
DATE	



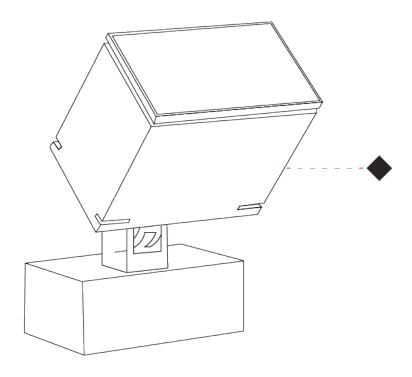






E9F312-

ROJECT	
YPE	_
PECIFIER	_
UANTITY	_
ATE	_







E9F320-

base number

Color Finish Lens Temperature Options Options

1.To build a product code in our configurator select the specify button on the base model # product page

2. To build a manual product code on this datasheet choose from the options listed below in blue font and add the suffix to the base model #

GENERAL

Series: Target
Brand: Platek
Division: Exterior
Mounting Type: Surface
Mounting Location: Above Ground
Subsetanen : Flood

Modifing Location. Above Ground
Subcategory: Flood
PHYSICAL
Shape: Rectangle
Length (mm): 220
Length (in): 8 11/16
Width (mm): 70
Width (in): 2 ³ / ₄
Height (mm): 213
Height (in): 8 3/8
Light Distribution: Adjustable / Direct
Screws: A4 stainless steel
Diffuser: Clear tempered glass
Fixture Finish: BLK / WHI / GRY / COR / ANT / BRZ
Fixture Material: Aluminum Die Cast

ELECTRICAL
Lamp Type: LED
Input Wattage (W): 34
Total Output Wattage (W): 32
Dimming: Non-Dimmable
Driver Included: Yes
Driver Location: Integrated
Driver Type: Constant Current - Universal
Driver Class: Class 2
Input Voltage (V): 120 - 277
Constant Current (MA): 700
Upon Request: (Not included - see components [IP65 or higher enclosure to be supplied by others]) Remote: 0-10Vdc dimming / DMX

LED

Number of LEDs: 16
Color Temperature (°K): 3000 / 4000
Max. Delivered Lumen (lm): 3075 / 3200
Nominal Lumen (lm): 4000 / 4160
CRI: >80 CRI
Lamp Life (hrs): 60000

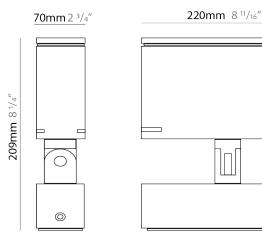
OPTICAL

Optic°: 9 / 24 / 48 / ELL

Adjustability: Rotational 330°; Tilt 90°

Certified By: Certified for North American Standards
IP rating: IP66
IK Rating: IK08
Bug Rating: B3 U0 G0



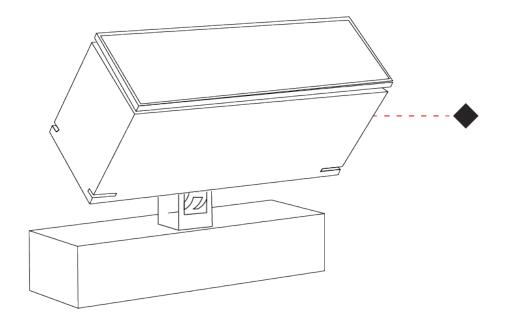






E9F320-

PROJECT	
ТҮРЕ	_
SPECIFIER	_
QUANTITY	_
DATE	_







TARGET

Fixture Finish













Digital: Not all screens are calibrated the same, and therefore, colors will appear differently between screens. **Physical:** When texture is involved, there will be variations in color, character and tone within a product series and between product families.





TARGET

PROJECT
ТҮРЕ
SPECIFIER
QUANTITY
DATE

LEGEND

				-	' LIED / DCD DCDW / LI
<u></u>	floor-mounted	¥	pivotable	⊛	special LED (upon request) RGB, RGBW, tunable, gold+, meat+, art+, fashion+
7	wall and ceiling: recessed and surface mounted	S	rotating	0	warm dim / natural dimming LED
$\overline{\uparrow}$	ceiling-mounted and wall-mounted	Œ	illuminate tilted	0	rechargeable battery powered
\rightarrow	wall-mounted	I	color of suspension cable		fixture with natural vivid LED (upon request)
Y	omni-directional light distribution	+	length of suspension cable	CRI	color rendering index
	direct light distribution		reflector degree selection	(K)	color temperature
	direct/indirect light distribution	s s	super spot	LM	lumen (luminous flux)
Y	indirect light distribution	*	lens	₩)	efficacy (lumens per watt)
	asymmetric light distribution	8	lens pack	UGR	Unified Glare Rating (UGR) range from 5-40
	aura light distribution	0	shine ring	*	marine grade (AISI 316 stainless steel)
R	round wall or ceiling cut-out	0	integrated shine ring with diffuser	3	walk on
Z)	square wall or ceiling cut-out		free individual colors 01-29	②	drive on
4	the supplied jig specifies the cutout dimensions	Ĉ	individual colors: 00 (free of charge), 01-25 (extra charge)	DSC	Dark Sky Compliance
□ **	minimum distance (meters) lamp - object	♦	luminaire part to be colored (F1)	Ġ	Americans with Disabilities Act (less than 4" off the wall located between 27"-84" from floor)
$\hat{\pm}$	recessed depth		luminaire part to be colored (F2)		lamp protected against explosion
1	ceiling thickness in mm		luminaire part to be colored (F3)		blown glass using traditional methods by master glass blower
1	ceiling thickness selection		luminaire part to be colored (F4)	● ⑨	100
	dimmable DP (phase), DV (0-10V), DD (dali), DS (step-dim)	•	luminaire part to be colored (F5)		protection class I, protection insulation
<u>جه</u>	included or excluded LED driver/transformer/ control gear	•	color of 3-circuit adaptor		protection class II, protection insulation
8	separately switchable	\odot	indirect diffuser	. .	ETL Certified to UL and CSA Standards
9	sensor	O	direct diffuser	շ (Մը) us	UL Certified to UL and CSA Standards
	remote control	1	ball-proof (upon request)	® :	CSA Certified to UL and CSA Standards
J	available upon request	9	accessory	②	Certified for North American Standards

IP RATING

IP20	protected against ingress of solid bodies greater than 12.5mm (finger)
IP33	protected against ingress of solid bodies greater than 2.5mm protected against sprays of water up to 60 degrees from the vertical (rain)
IP40	protected against ingress of solid bodies greater than 1mm (wire) no protection against the ingress of moisture
IP43	protected against ingress of solid bodies greater than 1mm (wire) protected against sprays of water up to 60 degrees from the vertical (rain)
IP44	protected against ingress of solid bodies greater than 1mm (wire) protected against water splashed from all directions
IP54	protected against limited ingress of dust (wet rooms/covered outdoor areas) protected against water splashed from all directions
IP65	protected against ingress of dust protected against jets of water
IP66	protected against ingress of dust protected against powerful jets of water or heavy seas
IP67	protected against ingress of dust protected against immersion of water between 15cm - 1m for 30 minutes
IP68	protected against ingress of dust protected against immersion of water under pressure for long periods

IK RATING

above the surface)

100000	288 (400 C) - 26 5 (100 C) - 26 5 (
IK02	protected against 0.2 joules impact (equivalent to 0.25kg mass dropped from 80mm above the surface)
ІКОЗ	protected against 0.35 joules impact (equivalent to 0.25kg mass dropped from 140mm above the surface)
IK04	protected against 0.5 joules impact (equivalent to 0.25kg mass dropped from 200mm above the surface)
IK05	protected against 0.7 joules impact (equivalent to 0.25kg mass dropped from 280mm above the surface)
IK06	protected against 1 joules impact (equivalent to 0.25kg mass dropped from 400mm above the surface)
IK07	protected against 2 joules impact (equivalent to 0.5kg mass dropped from 400mm above the surface) $$
IKOB	protected against 5 joules impact (equivalent to 1.7kg mass dropped from 300mm above the surface)
IK09	protected against 10 joules impact (equivalent to 5.0kg mass dropped from 200mm above the surface)

protected against 20 joules impact (equivalent to 5.0kg mass dropped from 400mm above the surface)

protected against 0.14 joules impact (equivalent to 0.25kg mass dropped from 56mm