

D101929-

base number

Color	Finish
Temperature	Options

1.To build a product code in our configurator select the specify button on the base model # product page

2. To build a manual product code on this datasheet choose from the options listed below in blue font and add the suffix to the base model #

GENERAL

Series: Tess	
Brand: Quasar	
Division: Design	
Mounting Type: Suspension	
Mounting Location: Ceiling	
Subcategory: Ambient	

Mounting Ty	pe: Suspension
Mounting Lo	cation: Ceiling
Subcategory	: Ambient
PHYSICAL	
Shape: Abstr	act
Length (mm)	: 1250
Length (in): 4	9 1/16
Width (mm):	400
Width (in): 15	5 3/4
Height (mm)	: 300
Height (in): 1	1 13/16
Max. Overall	Height (mm): 2300
Max. Overall	Height (in): 90 ½
Light Distribu	ution: Omnidirectional
Weight (kg):	4
Weight (lbs):	8.8
Fixture Finish	n: NIC / BRA / BBR
Fixture Mate	rial: Metal
Cable Details	s: 2000mm Cable

ELECTRICAL

Lamp Type: LED
Input Wattage (W): 19.2
Dimming: Non-Dimming / Phase Dimming (120vac Only)
Driver Included: Yes
Driver Location: Integrated
Driver Type: Constant Voltage - Universal
Driver Class: Class 2
Input Voltage (V): 120 - 277
Output Voltage (V): 12
Upon Request: (Not included - see components) Integral: 0-10Vdc dimming

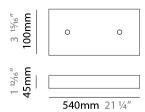
LED	
Number of LEDs: 32	
Color Temperature (°K): 2400 / 2800	
Max. Delivered Lumen (lm): 960 (2800K)	
CRI: >90 CRI	
Lamp Life (hrs): 50000	
ADTICAL .	

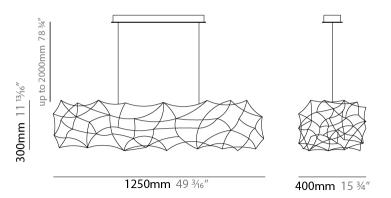
OPTICAL

RATINGS AND CERTIFICATIONS

PROJECT	
ТҮРЕ	
SPECIFIER	
YTITMAUÇ	
DATE	





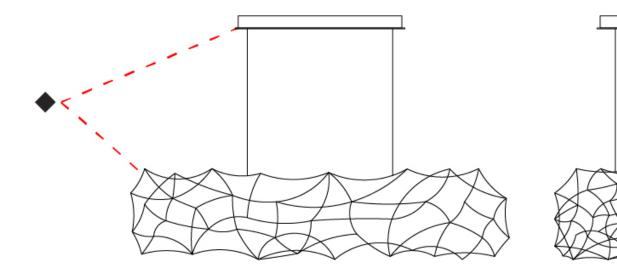






D101929-

PROJECT			
TYPE			
SPECIFIER			
QUANTITY			
DATE			







D101930-

base number

Color	Finish
Temperature	Options

1.To build a product code in our configurator select the specify button on the base model # product page

2. To build a manual product code on this datasheet choose from the options listed below in blue font and add the suffix to the base model #

GENERAL

	Series: Tess
	Brand: Quasar
	Division: Design
	Mounting Type: Suspension
	Mounting Location: Ceiling
	Subcategory: Ambient

Subcutegory. Ambient
PHYSICAL
Shape: Abstract
Length (mm): 1250
Length (in): 49 ³ / ₁₆
Width (mm): 400
Width (in): 15 ³ / ₄
Height (mm): 300
Height (in): 11 ¹³ / ₁₆
Max. Overall Height (mm): 2300
Max. Overall Height (in): 90 %
Light Distribution: Direct / Indirect / Downlight
Weight (kg): 4
Weight (lbs): 8.8
Fixture Finish: NIC / BRA / BBR
Fixture Material: Metal

Cable Details: 2000mm Cable

ELECTRICAL
Number of Lamps: 1
Lamp Type: LED
Input Wattage (W): 19.2 + 3
Bulb Included: Bulb Included
Max. Wattage Per Lamp (W): 3
Lamp Base: GU10
Dimming: Non-Dimming / Phase Dimming (120Vac only) / 0-10V Dimming
Driver Included: Yes
Driver Location: Integrated
Driver Type: Constant Voltage - Universal
Driver Class: Class 2
Input Voltage (V): 120 - 277
Output Voltage (V): 12
Lamp Voltage (V): 12
LED

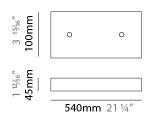
Number of LEDs: 32 Color Temperature (°K): 2400 / 2800 Max. Delivered Lumen (lm): 960 (2800K) CRI: >90 CRI Lamp Life (hrs): 50000

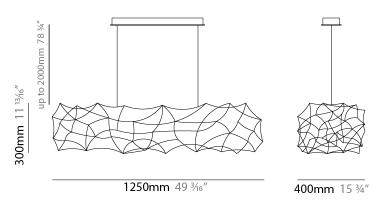
OPTICAL

RATINGS AND CERTIFICATIONS

PROJECT	
YPE	
SPECIFIER	
QUANTITY	
DATE	





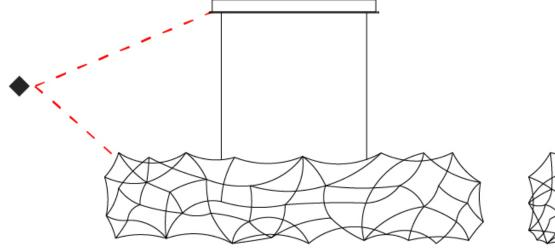






D101930-

PROJECT	
ТҮРЕ	
SPECIFIER	
QUANTITY	
DATE	









D101931-

base number

olor	Finish
UlUI	
emperature	Options

1.To build a product code in our configurator select the specify button on the base model # product page

2. To build a manual product code on this datasheet choose from the options listed below in blue font and add the suffix to the base model #

GENERAL

Series: Tess
Brand: Quasar
Division: Design
Mounting Type: Suspension
Mounting Location: Ceiling
Subcategory: Ambient

Mounting Location: Ceiling
Subcategory: Ambient
PHYSICAL
Shape: Abstract
Length (mm): 1800
Length (in): 70 $\frac{7}{8}$
Width (mm): 400
Width (in): 15 ³ / ₄
Height (mm): 300
Height (in): 11 13/16
Max. Overall Height (mm): 2300
Max. Overall Height (in): 90 1/16
Light Distribution: Omnidirectional
Weight (kg): 4
Weight (lbs): 8.8
Fixture Finish: NIC / BRA / BBR
Fixture Material: Metal
Cable Details: 2000mm Cable

ELECTRICAL

ELECTRICAL
Lamp Type: LED
Input Wattage (W): 27.6
Dimming: Non-Dimming / Phase Dimming (120Vac only) / 0-10V Dimming
Driver Included: Yes
Driver Location: Integrated
Driver Type: Constant Voltage - Universal
Driver Class: Class 2
Input Voltage (V): 120 - 277
Output Voltage (V): 12

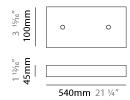
LED	
Number of LEDs: 46	
Color Temperature (°K): 2400 / 2800	
Max. Delivered Lumen (lm): 1380 (2800K)	
CRI: >90 CRI	
Lamp Life (hrs): 50000	

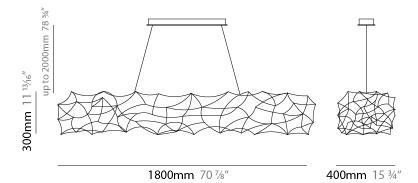
OPTICAL

RATINGS AND CERTIFICATIONS

PROJECT		
ГҮРЕ		
SPECIFIER		
YTITNAUQ		
DATE		





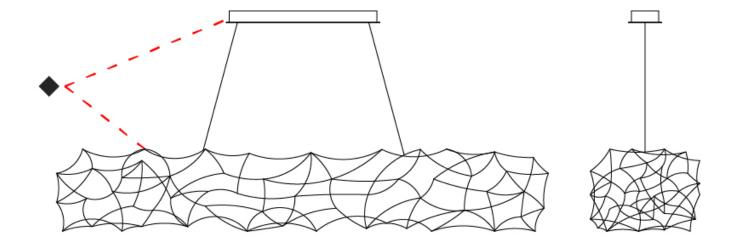






D101931-

PROJECT	
ТҮРЕ	
SPECIFIER	
QUANTITY	
DATE	







D101932-

base number

Color	Finish
Temperature	Options

1.To build a product code in our configurator select the specify button on the base model # product page

2. To build a manual product code on this datasheet choose from the options listed below in blue font and add the suffix to the base model #

GENERAL

Series: Tess	
Brand: Quasar	
Division: Design	
Mounting Type: Suspension	
Mounting Location: Ceiling	
Subcategory: Ambient	

Subcategory: Ambient
PHYSICAL
Shape: Abstract
Length (mm): 1800
Length (in): 70 1/8
Width (mm): 400
Width (in): 15 ³ / ₄
Height (mm): 300
Height (in): 11 ¹³ / ₁₆
Max. Overall Height (mm): 2300
Max. Overall Height (in): 90 %
Light Distribution: Direct / Indirect / Downlight
Weight (kg): 4
Weight (lbs): 8.8
Fixture Finish: NIC / BRA / BBR

Cable Details: 2000mm Cable
ELECTRICAL
Number of Lamps: 1
Lamp Type: LED
Input Wattage (W): 27.6 + 3
Bulb Included: Bulb Included
Max. Wattage Per Lamp (W): 3
Lamp Base: GU10
Dimming: Non-Dimming / Phase Dimming (120Vac only) / 0-10V Dimming
Driver Included: Yes
Driver Location: Integrated
Driver Type: Constant Voltage - Universal
Driver Class: Class 2
Input Voltage (V): 120 - 277
Output Voltage (V): 12
Lamp Voltage (V): 12
LED
Number of LEDs: 46
0.1. =

Color Temperature (°K): 2400 / 2800

May Delivered Lumen (Im): 1380 (2800K)

Max. Delivered Lumen (lm): 1380 (2800K)

CRI: >90 CRI

Lamp Life (hrs): 50000

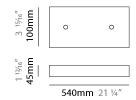
Fixture Material: Metal

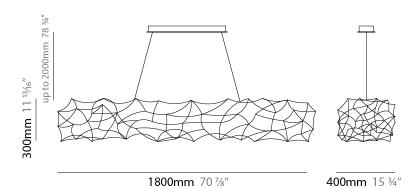
OPTICAL

RATINGS AND CERTIFICATIONS

PROJECT			
YPE			
PECIFIER			
QUANTITY			
DATE			





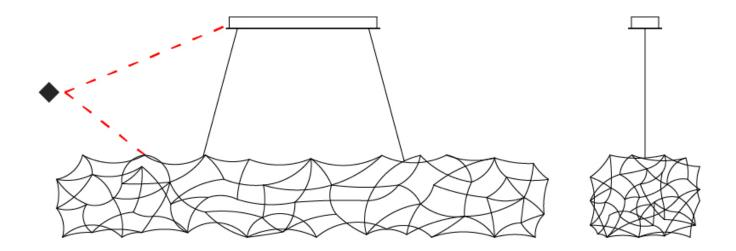






D101932-

PROJECT
TYPE
SPECIFIER
QUANTITY
DATE







D101933-

base number

Color	Finish
Temperature	Options

1.To build a product code in our configurator select the specify button on the base model # product page

2. To build a manual product code on this datasheet choose from the options listed below in blue font and add the suffix to the base model #

GENERAL

Series: Tess	
Brand: Quasar	
Division: Design	
Mounting Type: Suspension	
Mounting Location: Ceiling	
Subcategory: Ambient	

Subcategory: Ambient
PHYSICAL
Shape: Abstract
Length (mm): 2000
Length (in): 78 ³ / ₄
Width (mm): 400
Width (in): 15 ³ / ₄
Height (mm): 300
Height (in): 11 ¹³ / ₁₆
Max. Overall Height (mm): 2300
Max. Overall Height (in): 90 %
Light Distribution: Omnidirectional
Weight (kg): 4.5
Weight (lbs): 8.8

vvcigiic	(103). 0.
Fixture	Finish:

NIC / BRA / BBR

Fixture Material: Metal

Cable Details: 2000mm Cable

ELECTRICAL

Lamp Type: LED	
Input Wattage (W): 30.6	
Dimming: Non-Dimming / Phase Dimming (120Vac only) / 0-10V Dimming	
Driver Included: Yes	
Driver Location: Integrated	
Driver Type: Constant Voltage - Universal	
Driver Class: Class 2	
Input Voltage (V): 120 - 277	

LED

Number of LEDs: 51

Output Voltage (V): 12

Color Temperature (°K): 2400 / 2800

Max. Delivered Lumen (lm): 1530 (2800K)

CRI: >90 CRI

Lamp Life (hrs): 50000

OPTICAL

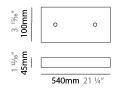
RATINGS AND CERTIFICATIONS

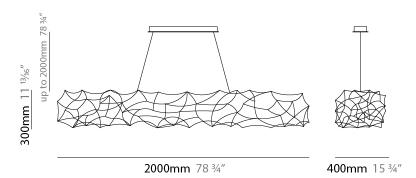
Certified By: Certified for North American Standards

IP rating: IP20

PROJECT	
ТҮРЕ	
SPECIFIER	
QUANTITY	
DATE	





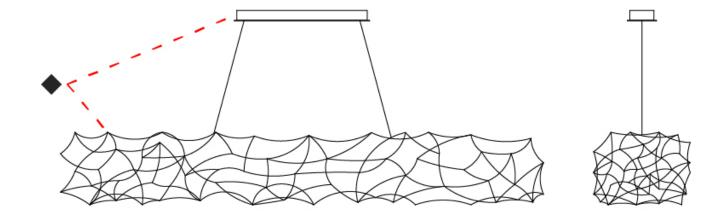






D101933-

PROJECT
ТУРЕ
SPECIFIER
QUANTITY
DATE







D101934-

base number

Color	Finish
Temperature	Options

1.To build a product code in our configurator select the specify button on the base model # product page

2. To build a manual product code on this datasheet choose from the options listed below in blue font and add the suffix to the base model #

GENERAL

Series: Tess	
Brand: Quasar	
Division: Design	
Mounting Type: Suspension	
Mounting Location: Ceiling	
Subcategory: Ambient	

Subcategory: Ambient	
PHYSICAL	
Shape: Abstract	
Length (mm): 2000	
Length (in): 78 ³ / ₄	
Width (mm): 400	
Width (in): 15 ³ / ₄	
Height (mm): 300	
Height (in): 11 ¹³ / ₁₆	
Max. Overall Height (mm): 2300	
Max. Overall Height (in): 90 %	
Light Distribution: Direct / Indirect / Downlight	
Weight (kg): 4.5	
Weight (lbs): 8.8	

Cable Details: 2000mm Cable
ELECTRICAL
Number of Lamps: 1
Lamp Type: LED
Input Wattage (W): 30.6 + 3
Bulb Included: Bulb Included
Max. Wattage Per Lamp (W): 3
Lamp Base: GU10
Dimming: Non-Dimming / Phase Dimming (120Vac only) / 0-10V Dimming
Driver Included: Yes
Driver Location: Integrated
Driver Type: Constant Voltage - Universal
Driver Class: Class 2
Input Voltage (V): 120 - 277
Output Voltage (V): 12
Lamp Voltage (V): 12
LED
Number of LEDs: 51

Output voltage (v). 12
Lamp Voltage (V): 12
LED
Number of LEDs: 51
Color Temperature (°K): 2400 / 2800
Max. Delivered Lumen (lm): 1530 (2800K)
CRI: >90 CRI
Lamp Life (hrs): 50000

OPTICAL

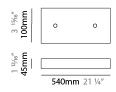
RATINGS AND CERTIFICATIONS

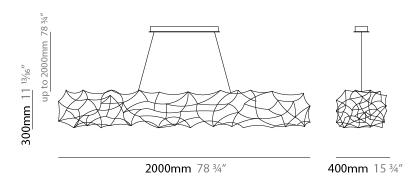
Fixture Finish: NIC / BRA / BBR Fixture Material: Metal

Certified By: Certified for North American Standards	
IP rating: IP20	

PROJECT	
TYPE	
SPECIFIER	
QUANTITY	
DATE	





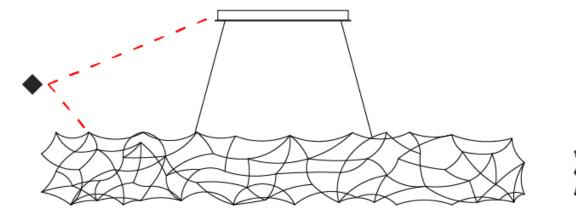






D101934-

PROJECT
TYPE
SPECIFIER
QUANTITY
DATE









TESS

COLOR FINISH CHART

PROJECT		
TYPE		
SPECIFIER		
QUANTITY		
DATE		

Fixture Finish







Digital: Not all screens are calibrated the same, and therefore, colors will appear differently between screens. **Physical:** When texture is involved, there will be variations in color, character and tone within a product series and between product families.

Brass, nickel and copper are natural minerals and can potentially change color and show marks over time. We cannot guarantee the color appearance as the material transforms.





TESS

LEGEND

100				-	1 1 1 5 1 1 1 1 1 1 1 1 1 1 1 1 1 1 1 1
<u></u>	floor-mounted	¥	pivotable	⊛	special LED (upon request) RGB, RGBW, tunable, gold+, meat+, art+, fashion+
7	wall and ceiling: recessed and surface mounted	C	rotating	0	warm dim / natural dimming LED
\uparrow	ceiling-mounted and wall-mounted	Œ	illuminate tilted	0	rechargeable battery powered
\rightarrow	wall-mounted	I	color of suspension cable	in the second	fixture with natural vivid LED (upon request)
Y	omni-directional light distribution	1	length of suspension cable	CRI	color rendering index
À	direct light distribution	Δ	reflector degree selection	℃	color temperature
X	direct/indirect light distribution	s s	super spot	(LM)	lumen (luminous flux)
Y	indirect light distribution	*	lens	₩	efficacy (lumens per watt)
	asymmetric light distribution	8	lens pack	UGR	Unified Glare Rating (UGR) range from 5-40
$\overline{\Lambda}$	aura light distribution	0	shine ring	*	marine grade (AISI 316 stainless steel)
R	round wall or ceiling cut-out	\odot	integrated shine ring with diffuser	30	walk on
\Box	square wall or ceiling cut-out		free individual colors 01-29	②	drive on
4	the supplied jig specifies the cutout dimensions	Ĉ	individual colors: 00 (free of charge), 01-25 (extra charge)	DSC	Dark Sky Compliance
□ ←,→	minimum distance (meters) lamp - object	♦	luminaire part to be colored (F1)	Ġ	Americans with Disabilities Act (less than 4" off the wall located between 27"-84" from floor)
$\hat{\pm}$	recessed depth		luminaire part to be colored (F2)		lamp protected against explosion
<u></u>	ceiling thickness in mm		luminaire part to be colored (F3)	4	blown glass using traditional methods by master glass blower
1	ceiling thickness selection		luminaire part to be colored (F4)	()	acoustic material
	dimmable DP (phase), DV (0-10V), DD (dali), DS (step-dim)	•	luminaire part to be colored (F5)		protection class I, protection insulation
	included or excluded LED driver/transformer/ control gear	•	color of 3-circuit adaptor		protection class II, protection insulation
8	separately switchable	\odot	indirect diffuser		ETL Certified to UL and CSA Standards
•	sensor	0	direct diffuser	շ (Մ) սո	UL Certified to UL and CSA Standards
	remote control	1	ball-proof (upon request)	(II)	CSA Certified to UL and CSA Standards
9	available upon request	O	accessory	Z	Certified for North American Standards

IP RATING

IP20	protected against ingress of solid bodies greater than 12.5mm (finger)
IP33	protected against ingress of solid bodies greater than 2.5mm protected against sprays of water up to 60 degrees from the vertical (rain)
IP40	protected against ingress of solid bodies greater than 1mm (wire) no protection against the ingress of moisture
IP43	protected against ingress of solid bodies greater than 1mm (wire) protected against sprays of water up to 60 degrees from the vertical (rain)
IP44	protected against ingress of solid bodies greater than 1mm (wire) protected against water splashed from all directions
IP54	protected against limited ingress of dust (wet rooms/covered outdoor areas) protected against water splashed from all directions
IP65	protected against ingress of dust protected against jets of water
IP66	protected against ingress of dust protected against powerful jets of water or heavy seas
IP67	protected against ingress of dust protected against immersion of water between 15cm - 1m for 30 minutes
IP68	protected against ingress of dust protected against immersion of water under pressure for long periods

IK RATING

above the surface)

IK02	above the surface)
IK03	protected against 0.35 joules impact (equivalent to 0.25kg mass dropped from 140mm above the surface)
IK04	protected against 0.5 joules impact (equivalent to 0.25kg mass dropped from 200mm above the surface)
IK05	protected against 0.7 joules impact (equivalent to 0.25kg mass dropped from 280mm above the surface)
1K06	protected against 1 joules impact (equivalent to 0.25kg mass dropped from 400mm above the surface)
IK07	protected against 2 joules impact (equivalent to 0.5kg mass dropped from 400mm above the surface) $$
IK08	protected against 5 joules impact (equivalent to 1.7kg mass dropped from 300mm above the surface)
IK09	protected against 10 joules impact (equivalent to 5.0kg mass dropped from 200mm above the surface)

protected against 20 joules impact (equivalent to 5.0kg mass dropped from 400mm above the surface)

protected against 0.14 joules impact (equivalent to 0.25kg mass dropped from 56mm

protected against 0.2 joules impact (equivalent to 0.25kg mass dropped from 80mm