ZANEEN_®

TETRA APPLIQUE SURFACE

E9W278-

| E9W278- | · · | - | - |
|-------------|-------------|---------|---------|
| base number | Color | Finish | Lens |
| | Temperature | Options | Options |

1. To build a product code in our configurator select the specify button on the base model # product page

2. To build a manual product code on this datasheet choose from the options listed below in blue font and add the suffix to the base model #

GENERAL

| Series: Tetra |
|---|
| Subseries: Tetra Applique |
| Brand: Platek |
| Division: Exterior |
| Mounting Type: Surface |
| Mounting Location: Wall |
| Subcategory: Wall Effect |
| PHYSICAL |
| Shape: Rectangle |
| Length (mm): 60 |
| Length (in): $2\frac{3}{8}$ |
| Height (mm): 380 |
| Depth (mm): 225 |
| Height (in): 14 ¹⁵ / ₁₆ |
| Depth (in): 8 ⁷ / ₈ |
| Light Distribution: Direct |
| Weight (kg): 6 |
| Weight (lbs): 13.2 |
| Screws: A4 stainless steel |
| Diffuser: Clear tempered glass |
| Fixture Finish: BLK / WHI / GRY / COR / ANT / BRZ |
| Fixture Material: Extruded Aluminum |

ELECTRICAL

| Lamp Type: LED |
|--|
| Input Wattage (W): 11 |
| Total Output Wattage (W): 9 |
| Dimming: Non-Dimming / Phase Dimming (120vac Only) |
| Driver Included: Yes |
| Driver Location: Integrated |
| Driver Type: Constant Current - Universal |
| Driver Class: Class 2 |
| Input Voltage (V): 120 - 277 |
| Constant Current (MA): 350 |
| Upon Request: (Not included - see components [IP65 or higher enclosure to be supplied by others]) Remote: 0-10Vdc dimming |
| |

LED

|--|

| Max. Delivered Lumen (lm): 750 - 955 | |
|--------------------------------------|--|
| Nominal Lumen (lm): 1260 / 1305 | |
| CRI: >80 CRI | |
| Lamp Life (hrs): 60000 | |

OPTICAL

Optic°: Single Emission

Beam Angle: 9 / 44 / ELL

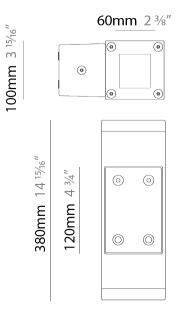
RATINGS AND CERTIFICATIONS

| Certified By: Certified for North American Standards | | |
|--|--|--|
| IP rating: IP65 | | |
| IK Rating: IK07 | | |
| Bug Rating: B1 U0 G0 | | |

| DATE | | | |
|-----------|--|--|--|
| QUANTITY | | | |
| SPECIFIER | | | |
| TYPE | | | |
| PROJECT | | | |



225mm 8 1/8"



Zaneen Group Inc. © 2024, T 1800-388-3382, F 416-247-9319, www.zaneen.com

Available for International specifications by adding 'INT' at the end of the existing Model #. For assistance on 'custom' specifications, contact zteam@zaneen.com.

In a constant effort to supply the best product, we reserve the right to change specifications or materials without notice. The most recent specification sheets are found at zaneen.com

F

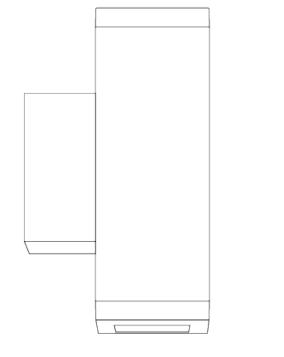
ZANEEN.

TETRA APPLIQUE SURFACE

E9W278-

PROJECT

| PROJECT | | | |
|-----------|--|--|--|
| ТҮРЕ | | | |
| SPECIFIER | | | |
| QUANTITY | | | |
| DATE | | | |
| | | | |





Available for International specifications by adding 'INT' at the end of the existing Model #. For assistance on 'custom' specifications, contact zteam@zaneen.com. In a constant effort to supply the best product, we reserve the right to change specifications or materials without notice. The most recent specification sheets are found at zaneen.com

ZANEEN_®

TETRA APPLIQUE SURFACE

E9W290-

| E9W290 | . . | - | - | |
|-------------|----------------------|-------------------|-----------------|--|
| base number | Color Temperature | Finish Options | Lens Options | |

1. To build a product code in our configurator select the specify button on the base model # product page

2. To build a manual product code on this datasheet choose from the options listed below in blue font and add the suffix to the base model #

GENERAL

| Series: Tetra |
|---|
| Subseries: Tetra Applique |
| Brand: Platek |
| Division: Exterior |
| Mounting Type: Surface |
| Mounting Location: Wall |
| Subcategory: Wall Effect |
| PHYSICAL |
| Shape: Rectangle |
| Length (mm): 60 |
| Length (in): 2 ³ / ₈ |
| Height (mm): 380 |
| Depth (mm): 225 |
| Height (in): 14 ¹⁵ / ₁₆ |
| Depth (in): 8 $\frac{7}{8}$ |
| Light Distribution: Direct / Indirect |
| Weight (kg): 6 |
| Weight (lbs): 13.2 |
| Screws: A4 stainless steel |
| Diffuser: Clear tempered glass |
| Fixture Finish: BLK / WHI / GRY / COR / ANT / BRZ |
| Fixture Material: Extruded Aluminum |
| |

ELECTRICAL

| Lamp Type: LED |
|---|
| Input Wattage (W): 20.65 |
| Total Output Wattage (W): 17.59 |
| Dimming: Non-Dimming / Phase Dimming (120vac Only) |
| Driver Included: Yes |
| Driver Location: Integrated |
| Driver Type: Constant Current - Universal |
| Driver Class: Class 2 |
| Input Voltage (V): 120 - 277 |
| Constant Current (MA): 350 |
| Upon Request: (Not included - see components [IP65 or higher enclosure to be supplied by others]) Remote: 0-10Vdc dimming |

LED

| Number of LEDs: 18 | |
|--|--|
| Color Temperature (°K): 3000 / 4000 | |
| Max. Delivered Lumen (lm): 1840 / 1910 | |
| Nominal Lumen (lm): 2520 / 2610 | |
| CRI: >80 CRI | |
| Lamp Life (hrs): 60000 | |
| OBTICAL | |

OPTICAL

Optic[°]: Double Emission Beam Angle: 2x9 / 2x44 / ELL-ELL / 9-44

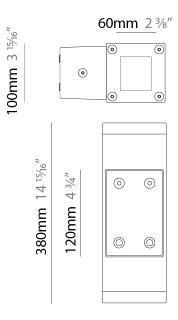
RATINGS AND CERTIFICATIONS

| Certified By: Certified for North American Standards |
|--|
| IP rating: IP65 |
| IK Rating: IK07 |
| Bug Rating: B1 U4 G0 |
| |

| DATE | | | |
|-----------|--|--|--|
| QUANTITY | | | |
| SPECIFIER | | | |
| TYPE | | | |
| PROJECT | | | |



225mm 8 1/8"



Zaneen Group Inc. © 2024, T 1800-388-3382, F 416-247-9319, www.zaneen.com

Available for International specifications by adding 'INT' at the end of the existing Model #. For assistance on 'custom' specifications, contact zteam@zaneen.com.

In a constant effort to supply the best product, we reserve the right to change specifications or materials without notice. The most recent specification sheets are found at zaneen.com

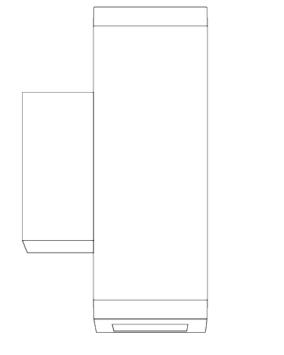
F

ZANEEN.

TETRA APPLIQUE SURFACE

E9W290-

| PROJECT | | | |
|-----------|--|--|--|
| ТҮРЕ | | | |
| SPECIFIER | | | |
| QUANTITY | | | |
| DATE | | | |
| | | | |





Zaneen Group Inc. © 2024, T 1800-388-3382, F 416-247-9319, www.zaneen.com

Available for International specifications by adding 'INT' at the end of the existing Model #. For assistance on 'custom' specifications, contact zteam@zaneen.com.



TETRA COLOR FINISH CHART

| PROJECT |
|-----------|
| ТҮРЕ |
| SPECIFIER |
| QUANTITY |
| DATE |
| |

Fixture Finish



Digital: Not all screens are calibrated the same, and therefore, colors will appear differently between screens. Physical: When texture is involved, there will be variations in color, character and tone within a product series and between product families.

Е

Available for International specifications by adding 'INT' at the end of the existing Model #. For assistance on 'custom' specifications, contact zteam@zaneen.com. In a constant effort to supply the best product, we reserve the right to change specifications or materials without notice. The most recent specification sheets are found at zaneen.com

ZANEEN.

TETRA

PROJECT

TYPE

SPECIFIER

QUANTITY DATE

LEGEND

| | | | | _ | |
|---------------|--|---------|--|---------------|--|
| _↓_ | floor-mounted | ¥ | pivotable | \circledast | special LED (upon request) RGB, RGBW, tunable, gold+, meat+, art+, fashion+ |
| | wall and ceiling: recessed and surface mounted | U | rotating | 0 | warm dim / natural dimming LED |
| Î | ceiling-mounted and wall-mounted | Œ | illuminate tilted | Ø | rechargeable battery powered |
| \rightarrow | wall-mounted | T | color of suspension cable | - | fixture with natural vivid LED (upon request) |
| Y | omni-directional light distribution | ÷ | length of suspension cable | CRI | color rendering index |
| | direct light distribution | Δ | reflector degree selection | °K | color temperature |
| | direct/indirect light distribution | s s | super spot | LM | lumen (luminous flux) |
| Y | indirect light distribution | ¥. | lens | € | efficacy (lumens per watt) |
| | asymmetric light distribution | Ð | lens pack | UGR | Unified Glare Rating (UGR) range from 5-40 |
| Ă | aura light distribution | 0 | shine ring | €¢∘ | marine grade (AISI 316 stainless steel) |
| R | round wall or ceiling cut-out | \odot | integrated shine ring with diffuser | | walk on |
| 5 | square wall or ceiling cut-out | Ċ | free individual colors 01-29 | ۲ | drive on |
| d d | the supplied jig specifies the cutout dimensions | Ċ | individual colors: 00 (free of charge), 01-25 (extra charge) | B sc | Dark Sky Compliance |
| (++) M++ | minimum distance (meters) lamp - object | ۲ | luminaire part to be colored (F1) | Ġ | Americans with Disabilities Act (less than 4" off the wall located between 27"-84" from floor) |
| £ | recessed depth | | luminaire part to be colored (F2) | 3 | lamp protected against explosion |
| ++ | ceiling thickness in mm | | luminaire part to be colored (F3) | | blown glass using traditional methods by master glass blower |
| | ceiling thickness selection | | luminaire part to be colored (F4) | (ه) | acoustic material |
| | dimmable DP (phase), DV (0-10V), DD (dali), DS (step-dim) | | luminaire part to be colored (F5) | | protection class l, protection insulation |
| <u>с</u> | included or excluded LED driver/transformer/ control gear | | color of 3-circuit adaptor | | protection class II, protection insulation |
| Ъ | separately switchable | \odot | indirect diffuser | | ETL Certified to UL and CSA Standards |
| シリ | sensor | D | direct diffuser | c (H) us | UL Certified to UL and CSA Standards |
| | remote control | \odot | ball-proof (upon request) | ۹. | CSA Certified to UL and CSA Standards |
| 2 | available upon request | U | accessory | 2 | Certified for North American Standards |

IP RATING

| IP20 | protected against ingress of solid bodies greater than 12.5mm (finger) |
|------|--|
| IP33 | protected against ingress of solid bodies greater than 2.5mm protected against sprays of water up to 60 degrees from the vertical (rain) |
| IP40 | protected against ingress of solid bodies greater than 1mm (wire) no protection against the ingress of moisture |
| IP43 | protected against ingress of solid bodies greater than 1mm (wire) protected against sprays of water up to 60 degrees from the vertical (rain) |
| IP44 | protected against ingress of solid bodies greater than 1mm (wire) protected against water splashed from all directions |
| IP54 | protected against limited ingress of dust (wet rooms/covered outdoor areas) protected against water splashed from all directions |
| IP65 | protected against ingress of dust protected against jets of water |
| IP66 | protected against ingress of dust protected against powerful jets of water or heavy seas |
| IP67 | protected against ingress of dust protected against immersion of water between 15cm - 1m for 30 minutes |
| IP68 | protected against ingress of dust protected against immersion of water under pressure for long periods |

IK RATING

| КО1 | protected against 0.14 joules impact (equivalent to 0.25kg mass dropped from 56mm above the surface) |
|------|---|
| IK02 | protected against 0.2 joules impact (equivalent to 0.25kg mass dropped from 80mm above the surface) |
| КОЗ | protected against 0.35 joules impact (equivalent to 0.25kg mass dropped from 140mm above the surface) |
| КО4 | protected against 0.5 joules impact (equivalent to 0.25kg mass dropped from 200mm above the surface) |
| КО5 | protected against 0.7 joules impact (equivalent to 0.25kg mass dropped from 280mm above the surface) |
| КОб | protected against 1 joules impact (equivalent to 0.25kg mass dropped from 400mm above the surface) |
| IK07 | protected against 2 joules impact (equivalent to 0.5kg mass dropped from 400mm above the surface) |
| КОВ | protected against 5 joules impact (equivalent to 1.7kg mass dropped from 300mm above the surface) |
| 1609 | protected against 10 joules impact (equivalent to 5.0kg mass dropped from 200mm above the surface) |
| К10 | protected against 20 joules impact (equivalent to 5.0kg mass dropped from 400mm above the surface) |

June 1, 2024, 10:32 pm