# ZANEEN

# **TRIS POST**

#### E9B027-

base number

Temperature Options

1.To build a product code in our configurator select the specify button on the base model # product page

2. To build a manual product code on this datasheet choose from the options listed below in blue font and add the suffix to the base model #

#### **GENERAL**

Series: Tris Brand: Platek Division: Exterior Mounting Type: Post Mounting Location: Above Ground

Subcategory: Bollard PHYSICAL Shape: Cylinder Diameter (mm): 160 Diameter (in): 6 1/16 Height (mm): 900 Height (in): 35 1/16 Light Distribution: Omnidirectional Screws: A4 stainless steel Diffuser: Clear tempered glass Fixture Finish: BLK / WHI / GRY / COR / ANT / BRZ Fixture Material: Extruded Aluminum **ELECTRICAL** 

Lamp Type: LED Input Wattage (W): 21 Total Output Wattage (W): 17 Dimming: Non-Dimming / Phase Dimming (120vac Only) Driver Included: Yes Driver Location: Integrated Driver Type: Constant Current - Universal Driver Class: Class 2 Input Voltage (V): 120 - 277 Constant Current (MA): 500 Upon Request: [IP65 or higher enclosure to be supplied by others] Remote: 0-10Vdc dimming

Number of LEDs: 1

Color Temperature (°K): 3000 / 4000 Max. Delivered Lumen (lm): 2070 / 2150 Nominal Lumen (lm): 2600 / 2705 CRI: >80 CRI Lamp Life (hrs): 60000


#### OPTICAL

#### **RATINGS AND CERTIFICATIONS**

Certified By: Certified for North American Standards IP rating: IP66 IK Rating: IK10 Bug Rating: B1 U0 G1

PROJECT	
ТҮРЕ	
SPECIFIER	
QUANTITY	
DATE	



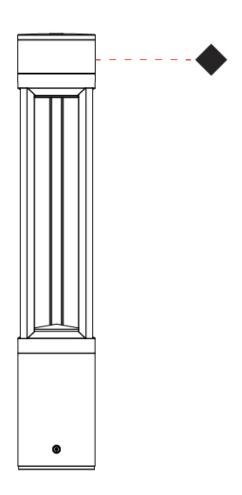






E9B027-

PROJECT
ТҮРЕ
SPECIFIER
QUANTITY
DATE





# ZANEEN

# **TRIS POST**

Temperature Options

1.To build a product code in our configurator select the specify button on the base model # product page

2. To build a manual product code on this datasheet choose from the options listed below in blue font and add the suffix to the base model #

#### GENERAL

Series: Tris Brand: Platek Division: Exterior Mounting Type: Post Mounting Location: Above Ground

Subcategory: Bollard PHYSICAL Shape: Cylinder Diameter (mm): 160 Diameter (in): 6 1/16 Height (mm): 1800 Height (in): 70 1/8 Light Distribution: Omnidirectional Screws: A4 stainless steel Diffuser: Clear tempered glass Fixture Finish: BLK / WHI / GRY / COR / ANT / BRZ Fixture Material: Extruded Aluminum **ELECTRICAL** 

Lamp Type: LED Input Wattage (W): 30 Total Output Wattage (W): 26 Dimming: Non-Dimming / Phase Dimming (120vac Only) Driver Included: Yes Driver Location: Integrated Driver Type: Constant Current - Universal Driver Class: Class 2 Input Voltage (V): 120 - 277 Constant Current (MA): 1050 Upon Request: (Not included - see components [IP65 or higher enclosure to be supplied by others]) Remote: 0-10Vdc dimming

Number of LEDs: 1 Color Temperature (°K): 3000 / 4000 Max. Delivered Lumen (lm): 2880 / 2995 Nominal Lumen (lm): 3685 / 3830 CRI: >80 CRI Lamp Life (hrs): 60000

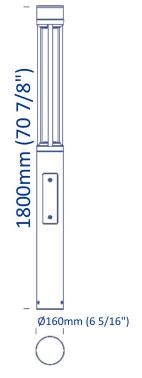
#### OPTICAL

#### **RATINGS AND CERTIFICATIONS**

Certified By: Certified for North American Standards IP rating: IP66 IK Rating: IK10 Bug Rating: B1 U0 G1

PROJECT		
ТҮРЕ		
SPECIFIER		
QUANTITY		
DATE		



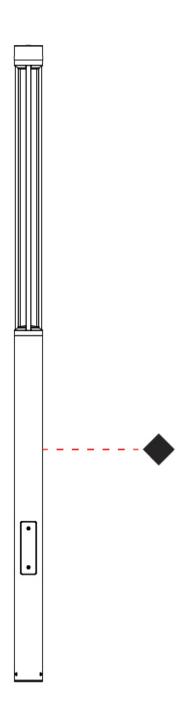






E9B028-

PROJECT	
TYPE	-
SPECIFIER	_
QUANTITY	-
DATE	-







E9B029-
---------

Color	Finish
Temperature	Options

1.To build a product code in our configurator select the specify button on the base model # product page

2. To build a manual product code on this datasheet choose from the options listed below in blue font and add the suffix to the base model #

### GENERAL

Series: Tris	
Brand: Platek	
Division: Exterior	
Mounting Type: Post	
Mounting Location: Above Ground	
Subcategory: Pedestrian	

Mounting Type: Post
Mounting Location: Above Ground
Subcategory: Pedestrian
PHYSICAL
Shape: Cylinder
Diameter (mm): 160
Diameter (in): 6 <sup>5</sup> / <sub>16</sub>
Height (mm): 3600
Height (in): 141 <sup>3</sup> / <sub>4</sub>
Light Distribution: Omnidirectional
Screws: A4 stainless steel
Diffuser: Clear tempered glass
Fixture Finish: BLK / WHI / GRY / COR / ANT / BRZ
Fixture Material: Extruded Aluminum
ELECTRICAL

Lamp Type: LED
Input Wattage (W): 45
Total Output Wattage (W): 41
Dimming: Non-Dimming / Phase Dimming (120vac Only)
Driver Included: Yes
Driver Location: Integrated
Driver Type: Constant Current - Universal
Driver Class: Class 2
Input Voltage (V): 120 - 277
Constant Current (MA): 1050
Upon Request: (Not included - see components [IP65 or higher

LED	
Number of LEDs: 1	
Color Temperature (°K): 3000 / 4000	
Max. Delivered Lumen (lm): 3820 / 3970	
Nominal Lumen (lm): 4900 / 5145	
CRI: >80 CRI	
Lamp Life (hrs): 60000	
OPTICAL	

enclosure to be supplied by others]) Remote: 0-10Vdc dimming

## **RATINGS AND CERTIFICATIONS**

Certified By: Certified for North American Standards
IP rating: IP66
IK Rating: IK10
Bug Rating: B2 U0 G1

PROJECT		
TYPE		
SPECIFIER		
QUANTITY		
DATE		

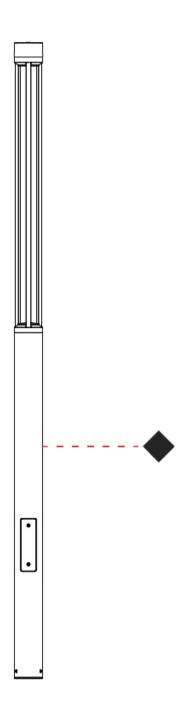






E9B029-

PROJECT	
TYPE	_
SPECIFIER	_
QUANTITY	_
DATE	_





# **ZANEEN**®

# **TRIS POST**

## E9B030-

base number

Color	Finish
Temperature	Options

 $1. To \ build\ a\ product\ code\ in\ our\ configurator\ select\ the\ specify\ button\ on\ the\ base\ model\ \#\ product\ page$ 

2. To build a manual product code on this datasheet choose from the options listed below in blue font and add the suffix to the base model #

#### GENERAL

Series: Tris	
Brand: Platek	
Division: Exterior	
Mounting Type: Post	
Mounting Location: Above Ground	
Subcategory: Pedestrian	

Mounting Location: Above Ground
Subcategory: Pedestrian
PHYSICAL
Shape: Cylinder
Diameter (mm): 160
Diameter (in): 6 <sup>5</sup> / <sub>16</sub>
Height (mm): 2600
Height (in): 102 3/8
Light Distribution: Omnidirectional
Screws: A4 stainless steel
Diffuser: Clear tempered glass
Fixture Finish: BLK / WHI / GRY / COR / ANT / BRZ
Fixture Material: Extruded Aluminum
ELECTRICAL

mp Type: LED	
out Wattage (W): 45	
tal Output Wattage (W): 41	
mming: Non-Dimming / Phase Dimming (120vac Only)	
iver Included: Yes	
iver Location: Integrated	
iver Type: Constant Current - Universal	
iver Class: Class 2	
out Voltage (V): 120 - 277	
nstant Current (MA): 1050	
oon Request: Remote: 0-10Vdc dimming	

## LED

LLD
Number of LEDs: 1
Color Temperature (°K): 3000 / 4000
Max. Delivered Lumen (lm): 3820 / 3970
Nominal Lumen (lm): 4900 / 5145
CRI: >80 CRI
Lamp Life (hrs): 60000
ORTICAL

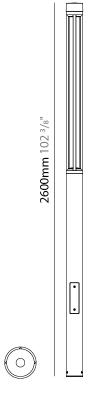
#### OPTICAL

### RATINGS AND CERTIFICATIONS

Certified By: Certified for North American Standards
IP rating: IP66
IK Rating: IK10
Bug Rating: B2 U0 G1

PROJECT	
ТҮРЕ	
SPECIFIER	
QUANTITY	
DATE	



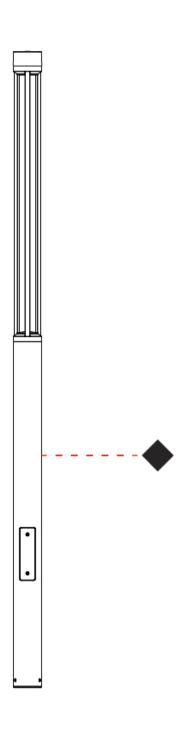






E9B030-

PROJECT	
YPE	
PECIFIER	
QUANTITY	
ATE	_








# **TRIS**

#### **Fixture Finish**













**Digital:** Not all screens are calibrated the same, and therefore, colors will appear differently between screens. **Physical:** When texture is involved, there will be variations in color, character and tone within a product series and between product families.





# **TRIS**

PROJECT			
TYPE			
SPECIFIER			
QUANTITY			
DATE			

# **LEGEND**

=	loor-mounted				
7 w	CALL THE CALL	¥	pivotable	⊛	special LED (upon request) RGB, RGBW, tunable, gold+, meat+, art+, fashion+
× 1	vall and ceiling: recessed and surface mounted	S	rotating	0	warm dim / natural dimming LED
↑ ce	eiling-mounted and wall-mounted	Œ	illuminate tilted	0	rechargeable battery powered
→  w	vall-mounted	I	color of suspension cable	THEO	fixture with natural vivid LED (upon request)
or	omni-directional light distribution	<b>←···</b>	length of suspension cable	CRI	color rendering index
di	lirect light distribution	D	reflector degree selection	(K)	color temperature
di	lirect/indirect light distribution	s s	super spot	( <u>A</u>	lumen (luminous flux)
in	ndirect light distribution	*	lens	<b>₹</b>	efficacy (lumens per watt)
as	symmetric light distribution	8	lens pack	UGR	Unified Glare Rating (UGR) range from 5-40
au	ura light distribution	0	shine ring	€	marine grade (AISI 316 stainless steel)
<b>₯</b> ro	ound wall or ceiling cut-out	$\odot$	integrated shine ring with diffuser	3	walk on
Sc	quare wall or ceiling cut-out		free individual colors 01-29	<b>②</b>	drive on
ද <b>ි</b> දු th	he supplied jig specifies the cutout dimensions	C	individual colors: 00 (free of charge), 01-25 (extra charge)	DSC	Dark Sky Compliance
d•₊+ m	ninimum distance (meters) lamp - object	<b>♦</b>	luminaire part to be colored (F1)	Ġ	Americans with Disabilities Act (less than 4" off the wall located between 27"-84" from floor)
<u></u> re	ecessed depth	lack	luminaire part to be colored (F2)		lamp protected against explosion
<b>‡</b> ce	eiling thickness in mm	•	luminaire part to be colored (F3)		blown glass using traditional methods by master glass blower
1 ce	eiling thickness selection		luminaire part to be colored (F4)		acoustic material
== (st	limmable DP (phase), DV (0-10V), DD (dali), DS step-dim)		luminaire part to be colored (F5)		protection class I, protection insulation
in cc	ncluded or excluded LED driver/transformer/ ontrol gear	•	color of 3-circuit adaptor		protection class II, protection insulation
රි se	eparately switchable	$\odot$	indirect diffuser	. <b>(11)</b>	ETL Certified to UL and CSA Standards
•் $y$ se	ensor	0	direct diffuser	շ <b>(</b> Մ) տ	UL Certified to UL and CSA Standards
[ re	emote control	0	ball-proof (upon request)	<b>(II</b> )	CSA Certified to UL and CSA Standards
<b>)</b> av	vailable upon request	9	accessory	$\mathbf{Z}$	Certified for North American Standards

## **IP RATING**

IP20	protected against ingress of solid bodies greater than 12.5mm (finger)				
IP33	protected against ingress of solid bodies greater than 2.5mm protected against sprays of water up to 60 degrees from the vertical (rain)				
IP40	protected against ingress of solid bodies greater than 1mm (wire) no protection against the ingress of moisture				
IP43	protected against ingress of solid bodies greater than 1mm (wire) protected against sprays of water up to 60 degrees from the vertical (rain)				
[P44]	protected against ingress of solid bodies greater than 1mm (wire) protected against water splashed from all directions				
IP54	protected against limited ingress of dust (wet rooms/covered outdoor areas) protected against water splashed from all directions				
IP65	protected against ingress of dust protected against jets of water				
IP66	protected against ingress of dust protected against powerful jets of water or heavy seas				
IP67	protected against ingress of dust protected against immersion of water between 15cm - 1m for 30 minutes				
IP68	protected against ingress of dust protected against immersion of water under pressure for long periods				

## **IK RATING**

100000	2819904000 PA-24598000 DEVENOUS PARTIES O	
IK02	protected against 0.2 joules impact (equivalent to 0.25kg mass dropped from 80mm above the surface)	
<b>ІКОЗ</b>	protected against 0.35 joules impact (equivalent to 0.25kg mass dropped from 140mm above the surface)	
IK04	protected against 0.5 joules impact (equivalent to 0.25kg mass dropped from 200mm above the surface)	
IK05	protected against 0.7 joules impact (equivalent to 0.25kg mass dropped from 280mm above the surface)	
1K06	protected against 1 joules impact (equivalent to 0.25kg mass dropped from 400mm above the surface)	
IK07	protected against 2 joules impact (equivalent to 0.5kg mass dropped from 400mm above the surface)	
IK08	protected against 5 joules impact (equivalent to 1.7kg mass dropped from 300mm above the surface)	
IK09	protected against 10 joules impact (equivalent to 5.0kg mass dropped from 200mm above the surface)	

protected against 20 joules impact (equivalent to 5.0kg mass dropped from 400mm above the surface)

protected against 0.14 joules impact (equivalent to 0.25kg mass dropped from 56mm above the surface)  $\,$