

# **TRIS POST**

# E9B029-

base number

| Color       | Finish  |
|-------------|---------|
| Temperature | Options |

 $1. To \ build\ a\ product\ code\ in\ our\ configurator\ select\ the\ specify\ button\ on\ the\ base\ model\ \#\ product\ page$ 

2. To build a manual product code on this datasheet choose from the options listed below in blue font and add the suffix to the base model #

#### GENERAL

| Series: Tris                    |  |
|---------------------------------|--|
| Brand: Platek                   |  |
| Division: Exterior              |  |
| Mounting Type: Post             |  |
| Mounting Location: Above Ground |  |
| Subcategory: Pedestrian         |  |

| Mounting Type: Post                               |  |
|---|--|
| Mounting Location: Above Ground                   |  |
| Subcategory: Pedestrian                           |  |
| PHYSICAL  |  |
| Shape: Cylinder                                   |  |
| Diameter (mm): 160                                |  |
| Diameter (in): 6 $\frac{5}{16}$                   |  |
| Height (mm): 3600                                 |  |
| Height (in): 141 <sup>3</sup> / <sub>4</sub>      |  |
| Light Distribution: Omnidirectional               |  |
| Screws: A4 stainless steel                        |  |
| Diffuser: Clear tempered glass                    |  |
| Fixture Finish: BLK / WHI / GRY / COR / ANT / BRZ |  |
| Fixture Material: Extruded Aluminum               |  |
| ELECTRICAL  |  |
| Lamp Type: LED                                    |  |

| Lamp Type: LED   |
|--|
| Input Wattage (W): 45  |
| Total Output Wattage (W): 41                                 |
| Dimming: Non-Dimming / Phase Dimming (120vac Only)           |
| Driver Included: Yes   |
| Driver Location: Integrated                                  |
| Driver Type: Constant Current - Universal                    |
| Driver Class: Class 2  |
| Input Voltage (V): 120 - 277                                 |
| Constant Current (MA): 1050                                  |
| Upon Request: (Not included - see components [IP65 or higher |

| LED                |                       |  |
|--------------------|-----------------------|--|
| Number of LEDs:    |                       |  |
| Color Temperatu    | e (°K): 3000 / 4000   |  |
| Max. Delivered Lu  | men (lm): 3820 / 3970 |  |
| Nominal Lumen (    | m): 4900 / 5145       |  |
| CRI: >80 CRI       |                       |  |
| Lamp Life (hrs): 6 | 000                   |  |

#### **RATINGS AND CERTIFICATIONS**

| Certified By: Certified for North American Standards |  |
|--|--|
| IP rating: IP66                                      |  |
| IK Rating: IK10                                      |  |
| Bug Rating: B2 U0 G1                                 |  |

| PROJECT   |  |
|-----------|--|
| ТҮРЕ      |  |
| SPECIFIER |  |
| QUANTITY  |  |
| DATE      |  |
|           |  |



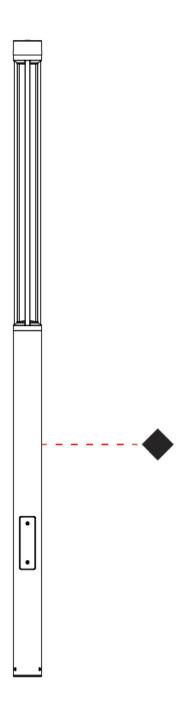




**TRIS POST** 

E9B029-

| PROJECT   |  |
|-----------|--|
| TYPE      |  |
| SPECIFIER |  |
| QUANTITY  |  |
| DATE      |  |





# ZANEEN

### **TRIS POST**

#### E9B030-

base number

| Color       | Finish  |
|-------------|---------|
| Temperature | Options |

1.To build a product code in our configurator select the specify button on the base model # product page

2. To build a manual product code on this datasheet choose from the options listed below in blue font and add the suffix to the base model #

#### GENERAL

Series: Tris Brand: Platek Division: Exterior Mounting Type: Post Mounting Location: Above Ground

Subcategory: Pedestrian PHYSICAL Shape: Cylinder Diameter (mm): 160 Diameter (in): 6 1/16 Height (mm): 2600 Height (in): 102 3/8 Light Distribution: Omnidirectional Screws: A4 stainless steel Diffuser: Clear tempered glass Fixture Finish: BLK / WHI / GRY / COR / ANT / BRZ Fixture Material: Extruded Aluminum

#### **ELECTRICAL**

Lamp Type: LED Input Wattage (W): 45 Total Output Wattage (W): 41 Dimming: Non-Dimming / Phase Dimming (120vac Only) Driver Included: Yes Driver Location: Integrated Driver Type: Constant Current - Universal Driver Class: Class 2 Input Voltage (V): 120 - 277 Constant Current (MA): 1050 Upon Request: Remote: 0-10Vdc dimming

## LED

Number of LEDs: 1 Color Temperature (°K): 3000 / 4000 Max. Delivered Lumen (lm): 3820 / 3970 Nominal Lumen (lm): 4900 / 5145 CRI: >80 CRI Lamp Life (hrs): 60000

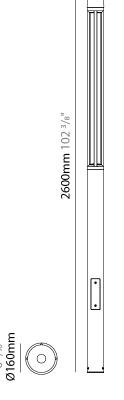
#### OPTICAL

### **RATINGS AND CERTIFICATIONS**

Certified By: Certified for North American Standards IP rating: IP66 IK Rating: IK10 Bug Rating: B2 U0 G1

| PROJECT   |  |
|-----------|--|
| ТҮРЕ      |  |
| SPECIFIER |  |
| QUANTITY  |  |
| DATE      |  |





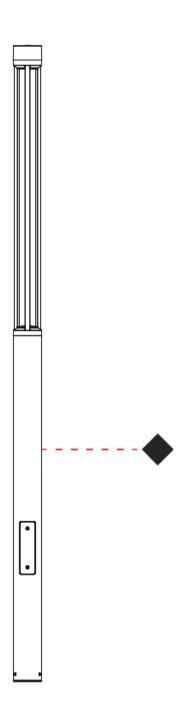




**TRIS POST** 

E9B030-

| PROJECT   |   |
|-----------|---|
| TYPE      | - |
| SPECIFIER | _ |
| QUANTITY  | - |
| DATE      | - |








# **TRIS**

#### **Fixture Finish**













**Digital:** Not all screens are calibrated the same, and therefore, colors will appear differently between screens. **Physical:** When texture is involved, there will be variations in color, character and tone within a product series and between product families.





# **TRIS**

# **LEGEND**

| $\downarrow$  | floor-mounted  | ¥        | pivotable  | *               | special LED (upon request) RGB, RGBW, tunable,<br>gold+, meat+, art+, fashion+                 |
|---------------|--|----------|--|-----------------|--|
| ラ             | wall and ceiling: recessed and surface mounted               | S        | rotating   | 0               | warm dim / natural dimming LED   |
| 1             | ceiling-mounted and wall-mounted                             | Œ        | illuminate tilted  | 0               | rechargeable battery powered   |
| $\rightarrow$ | wall-mounted   | I        | color of suspension cable                                    | ill<br>neo      | fixture with natural vivid LED (upon request)  |
| Y             | omni-directional light distribution                          | 1        | length of suspension cable                                   | CRI             | color rendering index  |
| Ä             | direct light distribution                                    |          | reflector degree selection                                   | (K)             | color temperature  |
| X             | direct/indirect light distribution                           | s s      | super spot   | (M)             | lumen (luminous flux)  |
| Y             | indirect light distribution                                  | *        | lens   | ₩               | efficacy (lumens per watt)   |
|               | asymmetric light distribution                                | 8        | lens pack  | UGR             | Unified Glare Rating (UGR) range from 5-40   |
| A             | aura light distribution                                      | 0        | shine ring   | *               | marine grade (AISI 316 stainless steel)  |
| R             | round wall or ceiling cut-out                                | 0        | integrated shine ring with diffuser                          | 30              | walk on  |
| Z)            | square wall or ceiling cut-out                               |          | free individual colors 01-29                                 | <b>②</b>        | drive on   |
| 4             | the supplied jig specifies the cutout dimensions             | ē        | individual colors: 00 (free of charge), 01-25 (extra charge) | DSC             | Dark Sky Compliance  |
| <b>G</b> +.→  | minimum distance (meters) lamp - object                      | <b>♦</b> | luminaire part to be colored (F1)                            | Ġ               | Americans with Disabilities Act (less than 4" off the wall located between 27"-84" from floor) |
| $\hat{\pm}$   | recessed depth   |          | luminaire part to be colored (F2)                            |                 | lamp protected against explosion   |
| <b></b>       | ceiling thickness in mm                                      |          | luminaire part to be colored (F3)                            |                 | blown glass using traditional methods by master glass blower                                   |
| 1             | ceiling thickness selection                                  |          | luminaire part to be colored (F4)                            | <b>(</b> )      | acoustic material  |
|               | dimmable DP (phase), DV (0-10V), DD (dali), DS (step-dim)    | •        | luminaire part to be colored (F5)                            |                 | protection class I, protection insulation  |
|               | included or excluded LED driver/transformer/<br>control gear | •        | color of 3-circuit adaptor                                   |                 | protection class II, protection insulation   |
| 8             | separately switchable  | $\odot$  | indirect diffuser  | . <b>(1)</b>    | ETL Certified to UL and CSA Standards  |
| <b>9</b>      | sensor   | O        | direct diffuser  | շ <b>(Մ</b> ) տ | UL Certified to UL and CSA Standards   |
|               | remote control   | 1        | ball-proof (upon request)                                    | <b>(1)</b>      | CSA Certified to UL and CSA Standards  |
| J             | available upon request                                       | 0        | accessory  | <b>Z</b> )      | Certified for North American Standards   |

## **IP RATING**

| IP20 | protected against ingress of solid bodies greater than 12.5mm (finger)  |
|------|---|
| IP33 | protected against ingress of solid bodies greater than 2.5mm protected against sprays of water up to 60 degrees from the vertical (rain)      |
| IP40 | protected against ingress of solid bodies greater than 1mm (wire) no protection against the ingress of moisture                               |
| IP43 | protected against ingress of solid bodies greater than 1mm (wire) protected against sprays of water up to 60 degrees from the vertical (rain) |
| IP44 | protected against ingress of solid bodies greater than 1mm (wire) protected against water splashed from all directions                        |
| IP54 | protected against limited ingress of dust (wet rooms/covered outdoor areas) protected against water splashed from all directions              |
| IP65 | protected against ingress of dust protected against jets of water   |
| IP66 | protected against ingress of dust<br>protected against powerful jets of water or heavy seas   |
| IP67 | protected against ingress of dust<br>protected against immersion of water between 15cm - 1m for 30 minutes                                    |
| IP68 | protected against ingress of dust protected against immersion of water under pressure for long periods  |

## **IK RATING**

above the surface)

| IK03 | protected against 0.35 joules impact (equivalent to 0.25kg mass dropped from 140mm above the surface) |
|------|---|
| IK04 | protected against 0.5 joules impact (equivalent to 0.25kg mass dropped from 200mm above the surface)  |
| IK05 | protected against 0.7 joules impact (equivalent to 0.25kg mass dropped from 280mm above the surface)  |
| IKO6 | protected against 1 joules impact (equivalent to 0.25kg mass dropped from 400mm above the surface)    |
| IK07 | protected against 2 joules impact (equivalent to 0.5kg mass dropped from 400mm above the surface)     |
| IKOB | protected against 5 joules impact (equivalent to 1.7kg mass dropped from 300mm above the surface)     |
| IK09 | protected against 10 joules impact (equivalent to 5.0kg mass dropped from 200mm above the surface)    |
| IK10 | protected against 20 joules impact (equivalent to 5.0kg mass dropped from 400mm above the surface) $$ |

protected against 0.14 joules impact (equivalent to 0.25kg mass dropped from 56mm

protected against 0.2 joules impact (equivalent to 0.25kg mass dropped from 80mm above the surface)  $\,$