

#### D94044-

base number

Finish Options

 $1. To \ build\ a\ product\ code\ in\ our\ configurator\ select\ the\ specify\ button\ on\ the\ base\ model\ \#\ product\ page$ 

2. To build a manual product code on this datasheet choose from the options listed below in blue font and add the suffix to the base model #

#### **GENERAL**

|          | <del></del>        |
|----------|--------------------|
| Series:  | ſwain              |
| Brand: I | Milan              |
| Division | : Design           |
| Mountin  | ng Type: Portable  |
| Mountin  | ng Location: Floor |
| Subcate  | egory: Ambient     |
|          |                    |

| Mounting Location: Floor              |
|---------------------------------------|
| Subcategory: Ambient                  |
| PHYSICAL                              |
| Shape: Cylinder                       |
| Diameter (mm): 250                    |
| Diameter (in): 9 13/16                |
| Height (mm): 1702                     |
| Height (in): 67                       |
| Light Distribution: Direct / Indirect |
| Diffuser: Polyester                   |
| Fixture Finish: MBQ / MKL             |
| Fixture Material: Aluminum            |
| Upon Request: Bolt Down               |
| ELECTRICAL                            |
|                                       |

| LLECTRICAL                       |
|----------------------------------|
| Number of Lamps: 1               |
| Lamp Type: LED Retrofit          |
| Bulb Included: Bulb Not Included |
| Max. Wattage Per Lamp (W): 12    |
| Lamp Base: E26                   |
| Input Voltage (V): 120           |
| Upon Request: 277Vac / GU24      |


#### LED

# OPTICAL

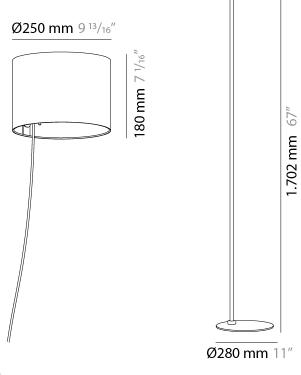
# RATINGS AND CERTIFICATIONS

Certified By: Certified for North American Standards

IP rating: IP20











D94044-

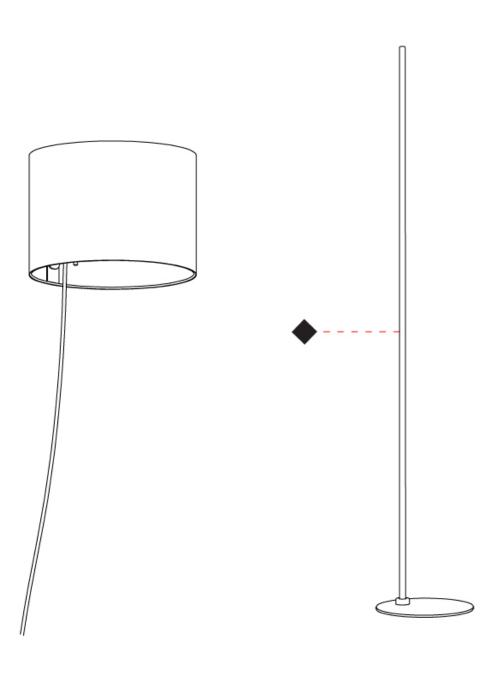
PROJECT

TYPE

SPECIFIER

QUANTITY

DATE







### D94045-

base number

Finish Options

1.To build a product code in our configurator select the specify button on the base model # product page

2. To build a manual product code on this datasheet choose from the options listed below in blue font and add the suffix to the base model #

#### GENERAL

| Series: Twain            |  |
|--------------------------|--|
| Brand: Milan             |  |
| Division: Design         |  |
| Mounting Type: Portable  |  |
| Mounting Location: Floor |  |
| Subcategory: Ambient     |  |

### PHYSICAL

| Shape: Cylinder                       |
|---------------------------------------|
| Diameter (mm): 250                    |
| Diameter (in): 9 13/16                |
| Height (mm): 1702                     |
| Height (in): 67                       |
| Light Distribution: Direct / Indirect |
| Diffuser: Polyester                   |
| Fixture Finish: MBQ / MKL             |
| Fixture Material: Aluminum            |
|                                       |

#### FI FCTRICAL

| ELECTRICAL                       |
|----------------------------------|
| Number of Lamps: 2               |
| Lamp Type: LED Retrofit          |
| Bulb Included: Bulb Not Included |
| Total Output Wattage (W): 24     |
| Max. Wattage Per Lamp (W): 12    |
| Lamp Base: E26                   |
| Input Voltage (V): 120           |
| Upon Request: 277Vac / GU24      |
|                                  |

#### LED

Upon Request: Bolt Down

# OPTICAL

### RATINGS AND CERTIFICATIONS

Certified By: Certified for North American Standards

IP rating: IP20

PROJECT

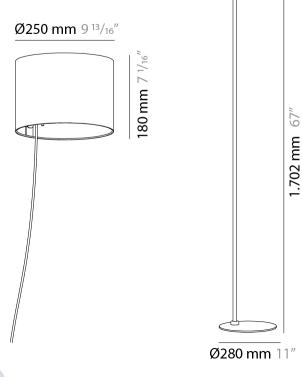
TYPE

SPECIFIER

QUANTITY

DATE



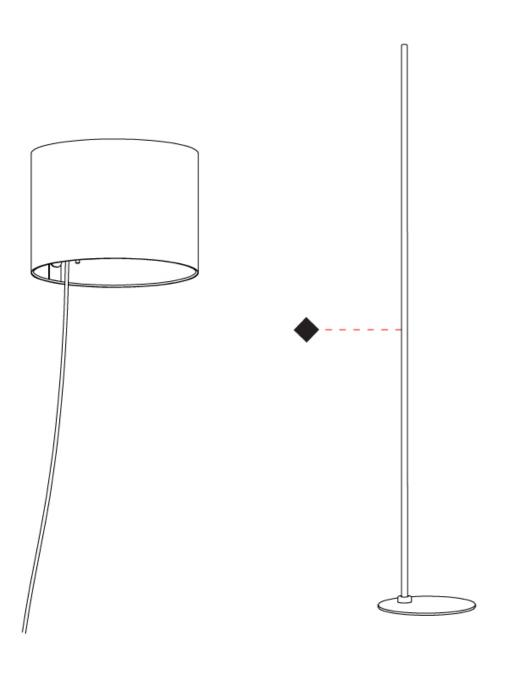






D94045-

| PROJECT   |  |
|-----------|--|
| ТҮРЕ      |  |
| SPECIFIER |  |
| QUANTITY  |  |
| DATE      |  |







# **TWAIN**

| PROJECT   |  |
|-----------|--|
| TYPE      |  |
| SPECIFIER |  |
| QUANTITY  |  |
| DATE      |  |

#### **Fixture Finish**





**Digital:** Not all screens are calibrated the same, and therefore, colors will appear differently between screens. **Physical:** When texture is involved, there will be variations in color, character and tone within a product series and between product families.





# **TWAIN**

| PROJECT   |
|-----------|
| TYPE      |
| SPECIFIER |
| QUANTITY  |
| DATE      |
|           |

# **LEGEND**

| $\downarrow$  | floor-mounted  | ¥        | pivotable  | *            | special LED (upon request) RGB, RGBW, tunable,<br>gold+, meat+, art+, fashion+                 |
|---------------|--|----------|--|--------------|--|
| ラ             | wall and ceiling: recessed and surface mounted               | S        | rotating   | 0            | warm dim / natural dimming LED   |
| 1             | ceiling-mounted and wall-mounted                             | Œ        | illuminate tilted  | 0            | rechargeable battery powered   |
| $\rightarrow$ | wall-mounted   | I        | color of suspension cable                                    | ill<br>neo   | fixture with natural vivid LED (upon request)  |
| Y             | omni-directional light distribution                          | 1        | length of suspension cable                                   | CRI          | color rendering index  |
| Ä             | direct light distribution                                    |          | reflector degree selection                                   | (K)          | color temperature  |
| X             | direct/indirect light distribution                           | s s      | super spot   | (M)          | lumen (luminous flux)  |
| M             | indirect light distribution                                  | *        | lens   | ₩)           | efficacy (lumens per watt)   |
|               | asymmetric light distribution                                | 8        | lens pack  | UGR          | Unified Glare Rating (UGR) range from 5-40   |
| X             | aura light distribution                                      | 0        | shine ring   | *            | marine grade (AISI 316 stainless steel)  |
| R             | round wall or ceiling cut-out                                | 0        | integrated shine ring with diffuser                          | 30           | walk on  |
| $\Box$        | square wall or ceiling cut-out                               | Ġ        | free individual colors 01-29                                 | <b>9</b>     | drive on   |
| 4             | the supplied jig specifies the cutout dimensions             | ē        | individual colors: 00 (free of charge), 01-25 (extra charge) | DSC          | Dark Sky Compliance  |
| <b>d+</b> .≯  | minimum distance (meters) lamp - object                      | <b>♦</b> | luminaire part to be colored (F1)                            | Ġ            | Americans with Disabilities Act (less than 4" off the wall located between 27"-84" from floor) |
| $\hat{\pm}$   | recessed depth   |          | luminaire part to be colored (F2)                            |              | lamp protected against explosion   |
| <u></u>       | ceiling thickness in mm                                      |          | luminaire part to be colored (F3)                            |              | blown glass using traditional methods by master glass blower                                   |
| 1             | ceiling thickness selection                                  |          | luminaire part to be colored (F4)                            | <b>(</b> )   | acoustic material  |
|               | dimmable DP (phase), DV (0-10V), DD (dali), DS (step-dim)    |          | luminaire part to be colored (F5)                            |              | protection class I, protection insulation  |
|               | included or excluded LED driver/transformer/<br>control gear | •        | color of 3-circuit adaptor                                   |              | protection class II, protection insulation   |
| み             | separately switchable  | $\odot$  | indirect diffuser  | . <b>(1)</b> | ETL Certified to UL and CSA Standards  |
| <b>9</b>      | sensor   | O        | direct diffuser  | .(H).        | UL Certified to UL and CSA Standards   |
|               | remote control   | 0        | ball-proof (upon request)                                    | <b>(B</b> )  | CSA Certified to UL and CSA Standards  |
| 9             | available upon request                                       | 0        | accessory  | <b>Z</b> )   | Certified for North American Standards   |

# **IP RATING**

| IP20 | protected against ingress of solid bodies greater than 12.5mm (finger)  |
|------|---|
| IP33 | protected against ingress of solid bodies greater than 2.5mm<br>protected against sprays of water up to 60 degrees from the vertical (rain)   |
| IP40 | protected against ingress of solid bodies greater than 1mm (wire) no protection against the ingress of moisture                               |
| IP43 | protected against ingress of solid bodies greater than 1mm (wire) protected against sprays of water up to 60 degrees from the vertical (rain) |
| IP44 | protected against ingress of solid bodies greater than 1mm (wire) protected against water splashed from all directions                        |
| IP54 | protected against limited ingress of dust (wet rooms/covered outdoor areas) protected against water splashed from all directions              |
| IP65 | protected against ingress of dust<br>protected against jets of water  |
| IP66 | protected against ingress of dust<br>protected against powerful jets of water or heavy seas   |
| IP67 | protected against ingress of dust<br>protected against immersion of water between 15cm - 1m for 30 minutes                                    |
| IP68 | protected against ingress of dust protected against immersion of water under pressure for long periods  |

# **IK RATING**

| 100000      | 281496400 28-24-24-384-38-3-24-24-3-2-24-3-3-2-4-3-3-3-3-3-3-3-3-                                     |
|-------------|---|
| IK02        | protected against 0.2 joules impact (equivalent to 0.25kg mass dropped from 80mm above the surface)   |
| <b>ІКОЗ</b> | protected against 0.35 joules impact (equivalent to 0.25kg mass dropped from 140mm above the surface) |
| IK04        | protected against 0.5 joules impact (equivalent to 0.25kg mass dropped from 200mm above the surface)  |
| IK05        | protected against 0.7 joules impact (equivalent to 0.25kg mass dropped from 280mm above the surface)  |
| 1K06        | protected against 1 joules impact (equivalent to 0.25kg mass dropped from 400mm above the surface)    |
| IK07        | protected against 2 joules impact (equivalent to 0.5kg mass dropped from 400mm above the surface)     |
| IK08        | protected against 5 joules impact (equivalent to 1.7kg mass dropped from 300mm above the surface)     |
| IK09)       | protected against 10 joules impact (equivalent to 5.0kg mass dropped from 200mm above the surface)    |

protected against 20 joules impact (equivalent to 5.0kg mass dropped from 400mm above the surface)

protected against 0.14 joules impact (equivalent to 0.25kg mass dropped from 56mm above the surface)