### **VARIO 60 SURFACE**

### E12F0000-

base number

Temperature Options

1.To build a product code in our configurator select the specify button on the base model # product page

2. To build a manual product code on this datasheet choose from the options listed below in blue font and add the suffix to the base model #

#### **GENERAL**

Series: Vario	
Subseries: Vario 60	
Brand: Unonovesette	
Division: Exterior	
Mounting Type: Surface	
Mounting Location: Above Ground	

Mounting Location: Above Ground
Subcategory: Flood
PHYSICAL
Shape: Cylinder

## Diameter (mm): 60

Haight	/mm 116	
Diame	ter (in): 2 ¾	
Diamic	ter (mm). 00	

ricigiic	(111111). 110
Height	(in): 4 <sup>9</sup> / <sub>16</sub>

Light Distribution: Adjustable / Direct

Weight (kg): 0.5 Weight (lbs): 1.102

Installation Requirement: Surface mounted / Spike / Tree strap

Diffuser: Extra clear tempered / Frosted glass 6mm

Fixture Finish: ABA / ANA / ASB

Fixture Material: Machined Anticorodal Aluminium

Cable Details: 350mm NS20N PCP 2x0.5 mm2

### **ELECTRICAL**

Lamp Type: LED
Input Wattage (W): 5.5
Total Output Wattage (W): 5
Dimming: Non-Dimming / Phase Dimming (120Vac only) / 0-10V Dimming
Driver Included: No
Driver Location: Remote
Driver Type: Constant Voltage - Universal
Driver Class: Class 2
Input Voltage (V): 120 - 277

### Output Voltage (V): 24 LED

Number	of I	FDc.	1

Color Temperature (°K): 2700 / 3000 / 4000

Max. Delivered Lumen (lm): 415 (3000K)

CRI: >90 CRI

Lamp Life (hrs): 100000

### OPTICAL


Optic°: 10 / 30 / 50 / 10x45 / 45x10

Beam Angle: Narrow / Medium / Wide / Elliptical

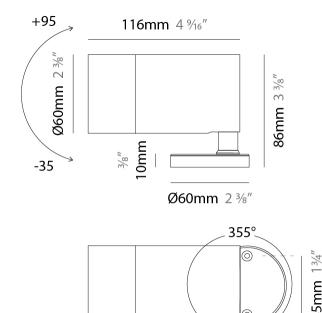
### **RATINGS AND CERTIFICATIONS**

Certified By: Certified for North American Standards

IP rating: IP66





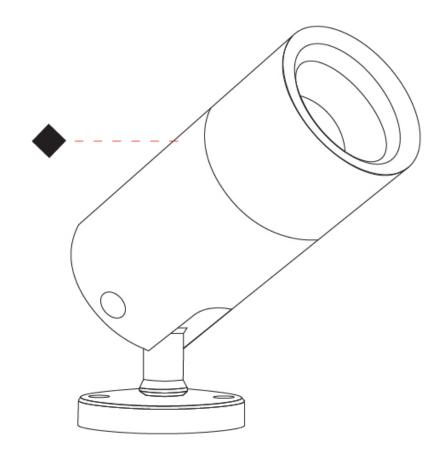






E12F0000-

PROJECT
TYPE
SPECIFIER
QUANTITY
DATE





### **VARIO 40 SURFACE**

### E12F0002-

base number

Temperature Options

1.To build a product code in our configurator select the specify button on the base model # product page

2. To build a manual product code on this datasheet choose from the options listed below in blue font and add the suffix to the base model #

#### **GENERAL**

Series: Vario Subseries: Vario 40 Brand: Unonovesette Division: Exterior Mounting Type: Surface Mounting Location: Above Ground

### **PHYSICAL**

Shape: Cylinder Diameter (mm): 44

Subcategory: Flood

Diameter (in): 1 1/4

Height (mm): 101 Height (in): 4

Light Distribution: Adjustable / Direct

Weight (kg): 0.27 Weight (lbs): 0.59

Installation Requirement: Surface mounted / Spike / Tree strap

Diffuser: Extra clear tempered / Frosted glass 3mm

Fixture Finish: ABA / ANA / ASB

Fixture Material: Anodized Aluminum 6026 / Machined Aged Brass

Cable Details: 350mm NS20N PCP 2x0.5 mm2

### **ELECTRICAL**

Lamp Type: LED Total Output Wattage (W): 2.6 Dimming: Non-Dimmable / 0-10V Dimming Driver Included: No Driver Location: Remote

Driver Type: Constant Voltage - Universal

Driver Class: Class 2 Input Voltage (V): 120 - 277

Output Voltage (V): 24

LED

Number of LEDs: 1

Color Temperature (°K): 2200 / 2700 / 3000 / 4000

Nominal Lumen (lm): 110 / 160 / 210 / 270

CRI: >90 CRI

Lamp Life (hrs): 100000

### OPTICAL

Optic°: 10 / 23 / 43 / 10x40 / 40x10


Beam Angle: Narrow / Medium / Wide / Elliptical

Adjustability: Rotational 355°

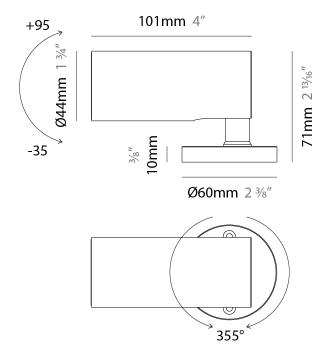
### **RATINGS AND CERTIFICATIONS**

Certified By: Certified for North American Standards

IP rating: IP66





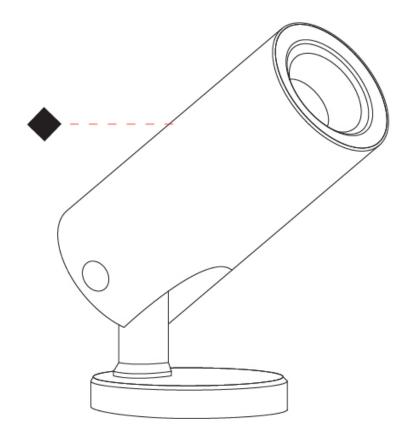






E12F0002-

PROJECT				
TYPE				
SPECIFIER	-			
QUANTITY				
DATE				





### **VARIO 40 SURFACE**

### E12F0003-

base number

Temperature Options

Options

1.To build a product code in our configurator select the specify button on the base model # product page

2. To build a manual product code on this datasheet choose from the options listed below in blue font and add the suffix to the base model #

#### **GENERAL**

Series: Vario	
Subseries: Vario 40	
Brand: Unonovesette	
Division: Exterior	
Mounting Type: Surface	
Mounting Location: Above Ground	

Mounting Location: Above Ground
Subcategory: Flood
PHYSICAL
Shape: Cylinder
Diameter (mm): 44
Diameter (in): 1 <sup>3</sup> / <sub>4</sub>
Height (mm): 101

Height (in): 4

Light Distribution: Adjustable / Direct

Weight (kg): 0.27 Weight (lbs): 0.59

Installation Requirement: Surface mounted / Spike / Tree strap

Diffuser: Extra clear tempered / Frosted glass 3mm

Fixture Finish: ABA / ANA / ASB

Fixture Material: Anodized Aluminum 6026 / Machined Aged Brass

Cable Details: 350mm NS20N PCP 2x0.5 mm2

### **ELECTRICAL**

Lamp Type: LED
Total Output Wattage (W): 3.6
Dimming: Non-Dimmable / 0-10V Dimming
Driver Included: No
Driver Location: Remote
Driver Type: Constant Voltage - Universal
Driver Class: Class 2
Input Voltage (V): 120 - 277
Output Voltage (V): 24

### LED

Number of LEDs: 1

Color Temperature (°K): 2200 / 2700 / 3000 / 4000

Nominal Lumen (lm): 173 / 233 / 283 / 343

CRI: >90 CRI

Lamp Life (hrs): 100000

### OPTICAL

Optic°: 10 / 23 / 43 / 10x40 / 40x10


Beam Angle: Narrow / Medium / Wide / Elliptical

Adjustability: Rotational 355°

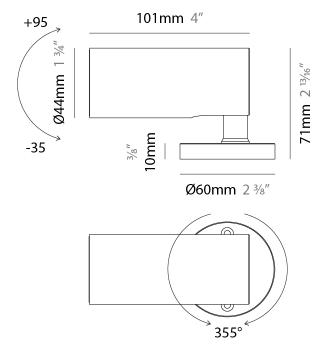
### **RATINGS AND CERTIFICATIONS**

Certified By: Certified for North American Standards

IP rating: IP66





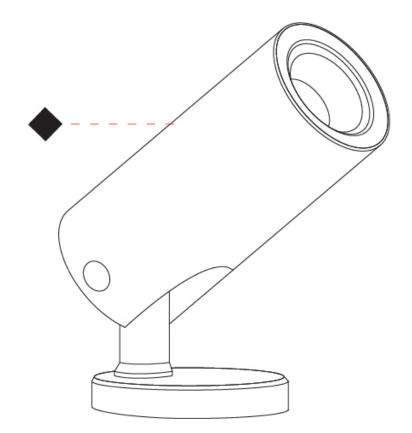






E12F0003-

ТҮРЕ	
SPECIFIER	
QUANTITY	
DATE	





### **VARIO 60 SURFACE**

### E12F0004-

base number

Temperature Options

Options

1.To build a product code in our configurator select the specify button on the base model # product page

2. To build a manual product code on this datasheet choose from the options listed below in blue font and add the suffix to the base model #

#### **GENERAL**

Series: Vario	
Subseries: Vario 60	
Brand: Unonovesette	
Division: Exterior	
Mounting Type: Surface	
Mounting Location: Above Ground	
Subcategory: Flood	

Light Distribution: Adjustable / Direct

Weight (kg): 0.5

Weight (lbs): 1.102

Installation Requirement: Surface mounted / Spike / Tree strap

Diffuser: Extra clear tempered / Frosted glass 6mm

Fixture Finish: ABA / ANA / ASB

Fixture Material: Machined Anticorodal Aluminium

Cable Details: 350mm NS20N PCP 2x0.5 mm2

ELECTRICAL
Lamp Type: LED
Input Wattage (W): 10.2
Total Output Wattage (W): 9
Dimming: Non-Dimmable / 0-10V Dimming
Driver Included: No
Driver Location: Remote
Driver Type: Constant Voltage - Universal
Driver Class: Class 2
Input Voltage (V): 120 - 277
Output Voltage (V): 24

### LED

Number of LEDs: 1

Color Temperature (°K): 2700 / 3000 / 4000

Max. Delivered Lumen (lm): 720 (3000K)

CRI: >90 CRI Lamp Life (hrs): 100000

### **OPTICAL**

Optic°: 10 / 30 / 50 / 10x45 / 45x10

Beam Angle: Narrow / Medium / Wide / Elliptical

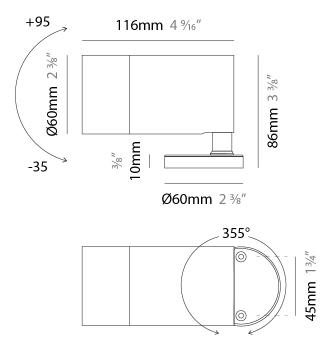
### **RATINGS AND CERTIFICATIONS**

Certified By: Certified for North American Standards

IP rating: IP66





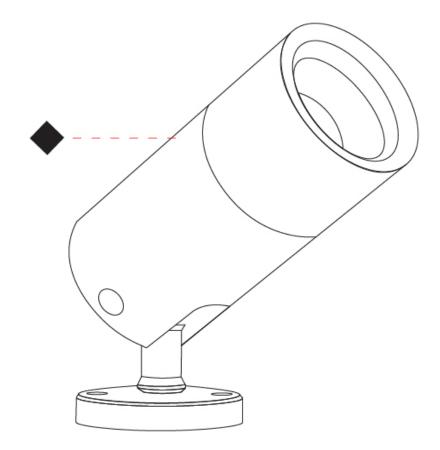






E12F0004-

PROJECT	
TYPE	
SPECIFIER	_
QUANTITY	
DATE	





### **VARIO 60 SURFACE**

### E12F0005-

base number

Temperature Options

1.To build a product code in our configurator select the specify button on the base model # product page

2. To build a manual product code on this datasheet choose from the options listed below in blue font and add the suffix to the base model #

#### **GENERAL**

Series: Vario	
Subseries: Vario 60	
Brand: Unonovesette	
Division: Exterior	
Mounting Type: Surface	
Mounting Location: Above Ground	

### PHYSICAL

Shape: Cylinder			
Diameter	(mm): 60		

Diameter (in): 2 3/8

Subcategory: Flood

Height (mm): 116 Height (in): 4 1/16

Light Distribution: Adjustable / Direct

Weight (kg): 0.5 Weight (lbs): 1.102

Installation Requirement: Surface mounted / Spike / Tree strap

Diffuser: Extra clear tempered / Frosted glass 6mm

Fixture Finish: ABA / ANA / ASB

Fixture Material: Machined Anticorodal Aluminium

Cable Details: 350mm NS20N PCP 2x0.5 mm2

### **ELECTRICAL**

Lamp Type: LED

Total Output Wattage (W): 11

Dimming: Non-Dimming / Phase Dimming (120Vac only) / 0-10V

Dimming

Driver Included: No

Driver Location: Remote

Driver Type: Constant Voltage - Universal

Driver Class: Class 2

Input Voltage (V): 120 - 277

Output Voltage (V): 24

Number of LEDs: 1

Color Temperature (°K): 2700 / 3000 / 4000

Max. Delivered Lumen (lm): 840 (3000K)

CRI: >90 CRI

Lamp Life (hrs): 100000

OPTICAL

Optic°: 10 / 30 / 50 / 10x45 / 45x10

Beam Angle: Narrow / Medium / Wide / Elliptical

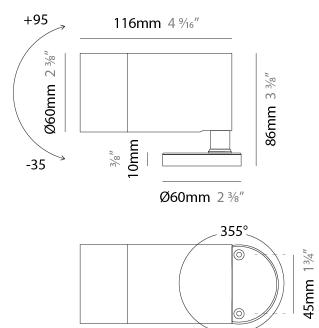
**RATINGS AND CERTIFICATIONS** 

Certified By: Certified for North American Standards

IP rating: IP66





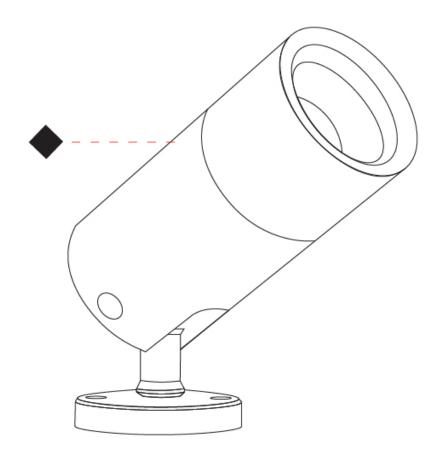






E12F0005-

PROJECT	
TYPE	_
SPECIFIER	_
QUANTITY	_
DATE	_





### **VARIO 60 SURFACE**

### E12F0006-

base number

Finish Options

Lens Options

1.To build a product code in our configurator select the specify button on the base model # product page

2. To build a manual product code on this datasheet choose from the options listed below in blue font and add the suffix to the base model #

#### **GENERAL**

Series: Vario	
Subseries: Vario 60	
Brand: Unonovesette	
Division: Exterior	
Mounting Type: Surface	
Mounting Location: Above Ground	

## **ELECTRICAL**Lamp Type: LED

Total Output Wattage (W): 12

Dimming: Phase Dimming (120Vac Only)
Driver Included: No
Driver Location: Remote
Driver Type: Constant Current - Universal
Driver Class: Class 2
Input Voltage (V): 120 - 277
Constant Current (MA): 350
LED
<b>LED</b> Number of LEDs: 1
<del></del>
Number of LEDs: 1
Number of LEDs: 1 Color Temperature (°K): 1800-3000 - Dim to Warm
Number of LEDs: 1 Color Temperature (°K): 1800-3000 - Dim to Warm Max. Delivered Lumen (lm): 824 to 22
Number of LEDs: 1 Color Temperature (°K): 1800-3000 - Dim to Warm Max. Delivered Lumen (lm): 824 to 22 CRI: >90 CRI

### OPTICAL

Optic°: 20 / 40

Adjustability: Rotational 355°

### **RATINGS AND CERTIFICATIONS**

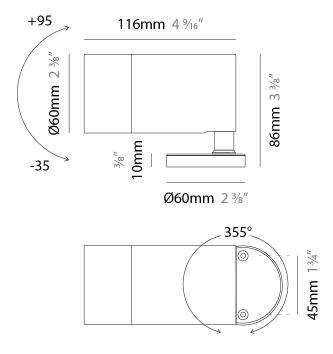
Certified By: Certified for North American Standards

IP rating: IP66

IK Rating: IK08












E12F0006-

PROJECT			
TYPE			
SPECIFIER			
QUANTITY			
DATE			





### **VARIO 60 SURFACE**

### E12F0007-

base number

Options

 $1. To \ build\ a\ product\ code\ in\ our\ configurator\ select\ the\ specify\ button\ on\ the\ base\ model\ \#\ product\ page$ 

2. To build a manual product code on this datasheet choose from the options listed below in blue font and add the suffix to the base model #

### GENERAL

Subcategory: Flood

Series: Vario	
Subseries: Vario 60	
Brand: Unonovesette	
Division: Exterior	
Mounting Type: Surface	
Mounting Location: Above Ground	

PHYSICAL	
Shape: Cylinder	
Diameter (mm): 60	
Diameter (in): 2 3/8	
Height (mm): 116	
Height (in): 4 <sup>9</sup> / <sub>16</sub>	
Light Distribution: Adjustable / Direct	
Weight (kg): 0.5	
Weight (lhs): 1 102	

Installation Requirement: Surface mounted / Spike / Tree strap

Diffuser: Extra clear tempered / Frosted glass 6mm

Fixture Finish: ABA / ANA / ASB

Fixture Material: Machined Anticorodal Aluminium

Cable Details: 350mm NS20N PCP 2x0.5 mm2

### **ELECTRICAL**

Lamp Type: LED
Input Wattage (W): 9
Dimming: DMX
Control Gear: DMX
Driver Included: No
Driver Location: Remote
Driver Type: Constant Current - Universal
Driver Class: Class 2
Input Voltage (V): 120 - 277
Constant Current (MA): 700
LED

Constant Current (M/V). 100
LED
Number of LEDs: 1
Color Temperature (°K): RGBW
CRI: >90 CRI
Lamp Life (hrs): 100000
Special LEDs offerings: RGBW
OPTICAL

Optic°: 35

Adjustability: Rotational 355°

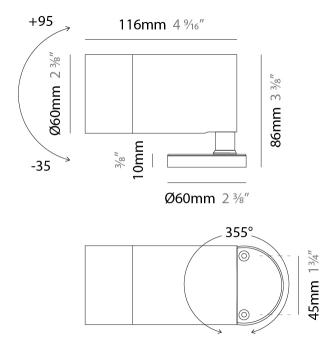
### **RATINGS AND CERTIFICATIONS**

Certified By: Certified for North American Standards

IP rating: IP66
IK Rating: IK08












E12F0007-

PROJECT	
TYPE	
SPECIFIER	
QUANTITY	
DATE	







### **VARIO 33 ZOOM SURFACE**

### E12F0010-

base number

Color Finish Temperature Options

1.To build a product code in our configurator select the specify button on the base model # product page

2. To build a manual product code on this datasheet choose from the options listed below in blue font and add the suffix to the base model #

#### **GENERAL**

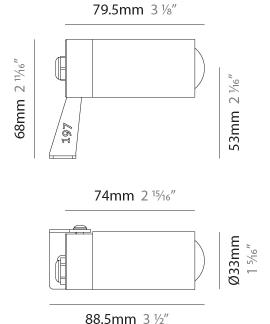
Series: Vario	
Subseries: Vario 33 Zoom	
Brand: Unonovesette	
Division: Exterior	
Mounting Type: Surface	
Mounting Location: Above Ground	

Mounting Education. Above Ground
Subcategory: Flood
PHYSICAL
Shape: Cylinder
Diameter (mm): 33
Diameter (in): $1\frac{5}{16}$
Length (mm): 88.5
Length (in): 3 ½
Height (mm): 68
Height (in): 2 11/16
Light Distribution: Adjustable / Direct
Weight (kg): 0.42
Weight (lbs): 0.93
Installation Requirement: Surface mounted / Spike
Diffuser: Extra clear tempered / Frosted glass 6mm
Fixture Finish: ABA / ANA / ASB
Fixture Material: Machined Anticorodal Aluminium

Cable Details: 350mm NS20N PCP 2x0.5 mm2  ELECTRICAL  Lamp Type: LED  nput Wattage (W): 2.8  Total Output Wattage (W): 2.2  Dimming: Non-Dimmable / 0-10V Dimming  Driver Included: No  Driver Location: Remote  Driver Type: Constant Voltage - 120Vac  Driver Class: Class 2  nput Voltage (V): 120  Dutput Voltage (V): 24  LED  Number of LEDs: 1  Color Temperature (*K): 2200 / 2700 / 3000 / 4000  Max. Delivered Lumen (lm): 140 (3000K)  CRI: >90 CRI  Lamp Life (hrs): 100000  DPTICAL  Dptic°: Zoom 6 - 52
Lamp Type: LED  nput Wattage (W): 2.8  Total Output Wattage (W): 2.2  Dimming: Non-Dimmable / 0-10V Dimming  Driver Included: No  Driver Location: Remote  Driver Type: Constant Voltage - 120Vac  Driver Class: Class 2  nput Voltage (V): 120  Dutput Voltage (V): 24  LED  Number of LEDs: 1  Color Temperature (*K): 2200 / 2700 / 3000 / 4000  Max. Delivered Lumen (lm): 140 (3000K)  CRI: >90 CRI  Lamp Life (hrs): 100000  DPTICAL  Dptic°: Zoom 6 - 52
nput Wattage (W): 2.8  Total Output Wattage (W): 2.2  Dimming: Non-Dimmable / 0-10V Dimming  Driver Included: No  Driver Location: Remote  Driver Type: Constant Voltage - 120Vac  Driver Class: Class 2  Input Voltage (V): 120  Dutput Voltage (V): 24  LED  Number of LEDs: 1  Color Temperature (°K): 2200 / 2700 / 3000 / 4000  Max. Delivered Lumen (lm): 140 (3000K)  CRI: >90 CRI  Lamp Life (hrs): 100000  DPTICAL  Dutice: Zoom 6 - 52
Total Output Wattage (W): 2.2 Dimming: Non-Dimmable / 0-10V Dimming Driver Included: No Driver Location: Remote Driver Type: Constant Voltage - 120Vac Driver Class: Class 2 Input Voltage (V): 120 Dutput Voltage (V): 24  LED Number of LEDs: 1 Color Temperature (°K): 2200 / 2700 / 3000 / 4000 Max. Delivered Lumen (lm): 140 (3000K) CRI: >90 CRI Lamp Life (hrs): 100000  DPTICAL Dptic°: Zoom 6 - 52
Dimming: Non-Dimmable / 0-10V Dimming Driver Included: No Driver Location: Remote Driver Type: Constant Voltage - 120Vac Driver Class: Class 2 Input Voltage (V): 120 Dutput Voltage (V): 24  LED Number of LEDs: 1 Color Temperature (°K): 2200 / 2700 / 3000 / 4000  Max. Delivered Lumen (Im): 140 (3000K)  CRI: >90 CRI Lamp Life (hrs): 100000  DPTICAL Dptic°: Zoom 6 - 52
Oriver Included: No Oriver Location: Remote Oriver Location: Remote Oriver Type: Constant Voltage - 120Vac Oriver Class: Class 2 Input Voltage (V): 120 Output Voltage (V): 24  LED Number of LEDs: 1 Color Temperature (°K): 2200 / 2700 / 3000 / 4000 Max. Delivered Lumen (lm): 140 (3000K) CRI: >90 CRI Lamp Life (hrs): 100000  DPTICAL Optic°: Zoom 6 - 52
Oriver Location: Remote Oriver Type: Constant Voltage - 120Vac Oriver Class: Class 2 Input Voltage (V): 120 Output Voltage (V): 24  LED Number of LEDs: 1 Color Temperature (°K): 2200 / 2700 / 3000 / 4000  Max. Delivered Lumen (Im): 140 (3000K) CRI: >90 CRI Lamp Life (hrs): 100000  DPTICAL Optic°: Zoom 6 - 52
Driver Type: Constant Voltage - 120Vac Driver Class: Class 2 nput Voltage (V): 120 Dutput Voltage (V): 24  LED Number of LEDs: 1 Color Temperature (°K): 2200 / 2700 / 3000 / 4000  Max. Delivered Lumen (Im): 140 (3000K) CRI: >90 CRI Lamp Life (hrs): 100000  DPTICAL Dptic°: Zoom 6 - 52
Driver Class: Class 2 Input Voltage (V): 120 Dutput Voltage (V): 24  LED Number of LEDs: 1 Color Temperature (°K): 2200 / 2700 / 3000 / 4000 Max. Delivered Lumen (lm): 140 (3000K) CRI: >90 CRI Lamp Life (hrs): 100000  DPTICAL Dptic°: Zoom 6 - 52
nput Voltage (V): 120  Dutput Voltage (V): 24  LED  Number of LEDs: 1  Color Temperature (°K): 2200 / 2700 / 3000 / 4000  Max. Delivered Lumen (Im): 140 (3000K)  CRI: >90 CRI  Lamp Life (hrs): 100000  DPTICAL  Dptic°: Zoom 6 - 52
Dutput Voltage (V): 24  LED  Number of LEDs: 1  Color Temperature (°K): 2200 / 2700 / 3000 / 4000  Max. Delivered Lumen (lm): 140 (3000K)  CRI: >90 CRI  Lamp Life (hrs): 100000  DPTICAL  Dptic°: Zoom 6 - 52
Number of LEDs: 1 Color Temperature (°K): 2200 / 2700 / 3000 / 4000  Max. Delivered Lumen (lm): 140 (3000K)  CRI: >90 CRI Lamp Life (hrs): 100000  DPTICAL Optic°: Zoom 6 - 52
Number of LEDs: 1 Color Temperature (°K): 2200 / 2700 / 3000 / 4000  Max. Delivered Lumen (lm): 140 (3000K)  CRI: >90 CRI Lamp Life (hrs): 100000  DPTICAL Optic°: Zoom 6 - 52
Color Temperature (°K): 2200 / 2700 / 3000 / 4000  Max. Delivered Lumen (lm): 140 (3000K)  CRI: >90 CRI  Lamp Life (hrs): 100000  DPTICAL  Optic°: Zoom 6 - 52
Max. Delivered Lumen (lm): 140 (3000K)  CRI: >90 CRI  Lamp Life (hrs): 100000  DPTICAL  Optic°: Zoom 6 - 52
CRI: >90 CRI Lamp Life (hrs): 100000 DPTICAL Optic°: Zoom 6 - 52
Lamp Life (hrs): 100000 DPTICAL Dptic°: Zoom 6 - 52
DPTICAL  Optic°: Zoom 6 - 52
Optic°: Zoom 6 - 52
Adjustability: Rotational 355°
RATINGS AND CERTIFICATIONS









Certified By: Certified for North American Standards

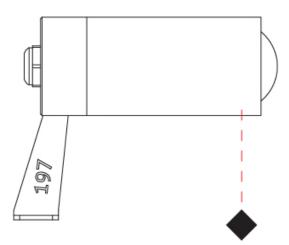
IP rating: IP66
IK Rating: IK08



## **VARIO 33 ZOOM SURFACE**

E12F0010-










### **VARIO**

PROJECT			
TYPE			
SPECIFIER			
QUANTITY			
DATE			

### **Fixture Finish**







**Digital:** Not all screens are calibrated the same, and therefore, colors will appear differently between screens. **Physical:** When texture is involved, there will be variations in color, character and tone within a product series and between product families.





### **VARIO**

PROJECT
TYPE
SPECIFIER
QUANTITY
DATE

## **LEGEND**

<u></u>	floor-mounted	¥	pivotable	*	special LED (upon request) RGB, RGBW, tunable, gold+, meat+, art+, fashion+
7	wall and ceiling: recessed and surface mounted	ى	rotating	0	warm dim / natural dimming LED
$\overline{\uparrow}$	ceiling-mounted and wall-mounted	Œ	illuminate tilted	0	rechargeable battery powered
$\rightarrow$	wall-mounted	I	color of suspension cable	THESE	fixture with natural vivid LED (upon request)
Y	omni-directional light distribution	<b>1</b>	length of suspension cable	CRI	color rendering index
	direct light distribution		reflector degree selection	(K)	color temperature
X	direct/indirect light distribution	s s	super spot	LM	lumen (luminous flux)
M	indirect light distribution	*	lens	₩	efficacy (lumens per watt)
	asymmetric light distribution	8	lens pack	UGR	Unified Glare Rating (UGR) range from 5-40
X	aura light distribution	0	shine ring	*	marine grade (AISI 316 stainless steel)
R	round wall or ceiling cut-out	0	integrated shine ring with diffuser	30	walk on
S	square wall or ceiling cut-out		free individual colors 01-29	<b>②</b>	drive on
4	the supplied jig specifies the cutout dimensions	Ē	individual colors: 00 (free of charge), 01-25 (extra charge)	DSC	Dark Sky Compliance
<b>G+</b> .≯D	minimum distance (meters) lamp - object	<b>♦</b>	luminaire part to be colored (F1)	Ġ	Americans with Disabilities Act (less than 4" off the wall located between 27"-84" from floor)
$\hat{\pm}$	recessed depth		luminaire part to be colored (F2)		lamp protected against explosion
<b></b>	ceiling thickness in mm		luminaire part to be colored (F3)		blown glass using traditional methods by master glass blower
1	ceiling thickness selection		luminaire part to be colored (F4)	<b>●</b> ®	acoustic material
	dimmable DP (phase), DV (0-10V), DD (dali), DS (step-dim)		luminaire part to be colored (F5)		protection class I, protection insulation
<b>₽</b>	included or excluded LED driver/transformer/ control gear	•	color of 3-circuit adaptor		protection class II, protection insulation
४	separately switchable	$\odot$	indirect diffuser	. <b>.</b>	ETL Certified to UL and CSA Standards
<b>•</b> <i>yy</i>	sensor	0	direct diffuser	c (Մ) սո	UL Certified to UL and CSA Standards
	remote control	(3)	ball-proof (upon request)	<b>®</b>	CSA Certified to UL and CSA Standards
9	available upon request	O	accessory	<b>Z</b>	Certified for North American Standards

### **IP RATING**

IP20	protected against ingress of solid bodies greater than 12.5mm (finger)
IP33	protected against ingress of solid bodies greater than 2.5mm protected against sprays of water up to 60 degrees from the vertical (rain)
IP40	protected against ingress of solid bodies greater than 1mm (wire) no protection against the ingress of moisture
IP43	protected against ingress of solid bodies greater than 1mm (wire) protected against sprays of water up to 60 degrees from the vertical (rain)
IP44	protected against ingress of solid bodies greater than 1mm (wire) protected against water splashed from all directions
IP54	protected against limited ingress of dust (wet rooms/covered outdoor areas) protected against water splashed from all directions
IP65	protected against ingress of dust protected against jets of water
IP66	protected against ingress of dust protected against powerful jets of water or heavy seas
IP67	protected against ingress of dust protected against immersion of water between 15cm - 1m for 30 minutes
IP68	protected against ingress of dust protected against immersion of water under pressure for long periods

### **IK RATING**

100000	288 (400 C) - 26 5 (100 C) - 26 5 (
IK02	protected against 0.2 joules impact (equivalent to 0.25kg mass dropped from 80mm above the surface)
ІКОЗ	protected against 0.35 joules impact (equivalent to 0.25kg mass dropped from 140mm above the surface)
IK04	protected against 0.5 joules impact (equivalent to 0.25kg mass dropped from 200mm above the surface)
IK05	protected against 0.7 joules impact (equivalent to 0.25kg mass dropped from 280mm above the surface)
IK06	protected against 1 joules impact (equivalent to 0.25kg mass dropped from 400mm above the surface)
IK07	protected against 2 joules impact (equivalent to 0.5kg mass dropped from 400mm above the surface) $$
IK08	protected against 5 joules impact (equivalent to 1.7kg mass dropped from 300mm above the surface)
IK09	protected against 10 joules impact (equivalent to 5.0kg mass dropped from 200mm above the surface)

protected against 20 joules impact (equivalent to 5.0kg mass dropped from 400mm above the surface)

protected against 0.14 joules impact (equivalent to 0.25kg mass dropped from 56mm above the surface)