# **ZANEEN**<sub>®</sub>

-

## **LED120 SURFACE**

### D73027-

| base number | Color       | Finish  |
|-------------|-------------|---------|
|             | Temperature | Options |

1. To build a product code in our configurator select the specify button on the base model # product page

2. To build a manual product code on this datasheet choose from the options listed below in blue font and add the suffix to the base model #

### GENERAL

| Series: Woodlin   |     |
|---|-----|
| Subseries: LED120   |     |
| Brand: Tunto  |     |
| Division: Design  |     |
| Mounting Type: Surface  |     |
| Mounting Location: Wall   |     |
| Subcategory: Sconce   |     |
| PHYSICAL  |     |
| Shape: Rectangle  |     |
| Length (mm): 200  |     |
| Length (in): 7 $\frac{7}{8}$  |     |
| Width (mm): 40  |     |
| Width (in): 1 <sup>9</sup> / <sub>16</sub>  |     |
| Height (mm): 120  |     |
| Height (in): 4 ¾  |     |
| Extension (mm): 40  |     |
| Extension (in): 1 <sup>9</sup> / <sub>16</sub>                                    |     |
| Light Distribution: Direct / Indirect   |     |
| Diffuser: Opal  |     |
| Fixture Finish: WAL / ASH / OAK / BLK / WHI                                       |     |
| Fixture Material: Wood  |     |
| ELECTRICAL  |     |
| Lamp Type: LED  |     |
| Input Wattage (W): 6  |     |
| Total Output Wattage (W): 4.5   |     |
| Dimming: Tri-Mode (Non-Dimming and Phase Dimming (120Vac on<br>and 0-10V Dimming) | ly) |
| Driver Included: Yes  |     |
| Driver Location: Remote   |     |
| Driver Type: Constant Current - Universal   |     |
| Driver Class: Class 2   |     |

| Driver | Class: | Cla |
|--------|--------|-----|
|        |        |     |

Housing: ENCP3 Input Voltage (V): 120 - 277

Constant Current (MA): 500

#### LED

### Color Temperature (°K): 2700 / 3000 / 4000

| Max. Delivered Lumen (lm): 300 |
|--------------------------------|
| CRI: >93 CRI                   |
| Lamp Life (hrs): 50000         |

### OPTICAL

### RATINGS AND CERTIFICATIONS

Certified By: Certified for North American Standards IP rating: IP20

-----

| PROJECT   |   |  |  |  |
|-----------|---|--|--|--|
| ТҮРЕ      |   |  |  |  |
| SPECIFIER |   |  |  |  |
| QUANTITY  |   |  |  |  |
| DATE      |   |  |  |  |
|           | - |  |  |  |



## 40mm 1 %16"









Page 1/8

Zaneen Group Inc. © 2024, T 1800-388-3382, F 416-247-9319, www.zaneen.com

Available for International specifications by adding 'INT' at the end of the existing Model #. For assistance on 'custom' specifications, contact zteam@zaneen.com.

In a constant effort to supply the best product, we reserve the right to change specifications or materials without notice. The most recent specification sheets are found at zaneen.com

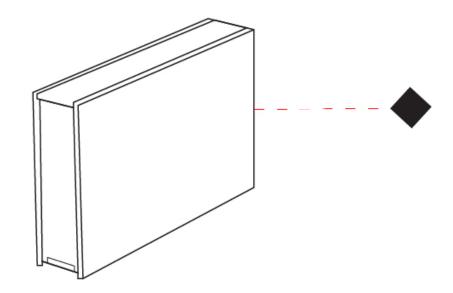


## **LED120 SURFACE**

D73027-

PROJECT

| ROJECT   |
|----------|
| YPE      |
| PECIFIER |
| DUANTITY |
| ATE      |
|          |



Zaneen Group Inc. © 2024, T 1800-388-3382, F 416-247-9319, www.zaneen.com

Available for International specifications by adding 'INT' at the end of the existing Model #. For assistance on 'custom' specifications, contact zteam@zaneen.com. In a constant effort to supply the best product, we reserve the right to change specifications or materials without notice. The most recent specification sheets are found at zaneen.com

 $\square$ 

# **ZANEEN**<sub>®</sub>

-

## **LED120 SURFACE**

### D73028-

| base number | Color       | Finish  |
|-------------|-------------|---------|
|             | Temperature | Options |

1. To build a product code in our configurator select the specify button on the base model # product page

2. To build a manual product code on this datasheet choose from the options listed below in blue font and add the suffix to the base model #

### GENERAL

| Series: Woodlin  |      |
|--|------|
| Subseries: LED120  |      |
| Brand: Tunto   |      |
| Division: Design   |      |
| Mounting Type: Surface                                   |      |
| Mounting Location: Wall                                  |      |
| Subcategory: Sconce                                      |      |
| PHYSICAL   |      |
| Shape: Rectangle   |      |
| Length (mm): 400   |      |
| Length (in): 15 <sup>3</sup> / <sub>4</sub>              |      |
| Width (mm): 40   |      |
| Width (in): 1 <sup>9</sup> / <sub>16</sub>               |      |
| Height (mm): 120   |      |
| Height (in): $4\frac{3}{4}$                              |      |
| Extension (mm): 40                                       |      |
| Extension (in): 1 <sup>9</sup> / <sub>16</sub>           |      |
| Light Distribution: Direct / Indirect                    |      |
| Diffuser: Opal   |      |
| Fixture Finish: WAL / ASH / OAK / BLK / WHI              |      |
| Fixture Material: Wood                                   |      |
| ELECTRICAL   |      |
| Lamp Type: LED   |      |
| Input Wattage (W): 16                                    |      |
| Total Output Wattage (W): 12.6                           |      |
| Dimming: Tri-Mode (Non-Dimming and Phase Dimming (120Vac | only |

| Dimming: Tri-Mode (Non-Dimming and Phase Dimming (120Vac only) and 0-10V Dimming) |
|---|
| Driver Included: Yes  |
| Driver Location: Remote   |
| Driver Type: Constant Current - Universal   |
| Driver Class: Class 2   |
| Housing: ENCP3  |
| Input Voltage (V): 120 - 277  |
| Constant Current (MA): 700  |
|   |

#### LED

### Color Temperature (°K): 2700 / 3000 / 4000

|                                | / |
|--------------------------------|---|
| Max. Delivered Lumen (lm): 800 |   |
| CRI: >93 CRI                   |   |
| Lamp Life (hrs): 50000         |   |

### OPTICAL

### RATINGS AND CERTIFICATIONS

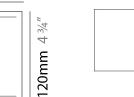
| Certified By: Certified for North American Standards |
|--|
| IP rating: IP20                                      |

| DATE      |  |  |
|-----------|--|--|
| QUANTITY  |  |  |
| SPECIFIER |  |  |
| TYPE      |  |  |
| PROJECT   |  |  |



## 40mm 1 %16"

400mm 15 3/4"







Available for International specifications by adding 'INT' at the end of the existing Model #. For assistance on 'custom' specifications, contact zteam@zaneen.com.

In a constant effort to supply the best product, we reserve the right to change specifications or materials without notice. The most recent specification sheets are found at zaneen.com

Page 3/8

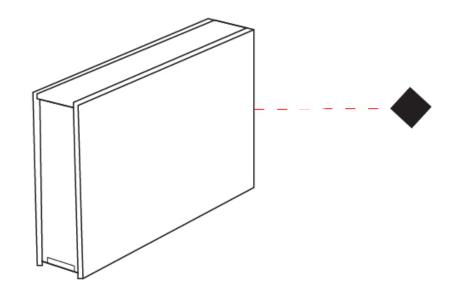


**LED120 SURFACE** 

D73028-

PROJECT

| PROJECT   |  |  |  |
|-----------|--|--|--|
| ТҮРЕ      |  |  |  |
| SPECIFIER |  |  |  |
| QUANTITY  |  |  |  |
| DATE      |  |  |  |
|           |  |  |  |



Zaneen Group Inc. © 2024, T 1800-388-3382, F 416-247-9319, www.zaneen.com

Available for International specifications by adding 'INT' at the end of the existing Model #. For assistance on 'custom' specifications, contact zteam@zaneen.com. In a constant effort to supply the best product, we reserve the right to change specifications or materials without notice. The most recent specification sheets are found at zaneen.com

 $\square$ 

# **ZANEEN**<sub>®</sub>

-

## **LED120 SURFACE**

### D73029-

| base number | Color       | Finish  |
|-------------|-------------|---------|
|             | Temperature | Options |

1. To build a product code in our configurator select the specify button on the base model # product page

2. To build a manual product code on this datasheet choose from the options listed below in blue font and add the suffix to the base model #

### GENERAL

| Series: Woodlin                                |
|--|
| Subseries: LED120                              |
| Brand: Tunto                                   |
| Division: Design                               |
| Mounting Type: Surface                         |
| Mounting Location: Wall                        |
| Subcategory: Sconce                            |
| PHYSICAL                                       |
| Shape: Rectangle                               |
| Length (mm): 700                               |
| Length (in): 27 <sup>9</sup> / <sub>16</sub>   |
| Width (mm): 40                                 |
| Width (in): 1 <sup>9</sup> / <sub>16</sub>     |
| Height (mm): 120                               |
| Height (in): $4\frac{3}{4}$                    |
| Extension (mm): 40                             |
| Extension (in): 1 <sup>9</sup> / <sub>16</sub> |
| Light Distribution: Direct / Indirect          |
| Diffuser: Opal                                 |
| Fixture Finish: WAL / ASH / OAK / BLK / WHI    |
| Fixture Material: Wood                         |
| ELECTRICAL                                     |
| Lamp Type: LED                                 |
| Input Wattage (W): 31                          |
|  |

| Input Wattage (W): 31   |
|---|
| Total Output Wattage (W): 25.3  |
| Dimming: Tri-Mode (Non-Dimming and Phase Dimming (120Vac only) and 0-10V Dimming) |
| Driver Included: Yes  |
| Driver Location: Remote   |
| Driver Type: Constant Current - Universal   |
| Driver Class: Class 2   |
| Housing: ENCP3  |
| Input Voltage (V): 120 - 277  |
| Constant Current (MA): 700  |
|   |

### LED

### Color Temperature (°K): 2700 / 3000 / 4000

| Max. Delivered Lumen (lm): 1500 |  |  |  |
|---------------------------------|--|--|--|
| CRI: >93 CRI                    |  |  |  |
| Lamp Life (hrs): 50000          |  |  |  |

### OPTICAL

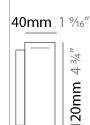
### RATINGS AND CERTIFICATIONS

| Certified By: Certified for North American Standards |  |
|--|--|
| IP rating: IP20                                      |  |

-----

| PROJECT   |  |  |  |
|-----------|--|--|--|
| TYPE      |  |  |  |
| SPECIFIER |  |  |  |
| QUANTITY  |  |  |  |
| DATE      |  |  |  |





700mm 27 %16"



Zaneen Group Inc. © 2024, T 1800-388-3382, F 416-247-9319, www.zaneen.com

Available for International specifications by adding 'INT' at the end of the existing Model #. For assistance on 'custom' specifications, contact zteam@zaneen.com.




## **LED120 SURFACE**

D73029-

PROJECT

| PROJECT   |  |  |  |
|-----------|--|--|--|
| ТҮРЕ      |  |  |  |
| SPECIFIER |  |  |  |
| QUANTITY  |  |  |  |
| DATE      |  |  |  |
|           |  |  |  |



Zaneen Group Inc. © 2024, T 1800-388-3382, F 416-247-9319, www.zaneen.com

Available for International specifications by adding 'INT' at the end of the existing Model #. For assistance on 'custom' specifications, contact zteam@zaneen.com. In a constant effort to supply the best product, we reserve the right to change specifications or materials without notice. The most recent specification sheets are found at zaneen.com Page 6/8





### WOODLIN COLOR FINISH CHART

PROJECT

| PROJECT   |  |  |  |
|-----------|--|--|--|
| TYPE      |  |  |  |
| SPECIFIER |  |  |  |
| QUANTITY  |  |  |  |
| DATE      |  |  |  |

### **Fixture Finish**





White - WHI

Digital: Not all screens are calibrated the same, and therefore, colors will appear differently between screens. Physical: When texture is involved, there will be variations in color, character and tone within a product series and between product families.

Wood is a living, organic material. Hence, the patterns and hues can very, and can change as the material ages. We are not responsible for any natural material transformation and development.

Available for International specifications by adding 'INT' at the end of the existing Model #. For assistance on 'custom' specifications, contact zteam@zaneen.com. In a constant effort to supply the best product, we reserve the right to change specifications or materials without notice. The most recent specification sheets are found at zaneen.com

## ZANEEN.

## WOODLIN

LEGEND

PROJECT

TYPE

SPECIFIER

QUANTITY DATE

#### special LED (upon request) RGB, RGBW, tunable, gold+, meat+, art+, fashion+ 1 floor-mounted Y pivotable $\circledast$ 1 0 wall and ceiling: recessed and surface mounted rotating warm dim / natural dimming LED Œ illuminate tilted Î ceiling-mounted and wall-mounted rechargeable battery powered Ø Ţ wall-mounted color of suspension cable fixture with natural vivid LED (upon request) -> 1 $\mathbb{Y}$ omni-directional light distribution 1 CRI length of suspension cable color rendering index Ä direct light distribution Δ reflector degree selection °K color temperature direct/indirect light distribution s s LM) super spot lumen (luminous flux) Å Y LM indirect light distribution lens efficacy (lumens per watt) asymmetric light distribution Q UGR Unified Glare Rating (UGR) range from 5-40 lens pack 0 ÷ marine grade (AISI 316 stainless steel) Ă aura light distribution shine ring 9 round wall or ceiling cut-out lacksquareintegrated shine ring with diffuser 1 walk on 5 square wall or ceiling cut-out ĥ free individual colors 01-29 . drive on individual colors: 00 (free of charge), 01-25 (extra d Ċ DSC the supplied jig specifies the cutout dimensions Dark Sky Compliance charge) Americans with Disabilities Act (less than 4" off the wall located between 27"-84" from floor) (++) M minimum distance (meters) lamp - object luminaire part to be colored (F1) Ġ • Î lamp protected against explosion recessed depth luminaire part to be colored (F2) blown glass using traditional methods by master € ceiling thickness in mm luminaire part to be colored (F3) A glass blower T ceiling thickness selection luminaire part to be colored (F4) 1) acoustic material dimmable DP (phase), DV (0-10V), DD (dali), DS (step-dim) luminaire part to be colored (F5) protection class I, protection insulation included or excluded LED driver/transformer/ control gear color of 3-circuit adaptor protection class II, protection insulation $\odot$ У indirect diffuser 1 separately switchable ETL Certified to UL and CSA Standards

### **IP RATING**

sensor

remote control

available upon request

2

0

2

| IP20 | protected against ingress of solid bodies greater than 12.5mm (finger)   |
|------|--|
| IP33 | protected against ingress of solid bodies greater than 2.5mm<br>protected against sprays of water up to 60 degrees from the vertical (rain)      |
| IP40 | protected against ingress of solid bodies greater than 1mm (wire)<br>no protection against the ingress of moisture                               |
| IP43 | protected against ingress of solid bodies greater than 1mm (wire)<br>protected against sprays of water up to 60 degrees from the vertical (rain) |
| IP44 | protected against ingress of solid bodies greater than 1mm (wire)<br>protected against water splashed from all directions                        |
| IP54 | protected against limited ingress of dust (wet rooms/covered outdoor areas)<br>protected against water splashed from all directions              |
| 1965 | protected against ingress of dust<br>protected against jets of water   |
| IP66 | protected against ingress of dust<br>protected against powerful jets of water or heavy seas  |
| IP67 | protected against ingress of dust<br>protected against immersion of water between 15cm - 1m for 30 minutes                                       |
| IP68 | protected against ingress of dust<br>protected against immersion of water under pressure for long periods  |

## **IK RATING**

6

SP

(Z)

| КО1  | protected against 0.14 joules impact (equivalent to 0.25kg mass dropped from 56mm above the surface)  |
|------|---|
| IK02 | protected against 0.2 joules impact (equivalent to 0.25kg mass dropped from 80mm above the surface)   |
| КОЗ  | protected against 0.35 joules impact (equivalent to 0.25kg mass dropped from 140mm above the surface) |
| IK04 | protected against 0.5 joules impact (equivalent to 0.25kg mass dropped from 200mm above the surface)  |
| КО5  | protected against 0.7 joules impact (equivalent to 0.25kg mass dropped from 280mm above the surface)  |
| КОб  | protected against 1 joules impact (equivalent to 0.25kg mass dropped from 400mm above the surface)    |
| IK07 | protected against 2 joules impact (equivalent to 0.5kg mass dropped from 400mm above the surface)     |
| КОВ  | protected against 5 joules impact (equivalent to 1.7kg mass dropped from 300mm above the surface)     |
| IK09 | protected against 10 joules impact (equivalent to 5.0kg mass dropped from 200mm above the surface)    |
| IK10 | protected against 20 joules impact (equivalent to 5.0kg mass dropped from 400mm above the surface)    |

UL Certified to UL and CSA Standards

CSA Certified to UL and CSA Standards

Certified for North American Standards

Zaneen Group Inc. © 2024, T 1800-388-3382, F 416-247-9319, www.zaneen.com

Available for International specifications by adding 'INT' at the end of the existing Model #. For assistance on 'custom' specifications, contact zteam@zaneen.com.

D

 $\odot$ 

U

direct diffuser

accessory

ball-proof (upon request)

In a constant effort to supply the best product, we reserve the right to change specifications or materials without notice. The most recent specification sheets are found at zaneen.com