\_

### **LED40 SUSPENSION**

#### D71003-

base number	Color	Finish
	Temperature	Options

1. To build a product code in our configurator select the specify button on the base model # product page

2. To build a manual product code on this datasheet choose from the options listed below in blue font and add the suffix to the base model #

#### GENERAL

GENERAL	
Series: Woodlin	
Subseries: LED40	
Brand: Tunto	
Division: Design	
Mounting Type: Suspension	
Mounting Location: Ceiling	
Subcategory: Profile	
PHYSICAL	
Shape: Rectangle	
Length (mm): 700	
Length (in): 27 <sup>9</sup> / <sub>16</sub>	
Width (mm): 400	
Width (in): 15 <sup>3</sup> / <sub>4</sub>	
Height (mm): 40	
Height (in): $1^{9}/_{16}$	
Max. Overall Height (mm): 2040	
Max. Overall Height (in): 80 $\frac{5}{16}$	
Light Distribution: Direct	
Diffuser: Opal	
Fixture Finish: WAL / ASH / OAK / BLK / WHI	
Fixture Material: Wood	
ELECTRICAL	
Lamp Type: LED	
Input Wattage (W): 16	
Total Output Wattage (W): 12.7	
Dimming: Tri-Mode (Non-Dimming and Phase Dimming (120Vac or and 0-10V Dimming)	ıly)
Driver Included: Yes	
Driver Location: Integrated	
Driver Type: Constant Current - Universal	
Driver Class Class 2	

Driver Class: Class 2

Driver Class. Class Z	
Input Voltage (V): 120 - 277	
Constant Current (MA): 700	

#### LED

Color Temperature (°K): 2700 / 3000 / 4000	
Max. Delivered Lumen (lm): 960	
CRI: >93 CRI	

Lamp Life (hrs): 50000

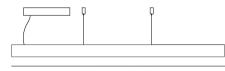
#### OPTICAL

#### RATINGS AND CERTIFICATIONS

Certified By: Certified for North American Standards	
IP rating: IP20	

PROJECT			
ТҮРЕ	 	 	
SPECIFIER	 	 	
QUANTITY	 	 	
DATE	 	 	





700mm 27 %16"

40mm 1 %16"



Available for International specifications by adding 'INT' at the end of the existing Model #. For assistance on 'custom' specifications, contact zteam@zaneen.com.

In a constant effort to supply the best product, we reserve the right to change specifications or materials without notice. The most recent specification sheets are found at zaneen.com

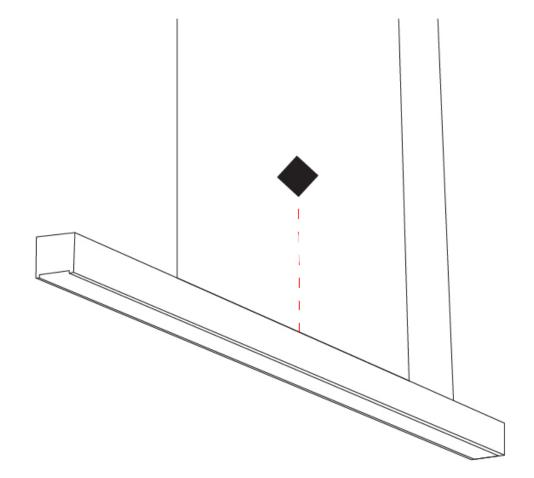
Page 1/72



**LED40 SUSPENSION** 

D71003-

PROJECT
ТҮРЕ
SPECIFIER
QUANTITY
DATE



Zaneen Group Inc. © 2024, T 1800-388-3382, F 416-247-9319, www.zaneen.com

\_

### **LED40 SUSPENSION**

#### D71004-

base number	Color	Finish
	Temperature	Options

1. To build a product code in our configurator select the specify button on the base model # product page

2. To build a manual product code on this datasheet choose from the options listed below in blue font and add the suffix to the base model #

#### GENERAL

Series: Woodlin
Subseries: LED40
Brand: Tunto
Division: Design
Mounting Type: Suspension
Mounting Location: Ceiling
Subcategory: Profile
PHYSICAL
Shape: Rectangle
Length (mm): 700
Length (in): 27 <sup>9</sup> / <sub>16</sub>
Width (mm): 400
Width (in): 15 <sup>3</sup> / <sub>4</sub>
Height (mm): 40
Height (in): 1 %_16
Max. Overall Height (mm): 2040
Max. Overall Height (in): 80 $\frac{5}{16}$
Light Distribution: Direct
Diffuser: Opal
Fixture Finish: WAL / ASH / OAK / BLK / WHI
Fixture Material: Wood
ELECTRICAL
Lamp Type: LED
Input Wattage (W): 23

Input Wattage (W): 23
Total Output Wattage (W): 19

Total Output Wallage (W): 19
Dimming: Tri-Mode (Non-Dimming and Phase Dimming (120Vac only) and 0-10V Dimming)
Driver Included: Yes
Driver Location: Integrated
Driver Type: Constant Current - Universal
Driver Class: Class 2
Input Voltage (V): 120 - 277
Constant Current (MA): 700
LED

#### LED

Color Temperature (°K): 3000	
Max. Delivered Lumen (lm): 1300	

CRI: >93 CRI

Lamp Life (hrs): 50000

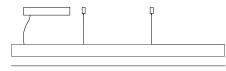
### OPTICAL

#### RATINGS AND CERTIFICATIONS

Certified By: Certified for North American Standards	
IP rating: IP20	

PROJECT			
TYPE			
SPECIFIER			
QUANTITY			
DATE			





700mm 27 %16"

40mm 1 %16"



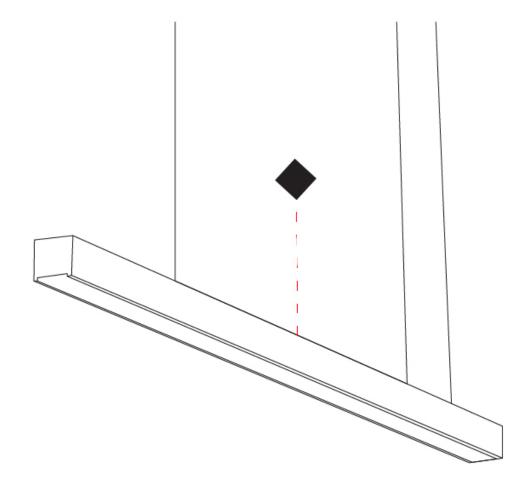
Zaneen Group Inc. © 2024, T 1800-388-3382, F 416-247-9319, www.zaneen.com



**LED40 SUSPENSION** 

D71004-

PROJECT			
ТҮРЕ			
SPECIFIER			_
QUANTITY			
DATE			



### **LED40 SUSPENSION**

#### D71005-

Finish base number Color Temperature Options

1. To build a product code in our configurator select the specify button on the base model # product page

2. To build a manual product code on this datasheet choose from the options listed below in blue font and add the suffix to the base model #

#### GENERAL

CENERALE	
Series: Woodlin	
Subseries: LED40	
Brand: Tunto	
Division: Design	
Mounting Type: Suspension	
Mounting Location: Ceiling	
Subcategory: Profile	
PHYSICAL	
Shape: Rectangle	
Length (mm): 1300	
Length (in): 51 $\frac{3}{16}$	
Width (mm): 400	
Width (in): 15 <sup>3</sup> / <sub>4</sub>	
Height (mm): 40	
Height (in): 1 <sup>9</sup> / <sub>16</sub>	
Max. Overall Height (mm): 2040	
Max. Overall Height (in): 80 $\frac{5}{16}$	
Light Distribution: Direct	
Diffuser: Opal	
Fixture Finish: WAL / ASH / OAK / BLK / WHI	
Fixture Material: Wood	
ELECTRICAL	
Lamp Type: LED	
Input Wattage (W): 30	
Total Output Wattage (W): 25.4	
Dimming: Tri-Mode (Non-Dimming and Phase Dimming (120Vac only and 0-10V Dimming)	/)
Driver Included: Yes	
Driver Location: Integrated	
Driver Type: Constant Current - Universal	
Driver Class: Class 2	

Constant Current (MA): 700	
Input Voltage (V): 120 - 277	
Driver Class: Class 2	
Driver Type. Constant Current - Oniversat	

Color Temperature (°K): 3000	
Max. Delivered Lumen (lm): 1550	
CRI: >93 CRI	

Lamp Life (hrs): 50000

#### OPTICAL

#### RATINGS AND CERTIFICATIONS

Certified By: Certified for North American Standards	
IP rating: IP20	

PROJECT
ТҮРЕ
SPECIFIER
QUANTITY
DATE





1300mm 51 3/16"

40mm 1 %16"



Zaneen Group Inc. © 2024, T 1800-388-3382, F 416-247-9319, www.zaneen.com

Available for International specifications by adding 'INT' at the end of the existing Model #. For assistance on 'custom' specifications, contact zteam@zaneen.com.

In a constant effort to supply the best product, we reserve the right to change specifications or materials without notice. The most recent specification sheets are found at zaneen.com

Page 5/72

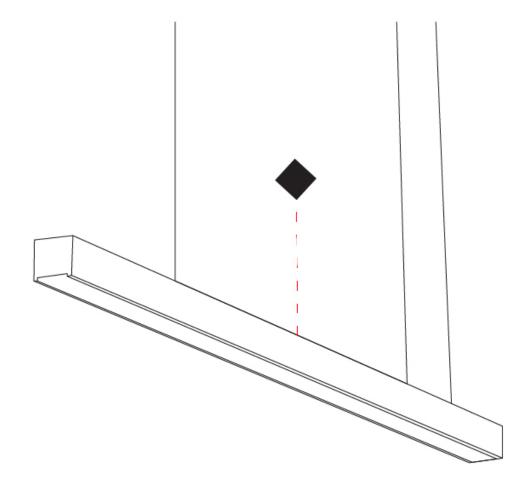


**LED40 SUSPENSION** 

D71005-

-----

PROJECT			
ТҮРЕ			
SPECIFIER			_
QUANTITY			
DATE			



### **LED40 SUSPENSION**

#### D71006-

Finish base number Color Temperature Options

1. To build a product code in our configurator select the specify button on the base model # product page

2. To build a manual product code on this datasheet choose from the options listed below in blue font and add the suffix to the base model #

#### GENERAL

Series: Woodlin
Subseries: LED40
Brand: Tunto
Division: Design
Mounting Type: Suspension
Mounting Location: Ceiling
Subcategory: Profile
PHYSICAL
Shape: Rectangle
Length (mm): 1600
Length (in): 63
Width (mm): 400
Width (in): 15 <sup>3</sup> / <sub>4</sub>
Height (mm): 40
Height (in): 1 <sup>9</sup> / <sub>16</sub>
Max. Overall Height (mm): 2040
Max. Overall Height (in): 80 $\frac{5}{16}$
Light Distribution: Direct
Diffuser: Opal
Fixture Finish: WAL / ASH / OAK / BLK / WHI
Fixture Material: Wood
ELECTRICAL
Lamp Type: LED
Input Wattage (W): 36

PROJECT			
TYPE			
SPECIFIER			
QUANTITY			
DATE			





### 1600mm 63"

Max. Delivered Lumen (lm): 2100 CRI: >93 CRI

- Lamp Life (hrs): 50000
- OPTICAL

### RATINGS AND CERTIFICATIONS

Certified By: Certified for North American Standards	
IP rating: IP20	

40mm 1 %16"



Zaneen Group Inc. © 2024, T 1800-388-3382, F 416-247-9319, www.zaneen.com

Available for International specifications by adding 'INT' at the end of the existing Model #. For assistance on 'custom' specifications, contact zteam@zaneen.com.

In a constant effort to supply the best product, we reserve the right to change specifications or materials without notice. The most recent specification sheets are found at zaneen.com

Page 7/72

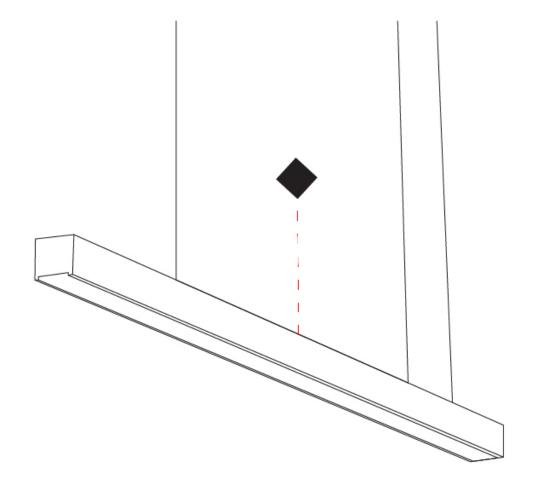


**LED40 SUSPENSION** 

D71006-

-----

PROJECT			
TYPE			
SPECIFIER			
QUANTITY			
DATE			



\_

### **LED28 SUSPENSION**

#### D71008-

base number	Color	Finish
	Temperature	Options

1. To build a product code in our configurator select the specify button on the base model # product page

2. To build a manual product code on this datasheet choose from the options listed below in blue font and add the suffix to the base model #

#### GENERAL

GENERAL	
Series: Woodlin	
Subseries: LED28	
Brand: Tunto	
Division: Design	
Mounting Type: Suspensio	n
Mounting Location: Ceiling	5
Subcategory: Profile	
PHYSICAL	
Shape: Rectangle	
Length (mm): 1000	
Length (in): 39 ¾	
Width (mm): 28	
Width (in): 1 ½	
Height (mm): 28	
Height (in): 1 ½	
Max. Overall Height (mm):	2028
Max. Overall Height (in): 79	) <sup>13</sup> / <sub>16</sub>
Light Distribution: Direct	
Diffuser: Opal	
Fixture Finish: WAL / ASH /	OAK / BLK / WHI
Fixture Material: Wood	
Cable Details: 2000mm / 78	3 3/4"
ELECTRICAL	
Lamp Type: LED	
Input Wattage (W): 21	
Total Output Wattage (W):	19
Dimming: Tri-Mode (Non-D and 0-10V Dimming)	Dimming and Phase Dimming (120Vac only)
Driver Included: Yes	
Driver Location: Integrated	1
Driver Type: Constant Curr	ent - Universal
Driver Class: Class 2	
Input Voltage (V): 120 - 277	
Constant Current (MA): 700	)

#### LED

Color Temperature (°K): 2700 / 3000 / 4000

Max. Delivered Lumen (lm): 1200	
CRI: >93 CRI	
Lamp Life (hrs): 50000	


#### OPTICAL

#### RATINGS AND CERTIFICATIONS

Certified By: Certified for North American Standards IP rating: IP20

PROJECT

т	YPE
S	PECIFIER
Q	UANTITY
D	АТЕ





1000mm 39 3/8"

28mm 1 1/8"



Zaneen Group Inc. © 2024, T 1800-388-3382, F 416-247-9319, www.zaneen.com

Available for International specifications by adding 'INT' at the end of the existing Model #. For assistance on 'custom' specifications, contact zteam@zaneen.com.

In a constant effort to supply the best product, we reserve the right to change specifications or materials without notice. The most recent specification sheets are found at zaneen.com

Page 9/72

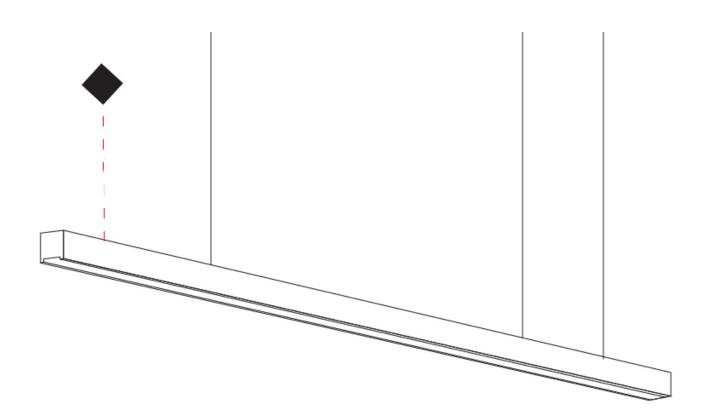


**LED28 SUSPENSION** 

D71008-

-----

ТҮРЕ			
SPECIFIER			
QUANTITY			
DATE			



 $\square$ 

Available for International specifications by adding 'INT' at the end of the existing Model #. For assistance on 'custom' specifications, contact zteam@zaneen.com. In a constant effort to supply the best product, we reserve the right to change specifications or materials without notice. The most recent specification sheets are found at zaneen.com

Page 10/72

### **LED28 SUSPENSION**

#### D71009-

Finish base number Color Temperature Options

1. To build a product code in our configurator select the specify button on the base model # product page

2. To build a manual product code on this datasheet choose from the options listed below in blue font and add the suffix to the base model #

#### GENERAL

Series: Woodlin	
Subseries: LED28	
Brand: Tunto	
Division: Design	
Mounting Type: Suspe	ension
Mounting Location: Co	eiling
Subcategory: Profile	
PHYSICAL	
Shape: Rectangle	
Length (mm): 1200	
Length (in): 47 ¼	
Width (mm): 28	
Width (in): $1\frac{1}{8}$	
Height (mm): 28	
Height (in): 1 ½	
Max. Overall Height (n	nm): 2028
Max. Overall Height (ii	n): 79 13 /16
Light Distribution: Dir	ect
Diffuser: Opal	
Fixture Finish: WAL / A	ASH / OAK / BLK / WHI
Fixture Material: Woo	d
Cable Details: 2000mr	n / 78 3/4"
ELECTRICAL	
Lamp Type: LED	
Input Wattage (W): 25	
Total Output Wattage	(W): 20.9
Dimming: Tri-Mode (N and 0-10V Dimming)	Ion-Dimming and Phase Dimming (120Vac only)
Driver Included: Yes	
Driver Location: Integ	rated
Driver Type: Constant	Current - Universal

Driver Type: Constant Current - Universal Driver Class: Class 2

Input Voltage (V): 120 - 277

Constant Current (MA): 700

#### LED

#### Color Temperature (°K): 2700 / 3000 / 4000

Max. Delivered Lumen (lm): 1300 Standard 3000K CRI: >93 CRI

Lamp Life (hrs): 50000

OPTICAL

#### **RATINGS AND CERTIFICATIONS**

Certified By: Certified for North American Standards IP rating: IP20

PROJECT

TROJECT	
ТҮРЕ	
SPECIFIER	
QUANTITY	
DATE	





1200mm 47 1/4"

28mm 1 1/8"



Zaneen Group Inc. © 2024, T 1800-388-3382, F 416-247-9319, www.zaneen.com

Available for International specifications by adding 'INT' at the end of the existing Model #. For assistance on 'custom' specifications, contact zteam@zaneen.com.

In a constant effort to supply the best product, we reserve the right to change specifications or materials without notice. The most recent specification sheets are found at zaneen.com

Page 11/72




**LED28 SUSPENSION** 

D71009-

-----

PROJECT			
TYPE			
SPECIFIER			
QUANTITY			
DATE			



 $\square$ 

Available for International specifications by adding 'INT' at the end of the existing Model #. For assistance on 'custom' specifications, contact zteam@zaneen.com. In a constant effort to supply the best product, we reserve the right to change specifications or materials without notice. The most recent specification sheets are found at zaneen.com

Page 12/72

### **LED60 SUSPENSION**

#### D71015-

base number Color Finish Temperature Options

1.To build a product code in our configurator select the specify button on the base model # product page

2. To build a manual product code on this datasheet choose from the options listed below in blue font and add the suffix to the base model #

#### GENERAL

Series: Woodlin	
Subseries: LED60	
Brand: Tunto	
Division: Design	
Mounting Type: Suspension	
Mounting Location: Ceiling	
Subcategory: Profile	
PHYSICAL	
Shape: Rectangle	
Length (mm): 700	
Length (in): 27 <sup>9</sup> / <sub>16</sub>	
Width (mm): 60	
Width (in): 2 <sup>3</sup> / <sub>8</sub>	
Height (mm): 60	
Height (in): $2\frac{3}{8}$	
Max. Overall Height (mm): 2060	
Max. Overall Height (in): 81 $\frac{1}{8}$	
Light Distribution: Direct	
Diffuser: Opal	
Fixture Finish: WAL / ASH / OAK / BLK / WHI	
Fixture Material: Wood	
Cable Details: 2000mm / 78 3/4"	
ELECTRICAL	
Lamp Type: LED	
Input Wattage (W): 29	
Total Output Wattage (W): 25.3	
Dimming: Tri-Mode (Non-Dimming and Phase Dimming (120Vac only) and 0-10V Dimming)	1
Driver Included: Yes	
Driver Location: Integrated	
Driver Type: Constant Current - Universal	
Driver Class: Class 2	
Input Voltage (V): 120 - 277	
Constant Current (MA): 700	

#### LED

Color Temperature (°K): 2700 / 3000 / 4000


Max. Delivered Lumen (lm): 2180 CRI: >93 CRI Lamp Life (hrs): 50000

#### OPTICAL

#### RATINGS AND CERTIFICATIONS

Certified By: Certified for North American Standards IP rating: IP20 PROJECT

FROJECT
ТҮРЕ
SPECIFIER
QUANTITY
DATE





700mm 27 %16"

60mm 2 3/8"



Available for International specifications by adding 'INT' at the end of the existing Model #. For assistance on 'custom' specifications, contact zteam@zaneen.com.

In a constant effort to supply the best product, we reserve the right to change specifications or materials without notice. The most recent specification sheets are found at zaneen.com

Page 13/72




**LED60 SUSPENSION** 

D71015-

-----

PROJECT			
ТҮРЕ			
SPECIFIER			_
QUANTITY			
DATE			



Available for International specifications by adding 'INT' at the end of the existing Model #. For assistance on 'custom' specifications, contact zteam@zaneen.com. In a constant effort to supply the best product, we reserve the right to change specifications or materials without notice. The most recent specification sheets are found at zaneen.com Page 14/72

### **LED60 SUSPENSION**

### D71016-

base number Color Finish Temperature Options

1.To build a product code in our configurator select the specify button on the base model # product page

2. To build a manual product code on this datasheet choose from the options listed below in blue font and add the suffix to the base model #

#### GENERAL

Series: Woodlin
Subseries: LED60
Brand: Tunto
Division: Design
Mounting Type: Suspension
Mounting Location: Ceiling
Subcategory: Profile
PHYSICAL
Shape: Rectangle
Length (mm): 1000
Length (in): 39 $\frac{3}{8}$
Width (mm): 60
Width (in): 2 <sup>3</sup> / <sub>8</sub>
Height (mm): 60
Height (in): 2 <sup>3</sup> / <sub>8</sub>
Max. Overall Height (mm): 2060
Max. Overall Height (in): $81\frac{1}{2}$
Light Distribution: Direct
Diffuser: Opal
Fixture Finish: WAL / ASH / OAK / BLK / WHI
Fixture Material: Wood
Cable Details: 2000mm / 78 3/4"
ELECTRICAL
Lamp Type: LED
Input Wattage (W): 43
Total Output Wattage (W): 38
Dimming: Tri-Mode (Non-Dimming and Phase Dimming (120Vac only) and 0-10V Dimming)
Driver Included: Yes
Driver Location: Integrated
Driver Type: Constant Current - Universal
Driver Class: Class 2
Input Voltage (V): 120 - 277
Constant Current (MA): 700

#### LED

#### Color Temperature (°K): 2700 / 3000 / 4000

Max. Delivered Lumen (lm): 3240	
CRI: >93 CRI	
Lamp Life (hrs): 50000	

#### OPTICAL

#### RATINGS AND CERTIFICATIONS

Certified By: Certified for North American Standards IP rating: IP20 PROJECT

TROJECT		
ТҮРЕ		
SPECIFIER		
QUANTITY		
DATE		





1000mm 39 3/8"

60mm 2 3/8"

Direct

D

Zaneen Group Inc. © 2024, T 1800-388-3382, F 416-247-9319, www.zaneen.com

Available for International specifications by adding 'INT' at the end of the existing Model #. For assistance on 'custom' specifications, contact zteam@zaneen.com.

In a constant effort to supply the best product, we reserve the right to change specifications or materials without notice. The most recent specification sheets are found at zaneen.com

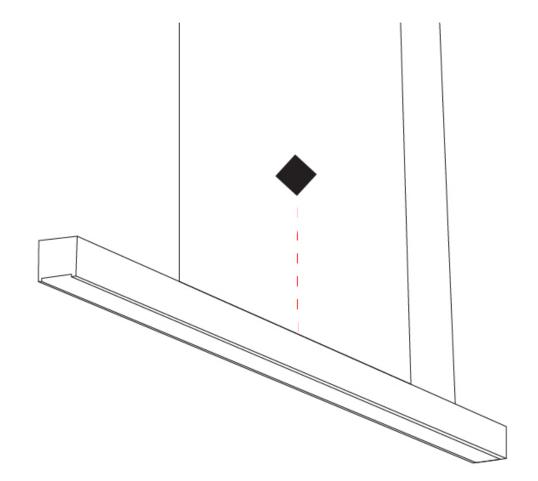


**LED60 SUSPENSION** 

D71016-

-----

PROJECT			
TYPE			
SPECIFIER			
QUANTITY			
DATE			



\_

## **LED60 SUSPENSION**

### D71017-

base number	Color	Finish
	Temperature	Options

1.To build a product code in our configurator select the specify button on the base model # product page

2. To build a manual product code on this datasheet choose from the options listed below in blue font and add the suffix to the base model #

#### GENERAL

Series: Woodlin
Subseries: LED60
Brand: Tunto
Division: Design
Mounting Type: Suspension
Mounting Location: Ceiling
Subcategory: Profile
PHYSICAL
Shape: Rectangle
Length (mm): 1300
Length (in): 51 <sup>3</sup> / <sub>16</sub>
Width (mm): 60
Width (in): 2 <sup>3</sup> / <sub>8</sub>
Height (mm): 60
Height (in): $2\frac{3}{8}$
Max. Overall Height (mm): 2060
Max. Overall Height (in): 81 $\frac{1}{2}$
Light Distribution: Direct
Diffuser: Opal
Fixture Finish: WAL / ASH / OAK / BLK / WHI
Fixture Material: Wood
Cable Details: 2000mm / 78 3/4"
ELECTRICAL
Lamp Type: LED
Input Wattage (W): 55
Total Output Wattage (W): 50.8
Dimming: Tri-Mode (Non-Dimming and Phase Dimming (120Vac only) and 0-10V Dimming)
Driver Included: Yes
Driver Location: Integrated
Driver Type: Constant Current - Universal
Driver Class: Class 2
Input Voltage (V): 120 - 277
Constant Current (MA): 700

#### LED

#### Color Temperature (°K): 2700 / 3000 / 4000

Max. Delivered Lumen (lm): 4380	
CRI: >93 CRI	
Lamp Life (hrs): 50000	

#### OPTICAL

#### RATINGS AND CERTIFICATIONS

Certified By: Certified for North American Standards	
IP rating: IP20	

PROJECT

ТҮРЕ	
SPECIFIER	
QUANTITY	
DATE	





1300mm 51 3/16"

60mm 2 3/8"



C

Zaneen Group Inc. © 2024, T 1800-388-3382, F 416-247-9319, www.zaneen.com

Available for International specifications by adding 'INT' at the end of the existing Model #. For assistance on 'custom' specifications, contact zteam@zaneen.com.

In a constant effort to supply the best product, we reserve the right to change specifications or materials without notice. The most recent specification sheets are found at zaneen.com

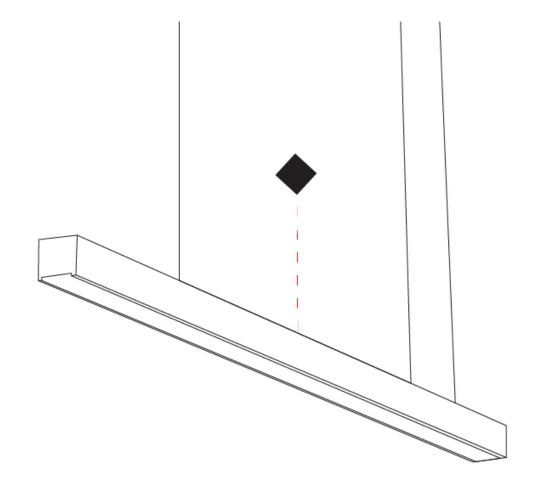


**LED60 SUSPENSION** 

D71017-

-----

PROJECT			
TYPE			
SPECIFIER			
QUANTITY			
DATE			



Available for International specifications by adding 'INT' at the end of the existing Model #. For assistance on 'custom' specifications, contact zteam@zaneen.com. In a constant effort to supply the best product, we reserve the right to change specifications or materials without notice. The most recent specification sheets are found at zaneen.com

October 20, 2024, 7:59 pm

Page 18/72

\_

## **LED60 SUSPENSION**

### D71018-

base number	Color	Finish	
	Temperature	Options	

1.To build a product code in our configurator select the specify button on the base model # product page

2. To build a manual product code on this datasheet choose from the options listed below in blue font and add the suffix to the base model #

#### GENERAL

Series: Woodlin	
Subseries: LED60	
Brand: Tunto	
Division: Design	
Mounting Type: Suspension	
Mounting Location: Ceiling	
Subcategory: Profile	
PHYSICAL	
Shape: Rectangle	
Length (mm): 1600	
Length (in): 63	
Width (mm): 60	
Width (in): 2 <sup>3</sup> / <sub>8</sub>	
Height (mm): 60	
Height (in): 2 ¾	
Max. Overall Height (mm): 2	060
Max. Overall Height (in): 81 <sup>1</sup> / <sub>2</sub>	/ 8
Light Distribution: Direct	
Diffuser: Opal	
Fixture Finish: WAL / ASH / C	AK / BLK / WHI
Fixture Material: Wood	
Cable Details: 2000mm / 78	3/4"
ELECTRICAL	
Lamp Type: LED	
Input Wattage (W): 70	
Total Output Wattage (W): 6	3
Dimming: Tri-Mode (Non-Din and 0-10V Dimming)	mming and Phase Dimming (120Vac only)
Driver Included: Yes	
Driver Location: Integrated	

Driver Location: Integrated
Driver Type: Constant Current - Universal
Driver Class: Class 2
Input Voltage (V): 120 - 277
Constant Current (MA): 700

#### LED

Color Temperature (°K): 2700 / 3000 / 4000

Max. Delivered Lumen (lm): 5450	
CRI: >93 CRI	
Lamp Life (hrs): 50000	

#### OPTICAL

#### RATINGS AND CERTIFICATIONS

Certified By: Certified for North American Standards IP rating: IP20 PROJECT

TROJECT		
ТҮРЕ		
SPECIFIER		
QUANTITY		
DATE		





1600mm 63"

60mm 2 3/8"



D

Zaneen Group Inc. © 2024, T 1800-388-3382, F 416-247-9319, www.zaneen.com

Available for International specifications by adding 'INT' at the end of the existing Model #. For assistance on 'custom' specifications, contact zteam@zaneen.com.

In a constant effort to supply the best product, we reserve the right to change specifications or materials without notice. The most recent specification sheets are found at zaneen.com

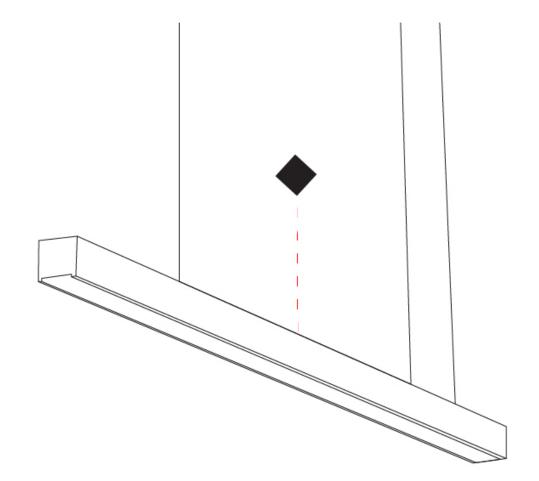


**LED60 SUSPENSION** 

D71018-

-----

PROJECT			
TYPE			
SPECIFIER			
QUANTITY			
DATE			



### **LED60 SUSPENSION**

#### D71019-

base number Color Finish Temperature Options

1.To build a product code in our configurator select the specify button on the base model # product page

2. To build a manual product code on this datasheet choose from the options listed below in blue font and add the suffix to the base model #

#### GENERAL

Subseries: LED60Brand: TuntoDivision: DesignMounting Type: SuspensionMounting Location: CeilingSubcategory: ProfilePHYSICALShape: RectangleLength (mm): 2000Length (in): 78 $\frac{3}{4}$ Width (mm): 60Width (in): 2 $\frac{3}{6}$ Height (mm): 60Height (in): 2 $\frac{3}{6}$ Max. Overall Height (mm): 2060Max. Overall Height (in): 81 $\frac{1}{6}$ Light Distribution: DirectDiffuser: OpalFixture Finish: WAL / ASH / OAK / BLK / WHIFixture Material: WoodCable Details: 2000mm / 78 $\frac{3}{4}^{"}$ ELECTRICALLamp Type: LEDInput Wattage (W): 90Total Output Wattage (W): 75.9Dimming: Tri-Mode (Non-Dimming and Phase Dimming (120Vac only)and 0-10V Dimming)
Division: DesignMounting Type: SuspensionMounting Location: CeilingSubcategory: ProfilePHYSICALShape: RectangleLength (mm): 2000Length (in): 78 $\frac{3}{4}$ Width (mm): 60Width (in): 2 $\frac{3}{6}$ Height (in): 2 $\frac{3}{6}$ Height (in): 2 $\frac{3}{8}$ Max. Overall Height (mm): 2060Max. Overall Height (in): 81 $\frac{1}{8}$ Light Distribution: DirectDiffuser: OpalFixture Finish: WAL / ASH / OAK / BLK / WHIFixture Material: WoodCable Details: 2000mm / 78 3/4"ELECTRICALLamp Type: LEDInput Wattage (W): 90Total Output Wattage (W): 75.9Dimming: Tri-Mode (Non-Dimming and Phase Dimming (120Vac only)
Mounting Type: SuspensionMounting Location: CeilingSubcategory: ProfilePHYSICALShape: RectangleLength (mm): 2000Length (in): 78 $\frac{3}{4}$ Width (mm): 60Width (in): 2 $\frac{3}{6}$ Height (mm): 60Height (in): 2 $\frac{3}{6}$ Max. Overall Height (mm): 2060Max. Overall Height (in): 81 $\frac{1}{6}$ Light Distribution: DirectDiffuser: OpalFixture Finish: WAL / ASH / OAK / BLK / WHIFixture Material: WoodCable Details: 2000mm / 78 3/4"ELECTRICALLamp Type: LEDInput Wattage (W): 90Total Output Wattage (W): 75.9Dimming: Tri-Mode (Non-Dimming and Phase Dimming (120Vac only)
Mounting Location: Ceiling         Subcategory: Profile         PHYSICAL         Shape: Rectangle         Length (mm): 2000         Length (in): 78 <sup>3</sup> / <sub>4</sub> Width (mm): 60         Width (in): 2 <sup>3</sup> / <sub>8</sub> Height (in): 2 <sup>3</sup> / <sub>8</sub> Max. Overall Height (mm): 2060         Max. Overall Height (in): 81 <sup>1</sup> / <sub>8</sub> Light Distribution: Direct         Diffuser: Opal         Fixture Finish: WAL / ASH / OAK / BLK / WHI         Fixture Material: Wood         Cable Details: 2000mm / 78 3/4"         ELECTRICAL         Lamp Type: LED         Input Wattage (W): 90         Total Output Wattage (W): 75.9         Dimming: Tri-Mode (Non-Dimming and Phase Dimming (120Vac only)
Subcategory: Profile         PHYSICAL         Shape: Rectangle         Length (im): 2000         Length (in): 78 <sup>3</sup> / <sub>4</sub> Width (mm): 60         Width (in): 2 <sup>3</sup> / <sub>8</sub> Height (in): 2 <sup>3</sup> / <sub>8</sub> Height (in): 2 <sup>3</sup> / <sub>8</sub> Max. Overall Height (mm): 2060         Max. Overall Height (in): 81 <sup>1</sup> / <sub>8</sub> Light Distribution: Direct         Diffuser: Opal         Fixture Finish: WAL / ASH / OAK / BLK / WHI         Fixture Material: Wood         Cable Details: 2000mm / 78 3/4"         ELECTRICAL         Lamp Type: LED         Input Wattage (W): 90         Total Output Wattage (W): 75.9         Dimming: Tri-Mode (Non-Dimming and Phase Dimming (120Vac only)
PHYSICAL         Shape: Rectangle         Length (mm): 2000         Length (in): 78 <sup>3</sup> / <sub>4</sub> Width (mm): 60         Width (in): 2 <sup>3</sup> / <sub>8</sub> Height (mm): 60         Height (in): 2 <sup>3</sup> / <sub>8</sub> Max. Overall Height (mm): 2060         Max. Overall Height (in): 81 <sup>1</sup> / <sub>8</sub> Light Distribution: Direct         Diffuser: Opal         Fixture Finish: WAL / ASH / OAK / BLK / WHI         Fixture Material: Wood         Cable Details: 2000mm / 78 3/4"         ELECTRICAL         Lamp Type: LED         Input Wattage (W): 90         Total Output Wattage (W): 75.9         Dimming: Tri-Mode (Non-Dimming and Phase Dimming (120Vac only)
Shape: Rectangle Length (mm): 2000 Length (in): 78 $\frac{3}{4}$ Width (mm): 60 Width (in): 2 $\frac{3}{6}$ Height (mm): 60 Height (in): 2 $\frac{3}{6}$ Max. Overall Height (mm): 2060 Max. Overall Height (in): 81 $\frac{3}{6}$ Light Distribution: Direct Diffuser: Opal Fixture Finish: WAL / ASH / OAK / BLK / WHI Fixture Material: Wood Cable Details: 2000mm / 78 3/4" <b>ELECTRICAL</b> Lamp Type: LED Input Wattage (W): 90 Total Output Wattage (W): 75.9 Dimming: Tri-Mode (Non-Dimming and Phase Dimming (120Vac only)
Length (mm): 2000Length (in): 78 $\frac{3}{4}$ Width (mm): 60Width (in): 2 $\frac{3}{8}$ Height (in): 2 $\frac{3}{8}$ Height (in): 2 $\frac{3}{8}$ Max. Overall Height (mm): 2060Max. Overall Height (in): 81 $\frac{3}{8}$ Light Distribution: DirectDiffuser: OpalFixture Finish: WAL / ASH / OAK / BLK / WHIFixture Material: WoodCable Details: 2000mm / 78 3/4"ELECTRICALLamp Type: LEDInput Wattage (W): 90Total Output Wattage (W): 75.9Dimming: Tri-Mode (Non-Dimming and Phase Dimming (120Vac only)
Length (in): 78 $\frac{3}{4}$ Width (mm): 60Width (in): 2 $\frac{3}{8}$ Height (in): 2 $\frac{3}{8}$ Height (in): 2 $\frac{3}{8}$ Max. Overall Height (mm): 2060Max. Overall Height (in): 81 $\frac{3}{8}$ Light Distribution: DirectDiffuser: OpalFixture Finish: WAL / ASH / OAK / BLK / WHIFixture Material: WoodCable Details: 2000mm / 78 3/4"ELECTRICALLamp Type: LEDInput Wattage (W): 90Total Output Wattage (W): 75.9Dimming: Tri-Mode (Non-Dimming and Phase Dimming (120Vac only)
Width (mm): 60         Width (in): 2 $\frac{3}{6}$ Height (mm): 60         Height (in): 2 $\frac{3}{6}$ Max. Overall Height (mm): 2060         Max. Overall Height (in): 81 $\frac{3}{6}$ Light Distribution: Direct         Diffuser: Opal         Fixture Finish: WAL / ASH / OAK / BLK / WHI         Fixture Material: Wood         Cable Details: 2000mm / 78 3/4"         ELECTRICAL         Lamp Type: LED         Input Wattage (W): 90         Total Output Wattage (W): 75.9         Dimming: Tri-Mode (Non-Dimming and Phase Dimming (120Vac only)
Width (in): 2 3/8         Height (mm): 60         Height (in): 2 3/8         Max. Overall Height (mm): 2060         Max. Overall Height (in): 81 3/8         Light Distribution: Direct         Diffuser: Opal         Fixture Finish: WAL / ASH / OAK / BLK / WHI         Fixture Material: Wood         Cable Details: 2000mm / 78 3/4"         ELECTRICAL         Lamp Type: LED         Input Wattage (W): 90         Total Output Wattage (W): 75.9         Dimming: Tri-Mode (Non-Dimming and Phase Dimming (120Vac only)
Height (mm): 60         Height (in): 2 3/8         Max. Overall Height (mm): 2060         Max. Overall Height (in): 81 3/8         Light Distribution: Direct         Diffuser: Opal         Fixture Finish: WAL / ASH / OAK / BLK / WHI         Fixture Material: Wood         Cable Details: 2000mm / 78 3/4"         ELECTRICAL         Lamp Type: LED         Input Wattage (W): 90         Total Output Wattage (W): 75.9         Dimming: Tri-Mode (Non-Dimming and Phase Dimming (120Vac only)
Height (in): 2 ¾         Max. Overall Height (mm): 2060         Max. Overall Height (in): 81 ⅓         Light Distribution: Direct         Diffuser: Opal         Fixture Finish: WAL / ASH / OAK / BLK / WHI         Fixture Material: Wood         Cable Details: 2000mm / 78 3/4"         ELECTRICAL         Lamp Type: LED         Input Wattage (W): 90         Total Output Wattage (W): 75.9         Dimming: Tri-Mode (Non-Dimming and Phase Dimming (120Vac only)
Max. Overall Height (mm): 2060         Max. Overall Height (in): 81 ½         Light Distribution: Direct         Diffuser: Opal         Fixture Finish: WAL / ASH / OAK / BLK / WHI         Fixture Material: Wood         Cable Details: 2000mm / 78 3/4"         ELECTRICAL         Lamp Type: LED         Input Wattage (W): 90         Total Output Wattage (W): 75.9         Dimming: Tri-Mode (Non-Dimming and Phase Dimming (120Vac only)
Max. Overall Height (in): 81 ¼         Light Distribution: Direct         Diffuser: Opal         Fixture Finish: WAL / ASH / OAK / BLK / WHI         Fixture Material: Wood         Cable Details: 2000mm / 78 3/4"         ELECTRICAL         Lamp Type: LED         Input Wattage (W): 90         Total Output Wattage (W): 75.9         Dimming: Tri-Mode (Non-Dimming and Phase Dimming (120Vac only)
Light Distribution: Direct Diffuser: Opal Fixture Finish: WAL / ASH / OAK / BLK / WHI Fixture Material: Wood Cable Details: 2000mm / 78 3/4" ELECTRICAL Lamp Type: LED Input Wattage (W): 90 Total Output Wattage (W): 75.9 Dimming: Tri-Mode (Non-Dimming and Phase Dimming (120Vac only)
Diffuser: Opal Fixture Finish: WAL / ASH / OAK / BLK / WHI Fixture Material: Wood Cable Details: 2000mm / 78 3/4" ELECTRICAL Lamp Type: LED Input Wattage (W): 90 Total Output Wattage (W): 75.9 Dimming: Tri-Mode (Non-Dimming and Phase Dimming (120Vac only)
Fixture Finish: WAL / ASH / OAK / BLK / WHI Fixture Material: Wood Cable Details: 2000mm / 78 3/4" <b>ELECTRICAL</b> Lamp Type: LED Input Wattage (W): 90 Total Output Wattage (W): 75.9 Dimming: Tri-Mode (Non-Dimming and Phase Dimming (120Vac only)
Fixture Material: Wood Cable Details: 2000mm / 78 3/4" ELECTRICAL Lamp Type: LED Input Wattage (W): 90 Total Output Wattage (W): 75.9 Dimming: Tri-Mode (Non-Dimming and Phase Dimming (120Vac only)
Cable Details: 2000mm / 78 3/4" ELECTRICAL Lamp Type: LED Input Wattage (W): 90 Total Output Wattage (W): 75.9 Dimming: Tri-Mode (Non-Dimming and Phase Dimming (120Vac only)
ELECTRICAL Lamp Type: LED Input Wattage (W): 90 Total Output Wattage (W): 75.9 Dimming: Tri-Mode (Non-Dimming and Phase Dimming (120Vac only)
Lamp Type: LED Input Wattage (W): 90 Total Output Wattage (W): 75.9 Dimming: Tri-Mode (Non-Dimming and Phase Dimming (120Vac only)
Input Wattage (W): 90 Total Output Wattage (W): 75.9 Dimming: Tri-Mode (Non-Dimming and Phase Dimming (120Vac only)
Total Output Wattage (W): 75.9 Dimming: Tri-Mode (Non-Dimming and Phase Dimming (120Vac only)
Dimming: Tri-Mode (Non-Dimming and Phase Dimming (120Vac only)
Driver Included: Yes
Driver Location: Integrated
Driver Type: Constant Current - Universal
Driver Class: Class 2
Input Voltage (V): 120 - 277

#### LED

#### Color Temperature (°K): 2700 / 3000 / 4000

Max. Delivered Lumen (lm): 6550
CRI: >93 CRI
Lamp Life (hrs): 50000

#### OPTICAL

#### RATINGS AND CERTIFICATIONS

Certified By: Certified for North American Standards IP rating: IP20 PROJECT

TROJECT		
ТҮРЕ		
SPECIFIER		
QUANTITY		
DATE		





2000mm 78 3/4"

60mm 2 3/8"

\_\_\_\_\_ Direct

D

Zaneen Group Inc. © 2024, T 1800-388-3382, F 416-247-9319, www.zaneen.com

Available for International specifications by adding 'INT' at the end of the existing Model #. For assistance on 'custom' specifications, contact zteam@zaneen.com.

In a constant effort to supply the best product, we reserve the right to change specifications or materials without notice. The most recent specification sheets are found at zaneen.com

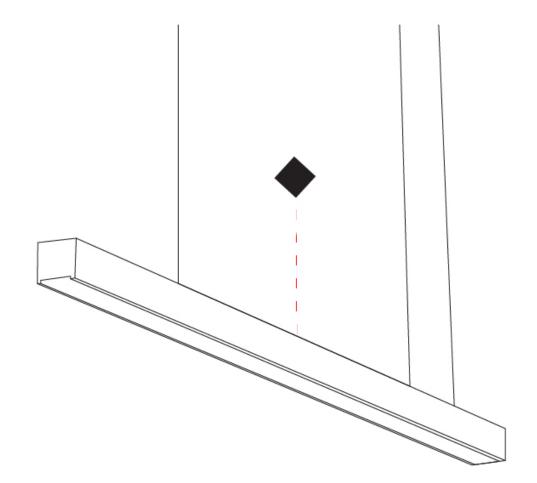


**LED60 SUSPENSION** 

D71019-

-----

PROJECT			
ТҮРЕ			
SPECIFIER			
QUANTITY			
DATE			



### **LED60 SUSPENSION**

#### D71020-

base number	Color	Finish
	Temperature	Options

1.To build a product code in our configurator select the specify button on the base model # product page

2. To build a manual product code on this datasheet choose from the options listed below in blue font and add the suffix to the base model #

#### GENERAL

Series: Woodlin
Subseries: LED60
Brand: Tunto
Division: Design
Mounting Type: Suspension
Mounting Location: Ceiling
Subcategory: Profile
PHYSICAL
Shape: Rectangle
Length (mm): 2400
Length (in): 94 <sup>1</sup> / <sub>2</sub>
Width (mm): 60
Width (in): 2 <sup>3</sup> / <sub>8</sub>
Height (mm): 60
Height (in): 2 <sup>3</sup> / <sub>8</sub>
Max. Overall Height (mm): 2060
Max. Overall Height (in): $81\frac{1}{8}$
Light Distribution: Direct
Diffuser: Opal
Fixture Finish: WAL / ASH / OAK / BLK / WHI
Fixture Material: Wood
Cable Details: 2000mm / 78 3/4"
ELECTRICAL
Lamp Type: LED
Input Wattage (W): 110
Total Output Wattage (W): 88.8
Dimming: Tri-Mode (Non-Dimming and Phase Dimming (120Vac only) and 0-10V Dimming)
Driver Included: Yes
Driver Location: Integrated
Driver Type: Constant Current - Universal
Driver Class: Class 2
Input Voltage (V): 120 - 277
Constant Current (MA): 700

#### LED

#### Color Temperature (°K): 2700 / 3000 / 4000

Max. Delivered Lumen (lm): 8750	
CRI: >93 CRI	
Lamp Life (hrs): 50000	

#### OPTICAL

#### RATINGS AND CERTIFICATIONS

Certified By: Certified for North American Standards IP rating: IP20 PROJECT

TROJECT		
ТҮРЕ		
SPECIFIER		
QUANTITY		
DATE		





2400mm 94 1/2"

60mm 2 3/8"

\_\_\_\_\_ Direct

D

Zaneen Group Inc. © 2024, T 1800-388-3382, F 416-247-9319, www.zaneen.com

Available for International specifications by adding 'INT' at the end of the existing Model #. For assistance on 'custom' specifications, contact zteam@zaneen.com.

In a constant effort to supply the best product, we reserve the right to change specifications or materials without notice. The most recent specification sheets are found at zaneen.com




**LED60 SUSPENSION** 

D71020-

-----

PROJECT			
ТҮРЕ			
SPECIFIER			
QUANTITY			
DATE			



## **LED120 SUSPENSION**

\_

#### D71023-

base number	Color	Finish
	Temperature	Options

1.To build a product code in our configurator select the specify button on the base model # product page

2. To build a manual product code on this datasheet choose from the options listed below in blue font and add the suffix to the base model #

#### GENERAL

Series: Woodlin
Subseries: LED120
Brand: Tunto
Division: Design
Mounting Type: Suspension
Mounting Location: Ceiling
Subcategory: Profile
PHYSICAL
Shape: Rectangle
Length (mm): 700
Length (in): 27 <sup>9</sup> / <sub>16</sub>
Width (mm): 40
Width (in): 1 <sup>9</sup> / <sub>16</sub>
Height (mm): 120
Height (in): 4 <sup>3</sup> / <sub>4</sub>
Max. Overall Height (mm): 2120
Max. Overall Height (in): 83 <sup>7</sup> / <sub>16</sub>
Light Distribution: Direct / Indirect
Diffuser: Opal
Fixture Finish: WAL / ASH / OAK / BLK / WHI
Fixture Material: Wood
Cable Details: 2000mm / 78 3/4"
ELECTRICAL
Lamp Type: LED
Input Wattage (W): 32
Total Output Wattage (W): 25.3
Dimming: Tri-Mode (Non-Dimming and Phase Dimming (120Vac only) and 0-10V Dimming)
Driver Included: Yes
Driver Location: Integrated
Driver Type: Constant Current - Universal
Driver Class: Class 2
Input Voltage (V): 120 - 277
Constant Current (MA): 700

#### LED

#### Color Temperature (°K): 2700 / 3000 / 4000

Max. Delivered Lumen (lm): 1500
CRI: >93 CRI
Lamp Life (hrs): 50000

#### OPTICAL

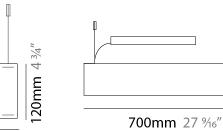
#### RATINGS AND CERTIFICATIONS

Certified By: Certified for North American Standards	
IP rating: IP20	

PROJECT

ТҮРЕ		
SPECIFIER		
QUANTITY		
DATE		





40mm 1 %16"



Direct Indirect

Π



Zaneen Group Inc. © 2024, T 1800-388-3382, F 416-247-9319, www.zaneen.com

Available for International specifications by adding 'INT' at the end of the existing Model #. For assistance on 'custom' specifications, contact zteam@zaneen.com.

In a constant effort to supply the best product, we reserve the right to change specifications or materials without notice. The most recent specification sheets are found at zaneen.com

Page 25/72

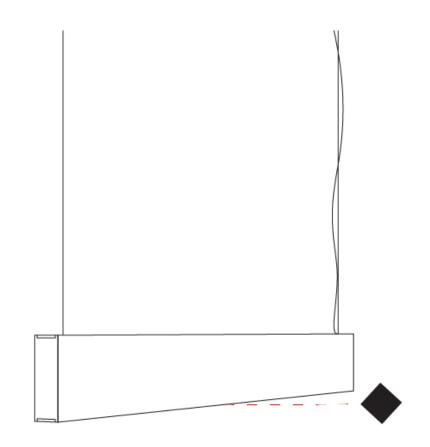


**LED120 SUSPENSION** 

D71023-

-----

PROJECT			
ТҮРЕ			
SPECIFIER			
QUANTITY			
DATE			



## **LED120 SUSPENSION**

\_

#### D71024-

base number	Color	Finish
	Temperature	Options

1. To build a product code in our configurator select the specify button on the base model # product page

2. To build a manual product code on this datasheet choose from the options listed below in blue font and add the suffix to the base model #

#### GENERAL

Series: Woodlin	
Subseries: LED120	
Brand: Tunto	
Division: Design	
Mounting Type: Suspension	
Mounting Location: Ceiling	
Subcategory: Profile	
PHYSICAL	
Shape: Rectangle	
Length (mm): 1000	
Length (in): $39\frac{3}{8}$	
Width (mm): 40	
Width (in): 1 <sup>9</sup> / <sub>16</sub>	
Height (mm): 120	
Height (in): $4\frac{3}{4}$	
Max. Overall Height (mm): 2120	
Max. Overall Height (in): 83 $\frac{7}{16}$	
Light Distribution: Direct / Indirect	
Diffuser: Opal	
Fixture Finish: WAL / ASH / OAK / BLK / WHI	
Fixture Material: Wood	
Cable Details: 2000mm / 78 3/4"	
ELECTRICAL	
Lamp Type: LED	
Input Wattage (W): 46	
Total Output Wattage (W): 38	
Dimming: Tri-Mode (Non-Dimming and Phase Dimming (120 and 0-10V Dimming)	Wac only)
Driver Included: Yes	
Driver Location: Integrated	
Driver Type: Constant Current - Universal	
Driver Class: Class 2	
Input Voltage (V): 120 - 277	

Input Voltage (V): 120 - 277

Constant Current (MA): 700

### LED

Color Temperature (°K): 2700 / 3000 / 4000	
Max. Delivered Lumen (lm): 2200	
CRI: >93 CRI	
Lamp Life (hrs): 50000	

#### OPTICAL

#### RATINGS AND CERTIFICATIONS

Certified By: Certified for North American Standards	
IP rating: IP20	

PROJECT

TYPE			
SPECIFIER			
QUANTITY			
DATE			



1000mm 39 3/8"



Zaneen Group Inc. © 2024, T 1800-388-3382, F 416-247-9319, www.zaneen.com

Available for International specifications by adding 'INT' at the end of the existing Model #. For assistance on 'custom' specifications, contact zteam@zaneen.com.

In a constant effort to supply the best product, we reserve the right to change specifications or materials without notice. The most recent specification sheets are found at zaneen.com




**LED120 SUSPENSION** 

D71024-

PROJECT

PROJECT			
ТҮРЕ			
SPECIFIER			
QUANTITY			
DATE			



## **LED120 SUSPENSION**

\_

#### D71025-

base number	Color	Finish
	Temperature	Options

1. To build a product code in our configurator select the specify button on the base model # product page

2. To build a manual product code on this datasheet choose from the options listed below in blue font and add the suffix to the base model #

#### GENERAL

Series: Woodlin
Subseries: LED120
Brand: Tunto
Division: Design
Mounting Type: Suspension
Mounting Location: Ceiling
Subcategory: Profile
PHYSICAL
Shape: Rectangle
Length (mm): 1300
Length (in): 51 $\frac{3}{16}$
Width (mm): 40
Width (in): 1 <sup>9</sup> / <sub>16</sub>
Height (mm): 120
Height (in): 4 <sup>3</sup> / <sub>4</sub>
Max. Overall Height (mm): 2120
Max. Overall Height (in): 83 $\frac{7}{16}$
Light Distribution: Direct / Indirect
Diffuser: Opal
Fixture Finish: WAL / ASH / OAK / BLK / WHI
Fixture Material: Wood
Cable Details: 2000mm / 78 3/4"
ELECTRICAL
Lamp Type: LED
Input Wattage (W): 60
Total Output Wattage (W): 50.1
Dimming: Tri-Mode (Non-Dimming and Phase Dimming (120Vac only) and 0-10V Dimming)
Driver Included: Yes
Driver Location: Integrated
Driver Type: Constant Current - Universal
Driver Class: Class 2
Input Voltage (V): 120 - 277
Constant Current (MA): 700

#### LED

#### Color Temperature (°K): 2700 / 3000 / 4000

#### OPTICAL

#### RATINGS AND CERTIFICATIONS

Certified By: Certified for North American Standards
IP rating: IP20

PROJECT

TROJECT		
ТҮРЕ		
SPECIFIER		
QUANTITY		
DATE		



Zaneen Group Inc. © 2024, T 1800-388-3382, F 416-247-9319, www.zaneen.com

Available for International specifications by adding 'INT' at the end of the existing Model #. For assistance on 'custom' specifications, contact zteam@zaneen.com.

In a constant effort to supply the best product, we reserve the right to change specifications or materials without notice. The most recent specification sheets are found at zaneen.com




**LED120 SUSPENSION** 

## D71025-

PROJECT

TROJECT			
ТҮРЕ			
SPECIFIER			
QUANTITY			
DATE			



Zaneen Group Inc. © 2024, T 1800-388-3382, F 416-247-9319, www.zaneen.com

## **LED120 SUSPENSION**

\_

#### D71026-

base number	Color	Finish	
	Temperature	Options	

1. To build a product code in our configurator select the specify button on the base model # product page

2. To build a manual product code on this datasheet choose from the options listed below in blue font and add the suffix to the base model #

#### GENERAL

Series: Woodlin
Subseries: LED120
Brand: Tunto
Division: Design
Mounting Type: Suspension
Mounting Location: Ceiling
Subcategory: Profile
PHYSICAL
Shape: Rectangle
Length (mm): 1600
Length (in): 63
Width (mm): 40
Width (in): 1 <sup>9</sup> / <sub>16</sub>
Height (mm): 120
Height (in): 4 <sup>3</sup> / <sub>4</sub>
Max. Overall Height (mm): 2120
Max. Overall Height (in): 83 $\frac{7}{16}$
Light Distribution: Direct / Indirect
Diffuser: Opal
Fixture Finish: WAL / ASH / OAK / BLK / WHI
Fixture Material: Wood
Cable Details: 2000mm / 78 3/4"
ELECTRICAL

Lamp Type: LED
Input Wattage (W): 74
Total Output Wattage (W): 63
Dimming: Tri-Mode (Non-Dimming and Phase Dimming (120Vac only) and 0-10V Dimming)
Driver Included: Yes
Driver Location: Integrated
Driver Type: Constant Current - Universal
Driver Class: Class 2
Input Voltage (V): 120 - 277
Constant Current (MA): 700

#### LED

#### Color Temperature (°K): 2700 / 3000 / 4000

Max. Delivered Lumen (lm): 3600
CRI: >93 CRI
Lamp Life (hrs): 50000

#### OPTICAL

#### **RATINGS AND CERTIFICATIONS**

Certified By: Certified for North American Standards IP rating: IP20

PROJECT

TYPE			
SPECIFIER			
QUANTITY			
DATE			



1600mm 63"



Available for International specifications by adding 'INT' at the end of the existing Model #. For assistance on 'custom' specifications, contact zteam@zaneen.com. In a constant effort to supply the best product, we reserve the right to change specifications or materials without notice. The most recent specification sheets are found at zaneen.com Page 31/72

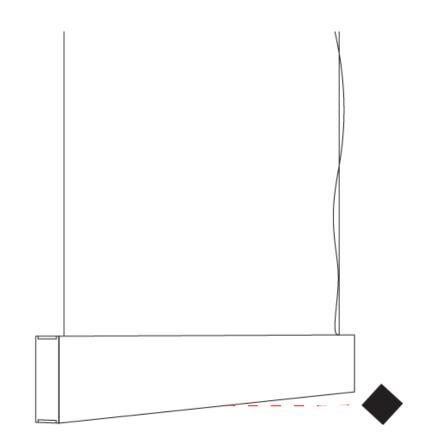


**LED120 SUSPENSION** 

D71026-

PROJECT

PROJECT			
ТҮРЕ			
SPECIFIER			
QUANTITY			
DATE			



Zaneen Group Inc. © 2024, T 1800-388-3382, F 416-247-9319, www.zaneen.com

-

### **LED40 SURFACE**

#### D72005-

base number	Color	Finish
	Temperature	Options

1. To build a product code in our configurator select the specify button on the base model # product page

2. To build a manual product code on this datasheet choose from the options listed below in blue font and add the suffix to the base model #

#### GENERAL

Series: Woodlin
Subseries: LED40
Brand: Tunto
Division: Design
Mounting Type: Surface
Mounting Location: Wall / Ceiling
Subcategory: Profile
PHYSICAL
Shape: Rectangle
Length (mm): 400
Length (in): 15 <sup>3</sup> / <sub>4</sub>
Width (mm): 40
Width (in): 1 <sup>9</sup> / <sub>16</sub>
Height (mm): 40
Height (in): $1\frac{\%}{16}$
Light Distribution: Direct
Diffuser: Opal
Fixture Finish: WAL / ASH / OAK / BLK / WHI
Fixture Material: Wood

### ELECTRICAL

Lamp Type: LED
Input Wattage (W): 9
Total Output Wattage (W): 6.3
Dimming: Tri-Mode (Non-Dimming and Phase Dimming (120Vac only) and 0-10V Dimming)
Driver Included: Yes
Driver Location: Remote
Driver Type: Constant Current - Universal
Driver Class: Class 2
Housing: ENCP3
Input Voltage (V): 120 - 277
Constant Current (MA): 700

#### LED

Color Temperature (°K): 2700 / 3000 / 4000

Max. Delivered Lumen (lm): 480

CRI: >93 CRI Lamp Life (hrs): 50000

OPTICAL

#### RATINGS AND CERTIFICATIONS

Certified By: Certified for North American Standards	
IP rating: IP20	

PROJECT			
TYPE			
SPECIFIER			
QUANTITY			
DATE			



400mm 15 3/4"

40mm 1 %16"



Available for International specifications by adding 'INT' at the end of the existing Model #. For assistance on 'custom' specifications, contact zteam@zaneen.com.

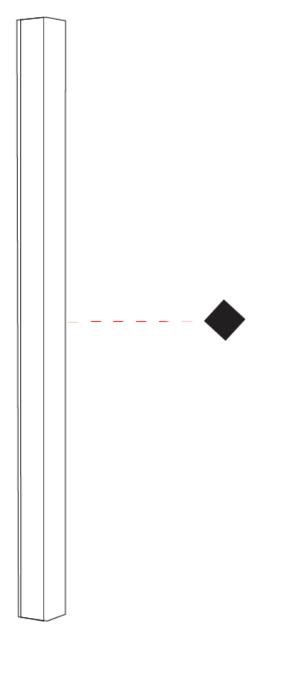
Page 33/72



## **LED40 SURFACE**

D72005-

DATE			
QUANTITY			
SPECIFIER			
TYPE			
PROJECT			



Zaneen Group Inc. © 2024, T 1800-388-3382, F 416-247-9319, www.zaneen.com

Available for International specifications by adding 'INT' at the end of the existing Model #. For assistance on 'custom' specifications, contact zteam@zaneen.com.

In a constant effort to supply the best product, we reserve the right to change specifications or materials without notice. The most recent specification sheets are found at zaneen.com

Page 34/72

-

### **LED40 SURFACE**

#### D72006-

base number	Color	Finish
	Temperature	Options

1.To build a product code in our configurator select the specify button on the base model # product page

2. To build a manual product code on this datasheet choose from the options listed below in blue font and add the suffix to the base model #

#### GENERAL

Series: Woodlin
Subseries: LED40
Brand: Tunto
Division: Design
Mounting Type: Surface
Mounting Location: Wall / Ceiling
Subcategory: Profile
PHYSICAL
Shape: Rectangle
Length (mm): 700
Length (in): 27 <sup>9</sup> / <sub>16</sub>
Width (mm): 40
Width (in): 1 <sup>9</sup> / <sub>16</sub>
Height (mm): 40
Height (in): 1 <sup>9</sup> / <sub>16</sub>
Light Distribution: Direct
Diffuser: Opal
Fixture Finish: WAL / ASH / OAK / BLK / WHI
Fixture Material: Wood
ELECTRICAL

#### ELECTRICAL

Lamp Type: LED
Input Wattage (W): 16
Total Output Wattage (W): 12.6
Dimming: Tri-Mode (Non-Dimming and Phase Dimming (120Vac only) and 0-10V Dimming)
Driver Included: Yes
Driver Location: Remote
Driver Type: Constant Current - Universal
Driver Class: Class 2
Housing: ENCP3
Input Voltage (V): 120 - 277
Constant Current (MA): 700

#### LED

Color Temperature (°K): 2700 / 3000 / 4000

Max. Delivered Lumen (lm): 960

CRI: >93 CRI

Lamp Life (hrs): 50000

#### OPTICAL

#### RATINGS AND CERTIFICATIONS

Certified By: Certified for North American Standards	
IP rating: IP20	

PROJECT

PROJECT			
ТҮРЕ			
SPECIFIER			
QUANTITY			
DATE			



700mm 27 %16"

40mm 1 %16"



Zaneen Group Inc. © 2024, T 1800-388-3382, F 416-247-9319, www.zaneen.com

Available for International specifications by adding 'INT' at the end of the existing Model #. For assistance on 'custom' specifications, contact zteam@zaneen.com.

Page 35/72

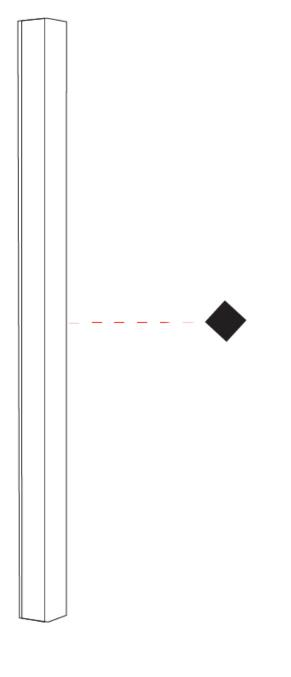


## **LED40 SURFACE**

D72006-

PROJECT

PROJECT	
ТҮРЕ	
SPECIFIER	
QUANTITY	
DATE	



Zaneen Group Inc. © 2024, T 1800-388-3382, F 416-247-9319, www.zaneen.com

# ZANEEN.

-

# **LED40 SURFACE**

# D72007-

base number	Color	Finish
	Temperature	Options

1.To build a product code in our configurator select the specify button on the base model # product page

2. To build a manual product code on this datasheet choose from the options listed below in blue font and add the suffix to the base model #

## GENERAL

Series: Woodlin
Subseries: LED40
Brand: Tunto
Division: Design
Mounting Type: Surface
Mounting Location: Wall / Ceiling
Subcategory: Profile
PHYSICAL
Shape: Rectangle
Length (mm): 1000
Length (in): 39 $\frac{3}{8}$
Width (mm): 40
Width (in): 1 <sup>9</sup> / <sub>16</sub>
Height (mm): 40
Height (in): $1\frac{9}{16}$
Light Distribution: Direct
Diffuser: Opal
Fixture Finish: WAL / ASH / OAK / BLK / WHI
Fixture Material: Wood

## ELECTRICAL

Lamp Type: LED
Input Wattage (W): 23
Total Output Wattage (W): 19
Dimming: Tri-Mode (Non-Dimming and Phase Dimming (120Vac only) and 0-10V Dimming)
Driver Included: Yes
Driver Location: Remote
Driver Type: Constant Current - Universal
Driver Class: Class 2
Housing: ENCP1
Input Voltage (V): 120 - 277
Constant Current (MA): 700

#### LED

Color Temperature (°K): 2700 / 3000 / 4000

Max. Delivered Lumen (lm): 1300

CRI: >93 CRI

Lamp Life (hrs): 50000

## OPTICAL

## RATINGS AND CERTIFICATIONS

Certified By: Certified for North American Standards	
IP rating: IP20	

PROJECT

PROJECT		
ТҮРЕ		
SPECIFIER		
QUANTITY		
DATE		



1000mm 39 3/8"

40mm 1 %16"



Zaneen Group Inc. © 2024, T 1800-388-3382, F 416-247-9319, www.zaneen.com

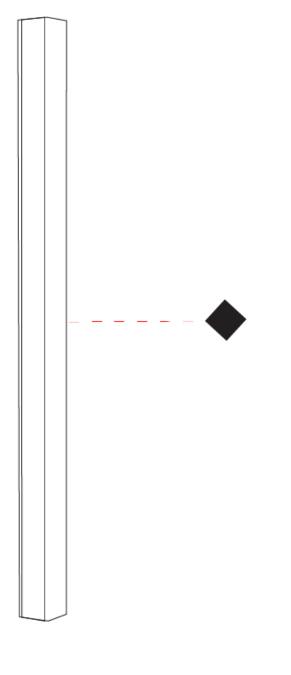
Available for International specifications by adding 'INT' at the end of the existing Model #. For assistance on 'custom' specifications, contact zteam@zaneen.com. In a constant effort to supply the best product, we reserve the right to change specifications or materials without notice. The most recent specification sheets are found at zaneen.com Page 37/72



D72007-

PROJECT

PROJECT	
ТҮРЕ	
SPECIFIER	
QUANTITY	
DATE	



Zaneen Group Inc. © 2024, T 1800-388-3382, F 416-247-9319, www.zaneen.com

Available for International specifications by adding 'INT' at the end of the existing Model #. For assistance on 'custom' specifications, contact zteam@zaneen.com. In a constant effort to supply the best product, we reserve the right to change specifications or materials without notice. The most recent specification sheets are found at zaneen.com

-

# **LED40 SURFACE**

# D72008-

base number	Color	Finish
	Temperature	Options

1. To build a product code in our configurator select the specify button on the base model # product page

2. To build a manual product code on this datasheet choose from the options listed below in blue font and add the suffix to the base model #

## GENERAL

Series: Woodlin
Subseries: LED40
Brand: Tunto
Division: Design
Mounting Type: Surface
Mounting Location: Wall / Ceiling
Subcategory: Profile
PHYSICAL
Shape: Rectangle
Length (mm): 1300
Length (in): 51 $\frac{3}{16}$
Width (mm): 40
Width (in): 1 <sup>9</sup> / <sub>16</sub>
Height (mm): 40
Height (in): 1 % <sub>16</sub>
Light Distribution: Direct
Diffuser: Opal
Fixture Finish: WAL / ASH / OAK / BLK / WHI
Fixture Material: Wood

## ELECTRICAL

Lamp Type: LED
Input Wattage (W): 29
Total Output Wattage (W): 25.4
Dimming: Tri-Mode (Non-Dimming and Phase Dimming (120Vac only) and 0-10V Dimming)
Driver Included: Yes
Driver Location: Remote
Driver Type: Constant Current - Universal
Driver Class: Class 2
Housing: ENCP1
Input Voltage (V): 120 - 277
Constant Current (MA): 700

#### LED

Color Temperature (°K): 2700 / 3000 / 4000

Max. Delivered Lumen (lm): 1550

CRI: >93 CRI

Lamp Life (hrs): 50000

## OPTICAL

## RATINGS AND CERTIFICATIONS

Certified By: Certified for North American Standards	
IP rating: IP20	

PROJECT			
TYPE			
SPECIFIER			
QUANTITY			
DATE			



1300mm 51 3/16"

40mm 1 %16"



Zaneen Group Inc. © 2024, T 1800-388-3382, F 416-247-9319, www.zaneen.com

Available for International specifications by adding 'INT' at the end of the existing Model #. For assistance on 'custom' specifications, contact zteam@zaneen.com.

In a constant effort to supply the best product, we reserve the right to change specifications or materials without notice. The most recent specification sheets are found at zaneen.com


Page 39/72



D72008-

PROJECT

PROJECT	
ТҮРЕ	
SPECIFIER	
QUANTITY	
DATE	



Zaneen Group Inc. © 2024, T 1800-388-3382, F 416-247-9319, www.zaneen.com

Available for International specifications by adding 'INT' at the end of the existing Model #. For assistance on 'custom' specifications, contact zteam@zaneen.com.

-

# **LED40 SURFACE**

# D72009-

base number	Color	Finish
	Temperature	Options

1. To build a product code in our configurator select the specify button on the base model # product page

2. To build a manual product code on this datasheet choose from the options listed below in blue font and add the suffix to the base model #

## GENERAL

Series: Woodlin
Subseries: LED40
Brand: Tunto
Division: Design
Mounting Type: Surface
Mounting Location: Wall / Ceiling
Subcategory: Profile
PHYSICAL
Shape: Rectangle
Length (mm): 1600
Length (in): 63
Width (mm): 40
Width (in): 1 <sup>9</sup> / <sub>16</sub>
Height (mm): 40
Height (in): 1 <sup>9</sup> / <sub>16</sub>
Light Distribution: Direct
Diffuser: Opal
Fixture Finish: WAL / ASH / OAK / BLK / WHI
Fixture Material: Wood
ELECTRICAL
Lamp Type: LED
Innut Wattage (W): 35

Input Wattage (W): 35
Total Output Wattage (W): 31.5
Dimming: Tri-Mode (Non-Dimming and Phase Dimming (120Vac only) and 0-10V Dimming)
Driver Included: Yes
Driver Location: Remote
Driver Type: Constant Current - Universal
Driver Class: Class 2
Housing: ENCP1
Input Voltage (V): 120 - 277
Constant Current (MA): 700

# LED

#### Color Temperature (°K): 2700 / 3000 / 4000

Max.	Delivered L	umen	(lm): 21	100	

CRI: >93 CRI

Lamp Life (hrs): 50000

#### OPTICAL

#### RATINGS AND CERTIFICATIONS

Certified By: Certified for North American Standards	
IP rating: IP20	

-----

JECI				
E				
CIFIER				
NTITY				
E				
	E CIFIER NTITY	E CIFIER NTITY	E CIFIER NTITY	E CIFIER NTITY





1600mm 63"

40mm 1 %16"



Zaneen Group Inc. © 2024, T 1800-388-3382, F 416-247-9319, www.zaneen.com

Available for International specifications by adding 'INT' at the end of the existing Model #. For assistance on 'custom' specifications, contact zteam@zaneen.com.

In a constant effort to supply the best product, we reserve the right to change specifications or materials without notice. The most recent specification sheets are found at zaneen.com

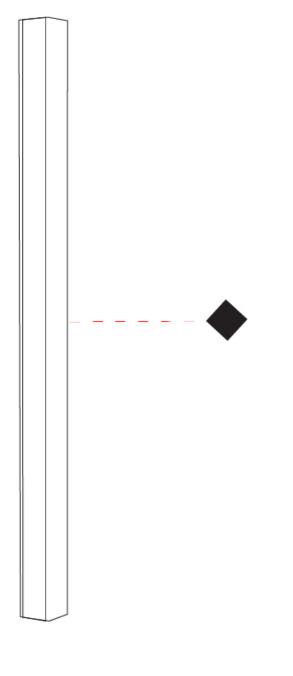
Page 41/72



D72009-

PROJECT

PROJECT			
ТҮРЕ			
SPECIFIER			
QUANTITY			
DATE			



Zaneen Group Inc. © 2024, T 1800-388-3382, F 416-247-9319, www.zaneen.com

Available for International specifications by adding 'INT' at the end of the existing Model #. For assistance on 'custom' specifications, contact zteam@zaneen.com.

In a constant effort to supply the best product, we reserve the right to change specifications or materials without notice. The most recent specification sheets are found at zaneen.com

-

# **LED28 SURFACE**

# D72012-

base number	Color	Finish
	Temperature	Options

1. To build a product code in our configurator select the specify button on the base model # product page

2. To build a manual product code on this datasheet choose from the options listed below in blue font and add the suffix to the base model #

#### GENERAL

Series: Woodlin
Subseries: LED28
Brand: Tunto
Division: Design
Mounting Type: Surface
Mounting Location: Wall / Ceiling
Subcategory: Profile
PHYSICAL
Shape: Rectangle
Length (mm): 1000
Length (in): 39 ¾
Width (mm): 28
Width (in): $1\frac{1}{8}$
Height (mm): 28
Height (in): $1\frac{1}{8}$
Light Distribution: Direct
Diffuser: Opal
Fixture Finish: WAL / ASH / OAK / BLK / WHI
Fixture Material: Wood

#### ELECTRICAL

Lamp Type: LED
Input Wattage (W): 21
Total Output Wattage (W): 19
Dimming: Tri-Mode (Non-Dimming and Phase Dimming (120Vac only) and 0-10V Dimming)
Driver Included: Yes
Driver Location: Remote
Driver Type: Constant Current - Universal
Driver Class: Class 2
Housing: ENCP1
Input Voltage (V): 120 - 277
Constant Current (MA): 700

# LED

Color Temperature (°K): 2700 / 3000 / 4000

Max. Delivered Lumen (lm): 1200

CRI: >93 CRI Lamp Life (hrs): 50000

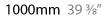
# OPTICAL

### RATINGS AND CERTIFICATIONS

Certified By: Certified for North American Standards	
IP rating: IP20	

-----

PROJECT			
TYPE			
SPECIFIER			
QUANTITY			
DATE			



28mm 1 1/8"



Zaneen Group Inc. © 2024, T 1800-388-3382, F 416-247-9319, www.zaneen.com

Available for International specifications by adding 'INT' at the end of the existing Model #. For assistance on 'custom' specifications, contact zteam@zaneen.com.

Page 43/72



**LED28 SURFACE** 

D72012-

PROJECT			
ТҮРЕ			
SPECIFIER			
QUANTITY			
DATE			

|)

Available for International specifications by adding 'INT' at the end of the existing Model #. For assistance on 'custom' specifications, contact zteam@zaneen.com. In a constant effort to supply the best product, we reserve the right to change specifications or materials without notice. The most recent specification sheets are found at zaneen.com

Page 44/72

-

# **LED28 SURFACE**

# D72013-

base number	Color	Finish
	Temperature	Options

1. To build a product code in our configurator select the specify button on the base model # product page

2. To build a manual product code on this datasheet choose from the options listed below in blue font and add the suffix to the base model #

#### GENERAL

GENERAL
Series: Woodlin
Subseries: LED28
Brand: Tunto
Division: Design
Mounting Type: Surface
Mounting Location: Wall / Ceiling
Subcategory: Profile
PHYSICAL
Shape: Rectangle
Length (mm): 1200
Length (in): 47 ¼
Width (mm): 28
Width (in): $1\frac{1}{8}$
Height (mm): 28
Height (in): $1\frac{1}{8}$
Light Distribution: Direct
Diffuser: Opal
Fixture Finish: WAL / ASH / OAK / BLK / WHI
Fixture Material: Wood

#### ELECTRICAL

Lamp Type: LED
Input Wattage (W): 25
Total Output Wattage (W): 23.5
Dimming: Tri-Mode (Non-Dimming and Phase Dimming (120Vac only) and 0-10V Dimming)
Driver Included: Yes
Driver Location: Remote
Driver Type: Constant Current - Universal
Driver Class: Class 2
Housing: ENCP1
Input Voltage (V): 120 - 277
Constant Current (MA): 700

# LED

Color Temperature (°K): 2700 / 3000 / 4000

Max. Delivered Lumen (lm): 1400

CRI: >93 CRI

Lamp Life (hrs): 50000

### OPTICAL

### RATINGS AND CERTIFICATIONS

Certified By: Certified for North American Standards	
IP rating: IP20	

DATE			
QUANTITY			
SPECIFIER			
TYPE			
PROJECT			

1200mm 47 1/4"

28mm 1 1/8"



Zaneen Group Inc. © 2024, T 1800-388-3382, F 416-247-9319, www.zaneen.com

Available for International specifications by adding 'INT' at the end of the existing Model #. For assistance on 'custom' specifications, contact zteam@zaneen.com.

Page 45/72



**LED28 SURFACE** 

D72013-

PROJECT			
ТҮРЕ			
SPECIFIER			
QUANTITY			
DATE			

|)

Available for International specifications by adding 'INT' at the end of the existing Model #. For assistance on 'custom' specifications, contact zteam@zaneen.com. In a constant effort to supply the best product, we reserve the right to change specifications or materials without notice. The most recent specification sheets are found at zaneen.com

Page 46/72

-

# **LED60 SURFACE**

# D72014-

base number	Color	Finish
	Temperature	Options

1. To build a product code in our configurator select the specify button on the base model # product page

2. To build a manual product code on this datasheet choose from the options listed below in blue font and add the suffix to the base model #

#### GENERAL

Series: Woodlin	
Subseries: LED60	
Brand: Tunto	
Division: Design	
Mounting Type: Surface	
Mounting Location: Wall / Ceiling	
Subcategory: Profile	
PHYSICAL	
Shape: Rectangle	
Length (mm): 400	
Length (in): 15 <sup>3</sup> / <sub>4</sub>	
Width (mm): 60	
Width (in): 2 <sup>3</sup> / <sub>8</sub>	
Height (mm): 60	
Height (in): $2\frac{3}{8}$	
Light Distribution: Direct	
Diffuser: Opal	
Fixture Finish: WAL / ASH / OAK / BLK / WHI	
Fixture Material: Wood	

#### ELECTRICAL \_

Lamp Type: LED
Input Wattage (W): 16
Total Output Wattage (W): 12.6
Dimming: Tri-Mode (Non-Dimming and Phase Dimming (120Vac only) and 0-10V Dimming)
Driver Included: Yes
Driver Location: Remote
Driver Type: Constant Current - Universal
Driver Class: Class 2
Housing: ENCP1
Input Voltage (V): 120 - 277
Constant Current (MA): 700

# LED

Color Temperature (°K): 2700 / 3000 / 4000

Max. Delivered Lumen (lm): 1080

CRI: >93 CRI

Lamp Life (hrs): 50000

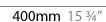
### OPTICAL

## RATINGS AND CERTIFICATIONS

Certified By: Certified for North American Standards	
IP rating: IP20	

ТҮРЕ	
SPECIFIER	
QUANTITY	
DATE	





60mm 2 3/8"



Zaneen Group Inc. © 2024, T 1800-388-3382, F 416-247-9319, www.zaneen.com

Available for International specifications by adding 'INT' at the end of the existing Model #. For assistance on 'custom' specifications, contact zteam@zaneen.com.

In a constant effort to supply the best product, we reserve the right to change specifications or materials without notice. The most recent specification sheets are found at zaneen.com

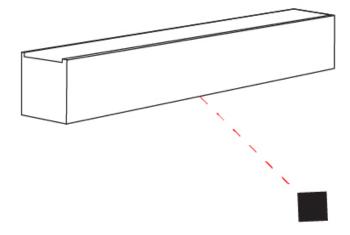
Page 47/72



D72014-

-----

PROJECT			
ТҮРЕ			
SPECIFIER			
QUANTITY			
DATE			



Zaneen Group Inc. © 2024, T 1800-388-3382, F 416-247-9319, www.zaneen.com

Available for International specifications by adding 'INT' at the end of the existing Model #. For assistance on 'custom' specifications, contact zteam@zaneen.com. In a constant effort to supply the best product, we reserve the right to change specifications or materials without notice. The most recent specification sheets are found at zaneen.com

Page 48/72

# ZANEEN.

-

# **LED60 SURFACE**

# D72015-

base number	Color	Finish
	Temperature	Options

1.To build a product code in our configurator select the specify button on the base model # product page

2. To build a manual product code on this datasheet choose from the options listed below in blue font and add the suffix to the base model #

#### GENERAL

Series: Woodlin
Subseries: LED60
Brand: Tunto
Division: Design
Mounting Type: Surface
Mounting Location: Wall / Ceiling
Subcategory: Profile
PHYSICAL
Shape: Rectangle
Length (mm): 700
Length (in): 27 <sup>9</sup> / <sub>16</sub>
Width (mm): 60
Width (in): 2 <sup>3</sup> / <sub>8</sub>
Height (mm): 60
Height (in): 2 <sup>3</sup> / <sub>8</sub>
Light Distribution: Direct
Diffuser: Opal
Fixture Finish: WAL / ASH / OAK / BLK / WHI
Fixture Material: Wood

# ELECTRICAL

Lamp Type: LED
Input Wattage (W): 30
Total Output Wattage (W): 25.3
Dimming: Tri-Mode (Non-Dimming and Phase Dimming (120Vac only) and 0-10V Dimming)
Driver Included: Yes
Driver Location: Remote
Driver Type: Constant Current - Universal
Driver Class: Class 2
Housing: ENCP1
Input Voltage (V): 120 - 277
Constant Current (MA): 700

## LED

Color Temperature (°K): 2700 / 3000 / 4000

Max. Delivered Lumen (lm): 2180

CRI: >93 CRI Lamp Life (hrs): 50000

#### OPTICAL

#### RATINGS AND CERTIFICATIONS

Certified By: Certified for North American Standards	
IP rating: IP20	

PROJECT

PROJECT			
ТҮРЕ			
SPECIFIER			
QUANTITY			
DATE			



700mm 27 %16"

60mm 2 3/8"



Zaneen Group Inc. © 2024, T 1800-388-3382, F 416-247-9319, www.zaneen.com

Available for International specifications by adding 'INT' at the end of the existing Model #. For assistance on 'custom' specifications, contact zteam@zaneen.com.

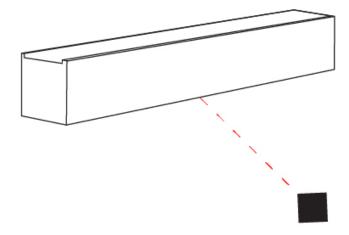
Page 49/72



D72015-

PROJECT

PROJECT			
ТҮРЕ			
SPECIFIER			
QUANTITY			
DATE			



Zaneen Group Inc. © 2024, T 1800-388-3382, F 416-247-9319, www.zaneen.com

Available for International specifications by adding 'INT' at the end of the existing Model #. For assistance on 'custom' specifications, contact zteam@zaneen.com. In a constant effort to supply the best product, we reserve the right to change specifications or materials without notice. The most recent specification sheets are found at zaneen.com

-

# **LED60 SURFACE**

# D72016-

base number	Color	Finish
	Temperature	Options

1. To build a product code in our configurator select the specify button on the base model # product page

2. To build a manual product code on this datasheet choose from the options listed below in blue font and add the suffix to the base model #

#### GENERAL

Series: Woodlin
Subseries: LED60
Brand: Tunto
Division: Design
Mounting Type: Surface
Mounting Location: Wall / Ceiling
Subcategory: Profile
PHYSICAL
Shape: Rectangle
Length (mm): 400
Length (in): 15 $\frac{3}{4}$
Width (mm): 60
Width (in): 2 <sup>3</sup> / <sub>8</sub>
Height (mm): 60
Height (in): 2 <sup>3</sup> / <sub>8</sub>
Light Distribution: Indirect
Diffuser: Opal
Fixture Finish: WAL / ASH / OAK / BLK / WHI
Fixture Material: Wood
ELECTRICAL
ELECTRICAL

# Lamp Type: LED

Lamp Type: LED
Input Wattage (W): 16
Total Output Wattage (W): 12.6
Dimming: Tri-Mode (Non-Dimming and Phase Dimming (120Vac only) and 0-10V Dimming)
Driver Included: Yes
Driver Location: Remote
Driver Type: Constant Current - Universal
Driver Class: Class 2
Housing: ENCP3
Input Voltage (V): 120 - 277
Constant Current (MA): 700

## LED

Color Temperature (°K): 2700 / 3000 / 4000

Max. Delivered Lumen (lm): 1080

CRI: >93 CRI

Lamp Life (hrs): 50000

## OPTICAL

## RATINGS AND CERTIFICATIONS

Certified By: Certified for North American Standards	
IP rating: IP20	

PROJECT			
ТҮРЕ			
SPECIFIER			
QUANTITY			
DATE			





60mm 2 3/8"



Zaneen Group Inc. © 2024, T 1800-388-3382, F 416-247-9319, www.zaneen.com

Available for International specifications by adding 'INT' at the end of the existing Model #. For assistance on 'custom' specifications, contact zteam@zaneen.com.

Page 51/72



D72016-

PROJECT

PROJECT			
ТҮРЕ			
SPECIFIER			
QUANTITY			
DATE			



Zaneen Group Inc. © 2024, T 1800-388-3382, F 416-247-9319, www.zaneen.com

Available for International specifications by adding 'INT' at the end of the existing Model #. For assistance on 'custom' specifications, contact zteam@zaneen.com. In a constant effort to supply the best product, we reserve the right to change specifications or materials without notice. The most recent specification sheets are found at zaneen.com

-

# **LED60 SURFACE**

# D72017-

base number	Color	Finish
	Temperature	Options

1. To build a product code in our configurator select the specify button on the base model # product page

2. To build a manual product code on this datasheet choose from the options listed below in blue font and add the suffix to the base model #

#### GENERAL

Series: Woodlin
Subseries: LED60
Brand: Tunto
Division: Design
Mounting Type: Surface
Mounting Location: Wall / Ceiling
Subcategory: Profile
PHYSICAL
Shape: Rectangle
Length (mm): 700
Length (in): 27 <sup>9</sup> / <sub>16</sub>
Width (mm): 60
Width (in): 2 <sup>3</sup> / <sub>8</sub>
Height (mm): 60
Height (in): 2 <sup>3</sup> / <sub>8</sub>
Light Distribution: Indirect
Diffuser: Opal
Fixture Finish: WAL / ASH / OAK / BLK / WHI
Fixture Material: Wood
ELECTRICAL

#### ELECTRICAL

Lamp Type: LED
Input Wattage (W): 28
Total Output Wattage (W): 24
Dimming: Tri-Mode (Non-Dimming and Phase Dimming (120Vac only) and 0-10V Dimming)
Driver Included: Yes
Driver Location: Remote
Driver Type: Constant Current - Universal
Driver Class: Class 2
Housing: ENCP1
Input Voltage (V): 120 - 277
Constant Current (MA): 700

## LED

Color Temperature (°K): 2700 / 3000 / 4000

Max. Delivered Lumen (lm): 2180

CRI: >93 CRI Lamp Life (hrs): 50000

#### OPTICAL

#### RATINGS AND CERTIFICATIONS

Certified By: Certified for North American Standards	
IP rating: IP20	

PROJECT		
TYPE		
SPECIFIER		
QUANTITY		
DATE		



700mm 27 %16"

60mm 2 3/8"



Available for International specifications by adding 'INT' at the end of the existing Model #. For assistance on 'custom' specifications, contact zteam@zaneen.com.

Page 53/72



D72017-

PROJECT			
ТҮРЕ			
SPECIFIER			
QUANTITY			
DATE			



Zaneen Group Inc. © 2024, T 1800-388-3382, F 416-247-9319, www.zaneen.com

Available for International specifications by adding 'INT' at the end of the existing Model #. For assistance on 'custom' specifications, contact zteam@zaneen.com. In a constant effort to supply the best product, we reserve the right to change specifications or materials without notice. The most recent specification sheets are found at zaneen.com

-

# **LED40 SURFACE**

# D72018-

base number	Color	Finish
	Temperature	Options

1. To build a product code in our configurator select the specify button on the base model # product page

2. To build a manual product code on this datasheet choose from the options listed below in blue font and add the suffix to the base model #

## GENERAL

Series: Woodlin
Subseries: LED40
Brand: Tunto
Division: Design
Mounting Type: Surface
Mounting Location: Wall / Ceiling
Subcategory: Profile
PHYSICAL
Shape: Rectangle
Length (mm): 400
Length (in): 15 <sup>3</sup> / <sub>4</sub>
Width (mm): 40
Width (in): 1 <sup>9</sup> / <sub>16</sub>
Height (mm): 40
Height (in): $1\frac{9}{16}$
Light Distribution: Indirect
Diffuser: Opal
Fixture Finish: WAL / ASH / OAK / BLK / WHI
Fixture Material: Wood

# ELECTRICAL

Lamp Type: LED
Input Wattage (W): 9
Total Output Wattage (W): 6.3
Dimming: Tri-Mode (Non-Dimming and Phase Dimming (120Vac only) and 0-10V Dimming)
Driver Included: Yes
Driver Location: Remote
Driver Type: Constant Current - Universal
Driver Class: Class 2
Housing: ENCP3
Input Voltage (V): 120 - 277
Constant Current (MA): 700

### LED

Color Temperature (°K): 2700 / 3000 / 4000

Max. Delivered Lumen (lm): 480

CRI: >93 CRI

Lamp Life (hrs): 50000

#### OPTICAL

#### RATINGS AND CERTIFICATIONS

Certified By: Certified for North American Standards	
IP rating: IP20	

PROJECT

FROJECT		
TYPE		
SPECIFIER		
QUANTITY		
DATE		



400mm 15 3/4"

40mm 1 %16"



Available for International specifications by adding 'INT' at the end of the existing Model #. For assistance on 'custom' specifications, contact zteam@zaneen.com.

Page 55/72



D72018-

PROJECT			
TYPE			
SPECIFIER			
QUANTITY			
DATE			

 $\square$ 

Available for International specifications by adding 'INT' at the end of the existing Model #. For assistance on 'custom' specifications, contact zteam@zaneen.com. In a constant effort to supply the best product, we reserve the right to change specifications or materials without notice. The most recent specification sheets are found at zaneen.com

-

# **LED40 SURFACE**

# D72019-

base number	Color	Finish
	Temperature	Options

1. To build a product code in our configurator select the specify button on the base model # product page

2. To build a manual product code on this datasheet choose from the options listed below in blue font and add the suffix to the base model #

## GENERAL

Series: Woodlin
Subseries: LED40
Brand: Tunto
Division: Design
Mounting Type: Surface
Mounting Location: Wall / Ceiling
Subcategory: Profile
PHYSICAL
Shape: Rectangle
Length (mm): 700
Length (in): 27 <sup>9</sup> / <sub>16</sub>
Width (mm): 40
Width (in): 1 <sup>9</sup> / <sub>16</sub>
Height (mm): 40
Height (in): 1 <sup>9</sup> / <sub>16</sub>
Light Distribution: Indirect
Diffuser: Opal
Fixture Finish: WAL / ASH / OAK / BLK / WHI
Fixture Material: Wood

## ELECTRICAL

Lamp Type: LED
Input Wattage (W): 16
Total Output Wattage (W): 12.6
Dimming: Tri-Mode (Non-Dimming and Phase Dimming (120Vac only) and 0-10V Dimming)
Driver Included: Yes
Driver Location: Remote
Driver Type: Constant Current - Universal
Driver Class: Class 2
Housing: ENCP3
Input Voltage (V): 120 - 277
Constant Current (MA): 700

### LED

Color Temperature (°K): 2700 / 3000 / 4000

Max. Delivered Lumen (lm): 960

CRI: >93 CRI

Lamp Life (hrs): 50000

#### OPTICAL

#### RATINGS AND CERTIFICATIONS

Certified By: Certified for North American Standards	
IP rating: IP20	

F	YKUJECT
T	ҮРЕ
5	PECIFIER
Ċ	QUANTITY
0	DATE



700mm 27 %16"

40mm 1 %16"



Available for International specifications by adding 'INT' at the end of the existing Model #. For assistance on 'custom' specifications, contact zteam@zaneen.com.

Page 57/72



D72019-

PROJECT			
TYPE			
SPECIFIER			
QUANTITY			
DATE			

 $\square$ 

Available for International specifications by adding 'INT' at the end of the existing Model #. For assistance on 'custom' specifications, contact zteam@zaneen.com. In a constant effort to supply the best product, we reserve the right to change specifications or materials without notice. The most recent specification sheets are found at zaneen.com

Page 58/72

# ZANEEN.

-

# **LED40 SURFACE**

# D72020-

base number	Color	Finish
	Temperature	Options

1.To build a product code in our configurator select the specify button on the base model # product page

2. To build a manual product code on this datasheet choose from the options listed below in blue font and add the suffix to the base model #

## GENERAL

Series: Woodlin
Subseries: LED40
Brand: Tunto
Division: Design
Mounting Type: Surface
Mounting Location: Wall / Ceiling
Subcategory: Profile
PHYSICAL
Shape: Rectangle
Length (mm): 1000
Length (in): 39 <sup>3</sup> / <sub>8</sub>
Width (mm): 40
Width (in): 1 <sup>9</sup> / <sub>16</sub>
Height (mm): 40
Height (in): 1 <sup>9</sup> / <sub>16</sub>
Light Distribution: Indirect
Diffuser: Opal
Fixture Finish: WAL / ASH / OAK / BLK / WHI
Fixture Material: Wood

# ELECTRICAL

Lamp Type: LED
Input Wattage (W): 23
Total Output Wattage (W): 19
Dimming: Tri-Mode (Non-Dimming and Phase Dimming (120Vac only) and 0-10V Dimming)
Driver Included: Yes
Driver Location: Remote
Driver Type: Constant Current - Universal
Driver Class: Class 2
Housing: ENCP1
Input Voltage (V): 120 - 277
Constant Current (MA): 700

### LED

Color Temperature (°K): 2700 / 3000 / 4000

Max. Delivered Lumen (lm): 1300

CRI: >93 CRI

Lamp Life (hrs): 50000

## OPTICAL

## RATINGS AND CERTIFICATIONS

Certified By: Certified for North American Standards	
IP rating: IP20	

PROJECT

PROJECT		
ТҮРЕ		
SPECIFIER		
QUANTITY		
DATE		



1000mm 39 3/8"

40mm 1 %16"



Zaneen Group Inc. © 2024, T 1800-388-3382, F 416-247-9319, www.zaneen.com

Available for International specifications by adding 'INT' at the end of the existing Model #. For assistance on 'custom' specifications, contact zteam@zaneen.com. In a constant effort to supply the best product, we reserve the right to change specifications or materials without notice. The most recent specification sheets are found at zaneen.com Page 59/72



D72020-

PROJECT			
TYPE			
SPECIFIER			
QUANTITY			
DATE			

|)

Available for International specifications by adding 'INT' at the end of the existing Model #. For assistance on 'custom' specifications, contact zteam@zaneen.com. In a constant effort to supply the best product, we reserve the right to change specifications or materials without notice. The most recent specification sheets are found at zaneen.com

Page 60/72

-

# **LED40 SURFACE**

# D72021-

base number	Color	Finish
	Temperature	Options

1. To build a product code in our configurator select the specify button on the base model # product page

2. To build a manual product code on this datasheet choose from the options listed below in blue font and add the suffix to the base model #

## GENERAL

Series: Woodlin
Subseries: LED40
Brand: Tunto
Division: Design
Mounting Type: Surface
Mounting Location: Wall / Ceiling
Subcategory: Profile
PHYSICAL
Shape: Rectangle
Length (mm): 1300
Length (in): 51 $\frac{3}{16}$
Width (mm): 40
Width (in): 1 <sup>9</sup> / <sub>16</sub>
Height (mm): 40
Height (in): 1 % <sub>16</sub>
Light Distribution: Indirect
Diffuser: Opal
Fixture Finish: WAL / ASH / OAK / BLK / WHI
Fixture Material: Wood

## ELECTRICAL

Lamp Type: LED
Input Wattage (W): 29
Total Output Wattage (W): 25.4
Dimming: Tri-Mode (Non-Dimming and Phase Dimming (120Vac only) and 0-10V Dimming)
Driver Included: Yes
Driver Location: Remote
Driver Type: Constant Current - Universal
Driver Class: Class 2
Housing: ENCP1
Input Voltage (V): 120 - 277
Constant Current (MA): 700

#### LED

Color Temperature (°K): 2700 / 3000 / 4000

Max. Delivered Lumen (lm): 1550

CRI: >93 CRI

Lamp Life (hrs): 50000

### OPTICAL

### RATINGS AND CERTIFICATIONS

Certified By: Certified for North American Standards	
IP rating: IP20	

PROJECT
ТҮРЕ
SPECIFIER
QUANTITY
DATE



1300mm 51 3/16"

40mm 1 %16"



Zaneen Group Inc. © 2024, T 1800-388-3382, F 416-247-9319, www.zaneen.com

Available for International specifications by adding 'INT' at the end of the existing Model #. For assistance on 'custom' specifications, contact zteam@zaneen.com. In a constant effort to supply the best product, we reserve the right to change specifications or materials without notice. The most recent specification sheets are found at zaneen.com

October 20, 2024, 7:59 pm

Page 61/72



D72021-

PROJECT			
TYPE			
SPECIFIER			
QUANTITY			
DATE			

|)

Available for International specifications by adding 'INT' at the end of the existing Model #. For assistance on 'custom' specifications, contact zteam@zaneen.com. In a constant effort to supply the best product, we reserve the right to change specifications or materials without notice. The most recent specification sheets are found at zaneen.com

Page 62/72

-

# **LED40 SURFACE**

# D72022-

base number	Color	Finish
	Temperature	Options

1. To build a product code in our configurator select the specify button on the base model # product page

2. To build a manual product code on this datasheet choose from the options listed below in blue font and add the suffix to the base model #

## GENERAL

Series: Woodlin
Subseries: LED40
Brand: Tunto
Division: Design
Mounting Type: Surface
Mounting Location: Wall / Ceiling
Subcategory: Profile
PHYSICAL
Shape: Rectangle
Length (mm): 1600
Length (in): 63
Width (mm): 40
Width (in): 1 <sup>9</sup> / <sub>16</sub>
Height (mm): 40
Height (in): 1 <sup>9</sup> / <sub>16</sub>
Light Distribution: Indirect
Diffuser: Opal
Fixture Finish: WAL / ASH / OAK / BLK / WHI
Fixture Material: Wood
ELECTRICAL
Lamp Type: LED

Lamp	Type:	LE

Input Wattage (W): 35
Total Output Wattage (W): 31.5
Dimming: Tri-Mode (Non-Dimming and Phase Dimming (120Vac only) and 0-10V Dimming)
Driver Included: Yes
Driver Location: Remote
Driver Type: Constant Current - Universal
Driver Class: Class 2
Housing: ENCP1
Input Voltage (V): 120 - 277
Constant Current (MA): 700

## LED

#### Color Temperature (°K): 2700 / 3000 / 4000

Max. Delivered Lumen (lm): 2100

CRI: >93 CRI

Lamp Life (hrs): 50000

#### OPTICAL

#### **RATINGS AND CERTIFICATIONS**

Certified By: Certified for North American Standards	
IP rating: IP20	

PROJECT

PROJECT		
ТҮРЕ		
SPECIFIER		
QUANTITY		
DATE		



1600mm 63"

40mm 1 %16"



Available for International specifications by adding 'INT' at the end of the existing Model #. For assistance on 'custom' specifications, contact zteam@zaneen.com. In a constant effort to supply the best product, we reserve the right to change specifications or materials without notice. The most recent specification sheets are found at zaneen.com Page 63/72



D72022-

PROJECT			
TYPE			
SPECIFIER			
QUANTITY			
DATE			

 $\square$ 

Available for International specifications by adding 'INT' at the end of the existing Model #. For assistance on 'custom' specifications, contact zteam@zaneen.com. In a constant effort to supply the best product, we reserve the right to change specifications or materials without notice. The most recent specification sheets are found at zaneen.com

Page 64/72

-

# **LED120 SURFACE**

# D73027-

base number	Color	Finish
	Temperature	Options

1. To build a product code in our configurator select the specify button on the base model # product page

2. To build a manual product code on this datasheet choose from the options listed below in blue font and add the suffix to the base model #

### GENERAL

Series: Woodlin	
Subseries: LED120	
Brand: Tunto	
Division: Design	
Mounting Type: Surface	
Mounting Location: Wall	
Subcategory: Profile	
PHYSICAL	
Shape: Rectangle	
Length (mm): 200	
Length (in): 7 $\frac{7}{8}$	
Width (mm): 40	
Width (in): 1 <sup>9</sup> / <sub>16</sub>	
Height (mm): 120	
Height (in): 4 <sup>3</sup> / <sub>4</sub>	
Extension (mm): 40	
Extension (in): 1 <sup>9</sup> / <sub>16</sub>	
Light Distribution: Direct / Indirect	
Diffuser: Opal	
Fixture Finish: WAL / ASH / OAK / BLK / WHI	
Fixture Material: Wood	
ELECTRICAL	
Lamp Type: LED	
Input Wattage (W): 6	
Total Output Wattage (W): 4.5	
Dimming: Tri-Mode (Non-Dimming and Phase Dimming (120)	/ac only)

and 0-10V Dimming)
Driver Included: Yes

Driver Location: Remote
Driver Type: Constant Current - Universal

Driver Class: Class 2
Housing: ENCP3

Input Voltage (V): 120 - 277

# Constant Current (MA): 500 LED

## Color Temperature (°K): 2700 / 3000 / 4000

cotor remperature (11). 21007 50007 4000
Max. Delivered Lumen (lm): 300
CRI: >93 CRI
Lamp Life (hrs): 50000

## OPTICAL

# RATINGS AND CERTIFICATIONS

Certified By: Certified for North American Standards IP rating: IP20


-----

PROJECT			
ТҮРЕ			
SPECIFIER			
QUANTITY			
DATE			



# 4 3/4" 20mm

40mm 1 %16"





Page 65/72

Zaneen Group Inc. © 2024, T 1800-388-3382, F 416-247-9319, www.zaneen.com

Available for International specifications by adding 'INT' at the end of the existing Model #. For assistance on 'custom' specifications, contact zteam@zaneen.com.

In a constant effort to supply the best product, we reserve the right to change specifications or materials without notice. The most recent specification sheets are found at zaneen.com

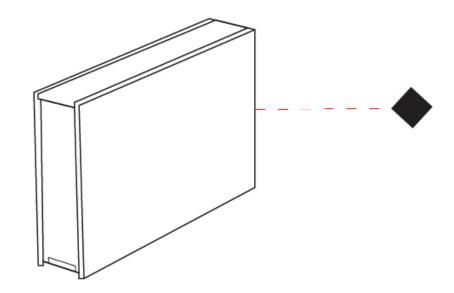


# **LED120 SURFACE**

D73027-

PROJECT

ROJECT
YPE
PECIFIER
DUANTITY
ATE



Zaneen Group Inc. © 2024, T 1800-388-3382, F 416-247-9319, www.zaneen.com

Available for International specifications by adding 'INT' at the end of the existing Model #. For assistance on 'custom' specifications, contact zteam@zaneen.com. In a constant effort to supply the best product, we reserve the right to change specifications or materials without notice. The most recent specification sheets are found at zaneen.com

 $\square$ 

-

# **LED120 SURFACE**

# D73028-

base number	Color	Finish
	Temperature	Options

1. To build a product code in our configurator select the specify button on the base model # product page

2. To build a manual product code on this datasheet choose from the options listed below in blue font and add the suffix to the base model #

### GENERAL

Series: Woodlin	
Subseries: LED120	
Brand: Tunto	
Division: Design	
Mounting Type: Surface	
Mounting Location: Wall	
Subcategory: Profile	
PHYSICAL	
Shape: Rectangle	
Length (mm): 400	
Length (in): 15 <sup>3</sup> / <sub>4</sub>	
Width (mm): 40	
Width (in): 1 <sup>9</sup> / <sub>16</sub>	
Height (mm): 120	
Height (in): $4\frac{3}{4}$	
Extension (mm): 40	
Extension (in): $1^{9}_{16}$	
Light Distribution: Direct / Indirect	
Diffuser: Opal	
Fixture Finish: WAL / ASH / OAK / BLK / WHI	
Fixture Material: Wood	
ELECTRICAL	
Lamp Type: LED	
Input Wattage (W): 16	
Total Output Wattage (W): 12.6	
Dimming: Tri-Mode (Non-Dimming and Phase Dimming (120Vac only)	

Dimming: Tri-Mode (Non-Dimming and Phase Dimming (120Vac only) and 0-10V Dimming)
Driver Included: Yes
Driver Location: Remote
Driver Type: Constant Current - Universal
Driver Class: Class 2
Housing: ENCP3
Input Voltage (V): 120 - 277
Constant Current (MA): 700

#### LED

## Color Temperature (°K): 2700 / 3000 / 4000

Max. Delivered Lumen (lm): 800
CRI: >93 CRI
Lamp Life (hrs): 50000

#### OPTICAL

## RATINGS AND CERTIFICATIONS

Certified By: Certified for North American Standards
IP rating: IP20

-----

DATE			
QUANTITY			
SPECIFIER			
TYPE			
PROJECT			



# 40mm 1 %16"

400mm 15 3/4"





Zaneen Group Inc. © 2024, T 1800-388-3382, F 416-247-9319, www.zaneen.com

Available for International specifications by adding 'INT' at the end of the existing Model #. For assistance on 'custom' specifications, contact zteam@zaneen.com.

In a constant effort to supply the best product, we reserve the right to change specifications or materials without notice. The most recent specification sheets are found at zaneen.com

Page 67/72

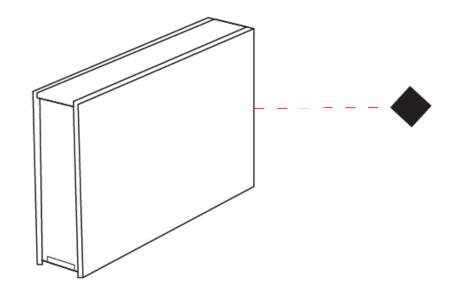


**LED120 SURFACE** 

D73028-

PROJECT

PROJECT			
ТҮРЕ			
SPECIFIER			
QUANTITY			
DATE			



Zaneen Group Inc. © 2024, T 1800-388-3382, F 416-247-9319, www.zaneen.com

Available for International specifications by adding 'INT' at the end of the existing Model #. For assistance on 'custom' specifications, contact zteam@zaneen.com. In a constant effort to supply the best product, we reserve the right to change specifications or materials without notice. The most recent specification sheets are found at zaneen.com

 $\square$ 

-

# **LED120 SURFACE**

# D73029-

base number	Color	Finish
	Temperature	Options

1. To build a product code in our configurator select the specify button on the base model # product page

2. To build a manual product code on this datasheet choose from the options listed below in blue font and add the suffix to the base model #

### GENERAL

Series: Woodlin
Subseries: LED120
Brand: Tunto
Division: Design
Mounting Type: Surface
Mounting Location: Wall
Subcategory: Profile
PHYSICAL
Shape: Rectangle
Length (mm): 700
Length (in): 27 $\frac{1}{16}$
Width (mm): 40
Width (in): 1 <sup>9</sup> / <sub>16</sub>
Height (mm): 120
Height (in): 4 <sup>3</sup> / <sub>4</sub>
Extension (mm): 40
Extension (in): $1^{9}/_{16}$
Light Distribution: Direct / Indirect
Diffuser: Opal
Fixture Finish: WAL / ASH / OAK / BLK / WHI
Fixture Material: Wood
ELECTRICAL
Lamp Type: LED
Input Wattage (W): 31

Lamp Type. LED
Input Wattage (W): 31
Total Output Wattage (W): 25.3
Dimming: Tri-Mode (Non-Dimming and Phase Dimming (120Vac only) and 0-10V Dimming)
Driver Included: Yes
Driver Location: Remote
Driver Type: Constant Current - Universal
Driver Class: Class 2
Housing: ENCP3
Input Voltage (V): 120 - 277
Constant Current (MA): 700

#### LED

#### Color Temperature (°K): 2700 / 3000 / 4000

Max. Delivered Lumen (lm): 1500				
CRI: >93 CRI				
Lamp Life (hrs): 50000				

#### OPTICAL

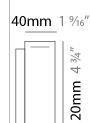
## RATINGS AND CERTIFICATIONS

Certified By: Certified for North American Standards	
IP rating: IP20	

-----

PROJECT			
TYPE			
SPECIFIER			
QUANTITY			
DATE			





700mm 27 %16"



Available for International specifications by adding 'INT' at the end of the existing Model #. For assistance on 'custom' specifications, contact zteam@zaneen.com.

Page 69/72




# **LED120 SURFACE**

D73029-

PROJECT

PROJECT			
ТҮРЕ			
SPECIFIER			
QUANTITY			
DATE			
			-



Zaneen Group Inc. © 2024, T 1800-388-3382, F 416-247-9319, www.zaneen.com

Available for International specifications by adding 'INT' at the end of the existing Model #. For assistance on 'custom' specifications, contact zteam@zaneen.com. In a constant effort to supply the best product, we reserve the right to change specifications or materials without notice. The most recent specification sheets are found at zaneen.com

 $\square$ 



# WOODLIN COLOR FINISH CHART

PROJECT

PROJECT			
ТҮРЕ			
SPECIFIER			
QUANTITY			
DATE			

#### **Fixture Finish**



Black - BLK

White - WHI

Digital: Not all screens are calibrated the same, and therefore, colors will appear differently between screens. Physical: When texture is involved, there will be variations in color, character and tone within a product series and between product families.

Wood is a living, organic material. Hence, the patterns and hues can very, and can change as the material ages. We are not responsible for any natural material transformation and development.

Available for International specifications by adding 'INT' at the end of the existing Model #. For assistance on 'custom' specifications, contact zteam@zaneen.com. In a constant effort to supply the best product, we reserve the right to change specifications or materials without notice. The most recent specification sheets are found at zaneen.com

# **ZANEEN**.

# WOODLIN

LEGEND

PROJECT

TYPE

SPECIFIER

QUANTITY DATE

warm dim / natural dimming LED

fixture with natural vivid LED (upon request)

#### Special LED (upon request) RGB, RGBW, tunable, gold+, meat+, art+, fashion+ Ţ floor-mounted pivotable 1 wall and ceiling: recessed and surface mounted 0 rotating 0 Î ceiling-mounted and wall-mounted Œ illuminate tilted rechargeable battery powered Ţ -> wall-mounted color of suspension cable omni-directional light distribution **CRI** color rendering index 1 length of suspension cable

onnin an cectorial ingrite alseribation	*	lengen of suspension cubic		color rendering index
direct light distribution	Δ	reflector degree selection	°K	color temperature
direct/indirect light distribution	s s	super spot	LM	lumen (luminous flux)
indirect light distribution	₩.	lens	₩	efficacy (lumens per watt)
asymmetric light distribution	Ð	lens pack	UGR	Unified Glare Rating (UGR) range from 5-40
aura light distribution	0	shine ring	3	marine grade (AISI 316 stainless steel)
round wall or ceiling cut-out	$\odot$	integrated shine ring with diffuser	٢	walk on
square wall or ceiling cut-out	Ċ	free individual colors 01-29	۲	drive on
the supplied jig specifies the cutout dimensions	Ċ	individual colors: 00 (free of charge), 01-25 (extra charge)	DSC	Dark Sky Compliance
minimum distance (meters) lamp - object	۲	luminaire part to be colored (F1)	Ġ	Americans with Disabilities Act (less than 4" off the wall located between 27"-84" from floor)
recessed depth		luminaire part to be colored (F2)		lamp protected against explosion
ceiling thickness in mm		luminaire part to be colored (F3)	٢	blown glass using traditional methods by master glass blower
ceiling thickness selection		luminaire part to be colored (F4)	(ه)	acoustic material
dimmable DP (phase), DV (0-10V), DD (dali), DS (step-dim)		luminaire part to be colored (F5)		protection class I, protection insulation
included or excluded LED driver/transformer/ control gear		color of 3-circuit adaptor		protection class II, protection insulation
separately switchable	$\odot$	indirect diffuser		ETL Certified to UL and CSA Standards
sensor	D	direct diffuser	c (H) us	UL Certified to UL and CSA Standards
remote control	$\odot$	ball-proof (upon request)	SP.	CSA Certified to UL and CSA Standards
available upon request	U	accessory	$\mathbb{Z}$	Certified for North American Standards
	direct light distribution direct/indirect light distribution indirect light distribution asymmetric light distribution aura light distribution round wall or ceiling cut-out square wall or ceiling cut-out the supplied jig specifies the cutout dimensions minimum distance (meters) lamp - object recessed depth ceiling thickness in mm ceiling thickness selection dimmable DP (phase), DV (0-10V), DD (dali), DS (step-dim) included or excluded LED driver/transformer/ control gear	direct light distribution	direct light distribution       image: selection         direct/indirect light distribution       image: selection         indirect light distribution       image: selection         asymmetric light distribution       image: selection         aura light distribution       image: selection         round wall or ceiling cut-out       image: selection         square wall or ceiling cut-out       image: selection         the supplied jig specifies the cutout dimensions       image: selection         minimum distance (meters) lamp - object       luminaire part to be colored (F1)         recessed depth       iuminaire part to be colored (F2)         ceiling thickness in mm       iuminaire part to be colored (F3)         ceiling thickness selection       iuminaire part to be colored (F4)         dimmable DP (phase), DV (0-10V), DD (dali), DS       iuminaire part to be colored (F5)         included or excluded LED driver/transformer/       color of 3-circuit adaptor         sensor       indirect diffuser         sensor       indirect diffuser         sensor       indirect diffuser	direct light distribution       Image: Constraint of the second sec

# **IP RATING**

IP20	protected against ingress of solid bodies greater than 12.5mm (finger)
IP33	protected against ingress of solid bodies greater than 2.5mm protected against sprays of water up to 60 degrees from the vertical (rain)
IP40	protected against ingress of solid bodies greater than 1mm (wire) no protection against the ingress of moisture
IP43	protected against ingress of solid bodies greater than 1mm (wire) protected against sprays of water up to 60 degrees from the vertical (rain)
IP44	protected against ingress of solid bodies greater than 1mm (wire) protected against water splashed from all directions
IP54	protected against limited ingress of dust (wet rooms/covered outdoor areas) protected against water splashed from all directions
1965	protected against ingress of dust protected against jets of water
IP66	protected against ingress of dust protected against powerful jets of water or heavy seas
IP67	protected against ingress of dust protected against immersion of water between 15cm - 1m for 30 minutes
IP68	protected against ingress of dust protected against immersion of water under pressure for long periods

# **IK RATING**

КО1	protected against 0.14 joules impact (equivalent to 0.25kg mass dropped from 56mm above the surface)
IK02	protected against 0.2 joules impact (equivalent to 0.25kg mass dropped from 80mm above the surface)
КОЗ	protected against 0.35 joules impact (equivalent to 0.25kg mass dropped from 140mm above the surface)
КО4	protected against 0.5 joules impact (equivalent to 0.25kg mass dropped from 200mm above the surface)
КО5	protected against 0.7 joules impact (equivalent to 0.25kg mass dropped from 280mm above the surface)
КОб	protected against 1 joules impact (equivalent to 0.25kg mass dropped from 400mm above the surface)
IK07	protected against 2 joules impact (equivalent to 0.5kg mass dropped from 400mm above the surface)
КОВ	protected against 5 joules impact (equivalent to 1.7kg mass dropped from 300mm above the surface)
1609	protected against 10 joules impact (equivalent to 5.0kg mass dropped from 200mm above the surface)
IK10	protected against 20 joules impact (equivalent to 5.0kg mass dropped from 400mm above the surface)