

D43051-

base number

Finish Options

 $1. To \ build\ a\ product\ code\ in\ our\ configurator\ select\ the\ specify\ button\ on\ the\ base\ model\ \#\ product\ page$

2. To build a manual product code on this datasheet choose from the options listed below in blue font and add the suffix to the base model #

GENERAL

| Series: Zeta | |
|----------------------------|---|
| Brand: Icone | |
| Division: Design | |
| Mounting Type: Surface | |
| Mounting Location: Wall | |
| Subcategory: Picture Light | Т |

| PHYSICAL |
|---------------------------------------|
| Shape: Rectangle |
| Length (mm): 500 |
| Length (in): 19 11/16 |
| Extension (mm): 200 |
| Extension (in): 7 1/8 |
| Light Distribution: Direct / Indirect |
| Fixture Finish: BBZ / CHR / MGD |
| Fixture Material: Brass |

ELECTRICAL

| Lamp Type: LED |
|--|
| Input Wattage (W): 4.8 |
| Dimming: Non-Dimmable |
| Driver Included: Yes |
| Driver Location: Integrated |
| Driver Type: Constant Voltage - Universal |
| Driver Class: Class 2 |
| Input Voltage (V): 120 - 277 |
| Output Voltage (V): 12 |
| Upon Request: (See components) Remote: 0-10Vdc dimming |

LED

| Color Temperature (°K): 3000 | |
|------------------------------|--|
| Nominal Lumen (lm): 440 | |
| CRI: >90 CRI | |
| Lamp Life (hrs): 50000 | |

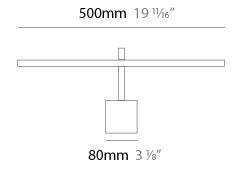
OPTICAL

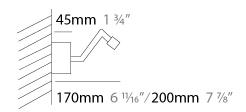
RATINGS AND CERTIFICATIONS

| Certified By: Certified for North American Standards |
|--|
| IP rating: IP20 |







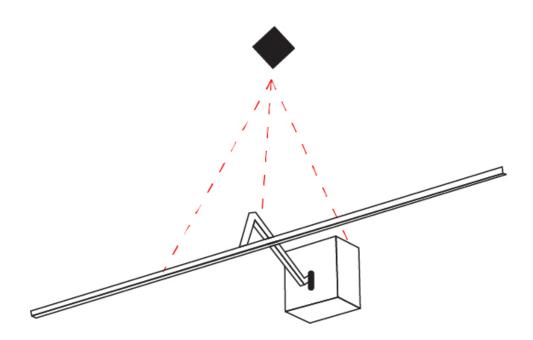






D43051-

| PROJECT | | |
|-----------|--|--|
| TYPE | | |
| SPECIFIER | | |
| QUANTITY | | |
| DATE | | |







D43052-

base number

Options

1.To build a product code in our configurator select the specify button on the base model # product page

2. To build a manual product code on this datasheet choose from the options listed below in blue font and add the suffix to the base model #

GENERAL

| Series: Zeta | |
|----------------------------|--|
| Brand: Icone | |
| Division: Design | |
| Mounting Type: Surface | |
| Mounting Location: Wall | |
| Subcategory: Picture Light | |

| PHYSICAL | |
|---------------------------------------|--|
| Shape: Rectangle | |
| Length (mm): 700 | |
| Length (in): 27 % 16 | |
| Extension (mm): 200 | |
| Extension (in): 7 1/8 | |
| Light Distribution: Direct / Indirect | |
| Fixture Finish: BBZ / CHR / MGD | |
| | |

ELECTRICAL

Fixture Material: Brass

| ELECTRICAL | |
|--|--|
| Lamp Type: LED | |
| Input Wattage (W): 7.92 | |
| Dimming: Non-Dimmable | |
| Driver Included: Yes | |
| Driver Location: Integrated | |
| Driver Type: Constant Voltage - Universal | |
| Driver Class: Class 2 | |
| Input Voltage (V): 120 - 277 | |
| Output Voltage (V): 12 | |
| Upon Request: (See components) Remote: 0-10Vdc dimming | |
| | |

LED

| Color Temperature (°K): 3000 | |
|------------------------------|--|
| Nominal Lumen (lm): 660 | |
| CRI: >90 CRI | |
| Lamp Life (hrs): 50000 | |

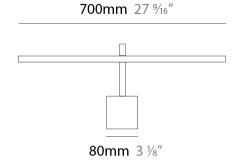
OPTICAL

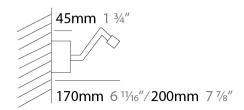
RATINGS AND CERTIFICATIONS

| Certified By: Certified for North American Standards |
|--|
| IP rating: IP20 |







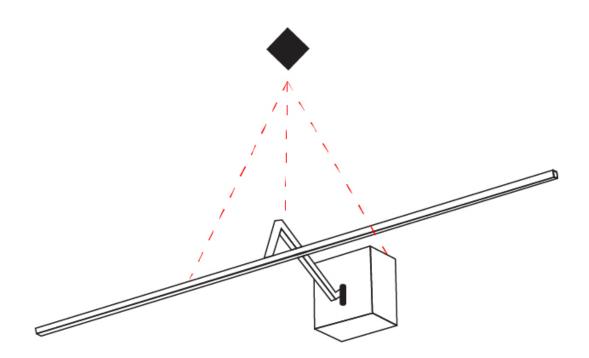






D43052-

| PROJECT |
|-----------|
| ТУРЕ |
| SPECIFIER |
| QUANTITY |
| DATE |







D43053-

base number

Options

 $1. To \ build\ a\ product\ code\ in\ our\ configurator\ select\ the\ specify\ button\ on\ the\ base\ model\ \#\ product\ page$

2. To build a manual product code on this datasheet choose from the options listed below in blue font and add the suffix to the base model #

GENERAL

| Series: Zeta | |
|----------------------------|--|
| Brand: Icone | |
| Division: Design | |
| Mounting Type: Surface | |
| Mounting Location: Wall | |
| Subcategory: Picture Light | |

| PHYSICAL |
|--|
| Shape: Rectangle |
| Length (mm): 900 |
| Length (in): 35 ⁷ / ₁₆ |
| Extension (mm): 200 |
| Extension (in): 7 1/8 |
| Light Distribution: Direct / Indirect |
| Fixture Finish: BBZ / CHR / MGD |
| Fixture Material: Brass |

ELECTRICAL

| LLLCTRICAL |
|--|
| Lamp Type: LED |
| Input Wattage (W): 10.56 |
| Dimming: Non-Dimmable |
| Driver Included: Yes |
| Driver Location: Integrated |
| Driver Type: Constant Voltage - Universal |
| Driver Class: Class 2 |
| Input Voltage (V): 120 - 277 |
| Output Voltage (V): 12 |
| Upon Request: (See components) Remote: 0-10Vdc dimming |
| |

LED

| Color Temperature (°K): 3000 | |
|------------------------------|--|
| Nominal Lumen (lm): 880 | |
| CRI: >90 CRI | |
| Lamp Life (hrs): 50000 | |

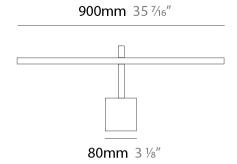
OPTICAL

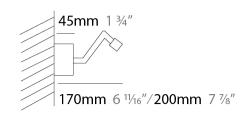
RATINGS AND CERTIFICATIONS

| Certified By: Certified for North American Standards |
|--|
| IP rating: IP20 |







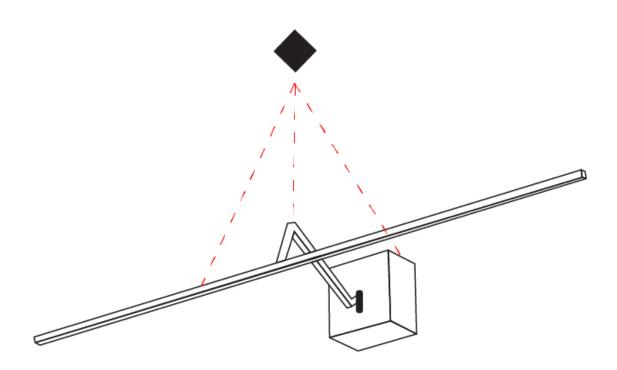






D43053-

| ROJECT | |
|----------|--|
| YPE | |
| PECIFIER | |
| QUANTITY | |
| ATE | |







ZETA

| PROJECT | | | |
|-----------|--|--|--|
| TYPE | | | |
| SPECIFIER | | | |
| QUANTITY | | | |
| DATE | | | |

Fixture Finish







Digital: Not all screens are calibrated the same, and therefore, colors will appear differently between screens. **Physical:** When texture is involved, there will be variations in color, character and tone within a product series and between product families.





ZETA

| PROJECT |
|-----------|
| TYPE |
| SPECIFIER |
| QUANTITY |
| DATE |
| |

LEGEND

| Tre T | | | | | anasial LED (unan request) DCD, DCDW tunable |
|-------------------------|--|----------|--|--------------|--|
| <u></u> | floor-mounted | ¥ | pivotable | ⊛ | special LED (upon request) RGB, RGBW, tunable, gold+, meat+, art+, fashion+ |
| 7 | wall and ceiling: recessed and surface mounted | ى | rotating | 0 | warm dim / natural dimming LED |
| $ \top $ | ceiling-mounted and wall-mounted | Œ | illuminate tilted | 0 | rechargeable battery powered |
| \rightarrow | wall-mounted | I | color of suspension cable | THESE | fixture with natural vivid LED (upon request) |
| Y | omni-directional light distribution | ↓ | length of suspension cable | CRI | color rendering index |
| À | direct light distribution | Δ | reflector degree selection | (K) | color temperature |
| X | direct/indirect light distribution | s s | super spot | ĹM | lumen (luminous flux) |
| Y | indirect light distribution | * | lens | ₩ | efficacy (lumens per watt) |
| | asymmetric light distribution | 8 | lens pack | UGR | Unified Glare Rating (UGR) range from 5-40 |
| $\overline{\mathbf{A}}$ | aura light distribution | 0 | shine ring | * | marine grade (AISI 316 stainless steel) |
| R | round wall or ceiling cut-out | 0 | integrated shine ring with diffuser | 3 | walk on |
| ZŢ | square wall or ceiling cut-out | | free individual colors 01-29 | ② | drive on |
| € | the supplied jig specifies the cutout dimensions | Č | individual colors: 00 (free of charge), 01-25 (extra charge) | DSC | Dark Sky Compliance |
| d •→ | minimum distance (meters) lamp - object | ♦ | luminaire part to be colored (F1) | Ġ | Americans with Disabilities Act (less than 4" off the wall located between 27"-84" from floor) |
| $\hat{\perp}$ | recessed depth | | luminaire part to be colored (F2) | | lamp protected against explosion |
| 1 | ceiling thickness in mm | • | luminaire part to be colored (F3) | | blown glass using traditional methods by master glass blower |
| 1 | ceiling thickness selection | | luminaire part to be colored (F4) | ♦ ® | 1 100 |
| | dimmable DP (phase), DV (0-10V), DD (dali), DS (step-dim) | • | luminaire part to be colored (F5) | | protection class I, protection insulation |
| | included or excluded LED driver/transformer/ control gear | • | color of 3-circuit adaptor | | protection class II, protection insulation |
| 8 | separately switchable | \odot | indirect diffuser | . (1) | ETL Certified to UL and CSA Standards |
| 9 | sensor | 0 | direct diffuser | . (H) .s | UL Certified to UL and CSA Standards |
| | remote control | 1 | ball-proof (upon request) | (1) | CSA Certified to UL and CSA Standards |
| 9 | available upon request | O | accessory | Z | Certified for North American Standards |

IP RATING

| IP20 | protected against ingress of solid bodies greater than 12.5mm (finger) |
|------|---|
| IP33 | protected against ingress of solid bodies greater than 2.5mm protected against sprays of water up to 60 degrees from the vertical (rain) |
| IP40 | protected against ingress of solid bodies greater than 1mm (wire) no protection against the ingress of moisture |
| IP43 | protected against ingress of solid bodies greater than 1mm (wire) protected against sprays of water up to 60 degrees from the vertical (rain) |
| IP44 | protected against ingress of solid bodies greater than 1mm (wire) protected against water splashed from all directions |
| IP54 | protected against limited ingress of dust (wet rooms/covered outdoor areas) protected against water splashed from all directions |
| IP65 | protected against ingress of dust protected against jets of water |
| IP66 | protected against ingress of dust protected against powerful jets of water or heavy seas |
| IP67 | protected against ingress of dust protected against immersion of water between 15cm - 1m for 30 minutes |
| IP68 | protected against ingress of dust protected against immersion of water under pressure for long periods |

IK RATING

| 100000 | 2819904000 PA-24598000 DEVENOUS PARTIES O |
|--------|---|
| IK02 | protected against 0.2 joules impact (equivalent to 0.25kg mass dropped from 80mm above the surface) |
| ІКОЗ | protected against 0.35 joules impact (equivalent to 0.25kg mass dropped from 140mm above the surface) |
| IK04 | protected against 0.5 joules impact (equivalent to 0.25kg mass dropped from 200mm above the surface) |
| IK05 | protected against 0.7 joules impact (equivalent to 0.25kg mass dropped from 280mm above the surface) |
| 1K06 | protected against 1 joules impact (equivalent to 0.25kg mass dropped from 400mm above the surface) |
| IK07 | protected against 2 joules impact (equivalent to 0.5kg mass dropped from 400mm above the surface) |
| IK08 | protected against 5 joules impact (equivalent to 1.7kg mass dropped from 300mm above the surface) |
| IK09) | protected against 10 joules impact (equivalent to 5.0kg mass dropped from 200mm above the surface) |

protected against 20 joules impact (equivalent to 5.0kg mass dropped from 400mm above the surface)

protected against 0.14 joules impact (equivalent to 0.25kg mass dropped from 56mm above the surface) $\,$